
BORESKOV INSTITUTE OF CATALYSIS

SIBERIAN BRANCH OF RUSSIAN ACADEMY OF SCIENCES

Novosibirsk



ANNUAL REVIEW 1994



BORESKOV INSTITUTE OF CATALYSIS SIBERIAN BRANCH OF RUSSIAN ACADEMY OF SCIENCES

Novosibirsk

Published by Boreskov Institute of Catalysis Pr. Akademika Lavrentieva, 5 Novosibirsk, 630090 Russia

> Telex: 133122 SOVET RU Phone: (007) 383 2 35 22 69 FAX: (007) 383 2 35 57 66 E-mail: root@catalysis.nsk.su


© Boreskov Institute of Catalysis, 1996

Dear Colleagues,

This book is the second issue of the new annual reviews of the Boreskov Institute of Catalysis in the main fields of its R&D activity covering year 1994.

The Boreskov Institute of Catalysis is well known to the experts in both academic and industrial catalysis not only in Russia and CIS, but also in many western and oriental countries. Since the sixties it remains the largest chemical institution in the Asian part of Russia having many deep and stable traditions and providing research in nearly all fields of catalysis. Its interests spread from the sophisticated purely academic research to the real applied problems, including commercial catalysts and catalytic technologies.

During the last years according to numerous changes in Russia due to its



stepwise approach to the market economy, there were also some sufficient changes in the behaviour and life of the Boreskov Institute of Catalysis. However, in spite of general instability in the country, the Institute appeared to be able to survive as a high quality specialized organization. Moreover, the intensity and quality of the research and engineering activity at the Institute became even higher. Hope, the readers will feel it themselves, when comparing the material of this and previous issues of the Annual Review.

The year 1994 was crucial for the life of the Institute in many aspects. The main result of that year can be summarized as follows: even in the unstable outside situation the Institute managed to make the applied research easier for the Russian and foreign industries. This helped financial self-maintenance of the Institute. Also, the Institute gained in research in catalysis fundamentals, thus continuing the old traditions originated from the beginning of the Institute due to a very powerful impulse of its creator and first director academician Georgii K. Boreskov.

Year 1994 was of principle importance for the Institute, since in this year it accepted the highest status for the Russian R&D organizations: according to special act of the Russian Government, the Boreskov Institute of Catalysis became since November 1994 a Federal Research Center of the Russian Federation. The main role in this and current success of the Institute belongs to its second director academician Kirill I. Zamaraev who guided the Institute since 1984 until the beginning of 1995.


This issue is published with a delay in respect to year 1994. This necessitates to comment also some serious steps in the life of the Institute in year 1995. According to the statute of the Russian Academy of Sciences, which is the parent of the Institute, there should be reelection of the directors of its R&D institutes each five years. According to the suggestion of academician Zamaraev supported by the Scientific Council of the Institute, as the new director of the Institute for the next five years since the beginning of 1995 it was elected Prof. Valentin N. Parmon, a corresponding member of the RAS. Academician Zamaraev remained to be the research leader and R&D Director of the Federal Research Center till his untimely decease. So, the new director of the Institute represents the third generation of its specialists. Due to this there were also some other serious changes in the staff of the Board of Directors as well as in the Scientific Council of the Institute, both became much younger. Indeed, this changes are very serious, since now the main research and administrative management in the Institute belongs to much younger generation of the staff. The new management recognizes well all the existing problems taking the maintenance of high activity and productivity of R&D of the Institute in both fundamental and applied areas as the goals of the highest priority.

Hope, that the next issue of the Annual Review of the Boreskov Institute of Catalysis will exhibit its remaining capacity in catalysis, catalyst and catalytic technologies.

February, 1996. Ma

Valentin N. Parmon

IN MEMORIAM Kirill Ilyich Zamaraev (1939-1996)



Professor Kirill Ilyich Zamaraev, IUPAC Past-President, R&D Director of the Boreskov Institute of Catalysis, died on June 26, 1996. Russia and the world have lost a wonderful person, a great scientist and an eminent statesman.

Kirill I. Zamaraev was born in Moscow, Russia, on May 20, 1939 in the family of a famous soviet chemical engineer. He began his professional education at the Moscow Mendeleev Institute of Fine Chemical Technology, then moved to the Moscow Physical-Technical Institute (MPhTI) in order to improve his knowledge of chemical physics. In both these universities his rank as a student was number one.

He received a BSc degree from the MPhTI in 1963 and was awarded a PhD in chemical physics in 1966 and a DSc in physical chemistry in 1972 by the N. Semenov Institute of Chemical Physics (ICP) in Moscow (title of his doctoral thesis was "ESR study of transition metal complexes structure and reactivity"). In 1966-1976 he made his research as a junior research fellow, a senior research fellow and then a head of a laboratory at ICP where he performed a wide set of important basic research in the fields of elementary kinetics of electron spin exchange and tunneling electron transfer on large distances, as well as of ESR and NMR application to the studies of metallocomplex catalysts. At the same time he worked as an assistant professor at MPhTI. Since the beginning of 70th K. Zamaraev was drawn by academician N. Semenov into the studies on photocatalytic conversion of solar energy. In 1974-1975 he has been the first soviet long-term visiting researcher to the Cornel and Stanford Universities as well as the University of Chicago under a Program of scientific exchange in chemistry between the USSR and the USA.

In 1976 Professor Zamaraev has been elected as the corresponding member of the Academy of Sciences of the USSR and invited by academician G. K. Boreskov to join the Institute of Catalysis, Novosibirsk, as a Deputy Director. Kirill Ilyich has come to Novosibirsk at early 1977 together with a large team of young chemical physicists, thus largely widening the studies of elementary catalytic reactions on molecular-atomic level through application of modern physical and kinetic instrumental methods of investigation.

In 1984 Prof. Zamaraev became the Director of the Boreskov Institute of Catalysis, and since that time he was the real leader of all research and development activity of this huge (more than 1000 people in staff) Institute.

Since 1986 till 1992 Prof. Zamaraev held a position of the General Director of the large R&D association known as "MNTK "Katalyzator" Group". Since 1985 he was the Chairman of the Scientific Council on Catalysis and its Industrial Applications of USSR (now of the Russian Federation), being the leader of the community of specialists in catalysis of the Russian Academy of Sciences. Since 1977 he was a Full Professor of the Novosibirsk State University having the chair in physical chemistry.

During the last changes in the former Soviet Union Professor Zamaraev was in charge of serious transformations of the Russian science on the way of its adaptation to the society with the market economy. He participated as a leading person at the formation of a large set of Federal Research Centers of Russia, which contain now, together with the Russian Academy of Sciences, the main scientific potential of Russia.

In 1994 the status of the Federal Research Center has been obtained also by the Boreskov Institute of Catalysis. In 1995, according to his own will, Kirill Zamaraev has left position of the Director of the Boreskov Institute of Catalysis, remaining the R&D Director of the Institute. The background of this decision was his sincere desire to spend more time on doing deep fundamental science.

Professor Zamaraev has been honored by the Russian Academy of Sciences and international community of chemists on several occasions. In 1987 he was elected a Full Member of the Academy of Sciences of the USSR (now Russia), in 1990 – a Member of the Academia Europea and a Foreign Fellow of the Indian National Science Academy, in 1995 – a Foreign Fellow of the Korean Academy of Science and Technology. In 1994 he was awarded by the Silver medal of the Royal Chemical Society of Great Britain as a centenary lecturer, in 1994 – by Karpinsky medal of the Chemical Society of Germany.

Since 60th Professor Zamaraev was a member of the International Union of Pure and Applied Chemistry. In 1987-1989 he was the President of the IUPAC Physical Chemistry Division, in 1990-1993 he organized the work of Editorial Advisory Board for Monographs on Chemistry for 21st Century, was a member of the IUPAC Executive Committe and Bureau. In 1994-1995 he held the position of the President of the IUPAC. In January 1996 he became the IUPAC Past-President.

Professor Zamaraev participated in the work of numerous scientific journals -Russian as well as international. He was the Editor-in-Chief of the *Reaction Kinetics and Catalysis Letters*, Regional Editor of the *Journal of Molecular Catalysis*, Member of the Editorial Boards of the journals *Catalysis Reviews*, *Catalysis Today*, *Catalysis Letters*, Topics in Catalysis, Chemistry – A European Journal, Mendeleev Communications, Chemistry for Sustainable Development and some other journals.

Professor Zamaraev is known for his mechanistic studies of catalysis at the molecular-atomic scale, and in particular for in situ characterization with the use of radiospectroscopy methods, i.e., electron spin resonance (ESR) and nuclear magnetic resonance (NMR). At the initial stage of his work Professor Zamaraev studied by ESR the structure of the transition metal complexes in solution and made a considerable contribution to the strategy of interpretation of complex EPR spectra of powder samples and reliable determination of EPR parameters.

He had discovered and kinetically characterized numerous electron tunneling reactions on large distances. He has performed pioneering experimental studies of reactions of electron tunneling between donor-acceptor pairs frozen in neutral matrices. He has demonstrated the possibility of electron tunneling on the distances of 15-30 Å and explored in detail the kinetics of this phenomenon in the time range from 10⁻⁶ to 10⁵ s. His fundamental studies of electron spin exchange in solution are also well known.

He was one of the pioneers who used the modern multinuclear solid state NMR for studies of the structure and the active sites on the catalyst's surfaces and intermediates of catalytic reactions in solutions and on solid surfaces.

He paid great attention to the study of chemistry in the second coordination sphere of metal complexes and the role of interfere interactions in the mechanisms of catalytic reactions. He was among the first to study of catalytic reactions in the gas phase by ion cyclotron resonance (ICR).

The works of Professor Zamaraev in photocatalysis and design of catalytic converters of solar energy utilization, as well as on the role of photocatalytic phenomena in the global chemistry of atmosphere, are the contribution to the XXI century science and technology. The approaches developed by Professor Zamaraev towards catalysis research helped to obtain unique results that were important for catalysis fundamentals and applications.

He published 3 monographs and over 300 works in Russian and foreign journals.

Kirill Ilyich was a man of great heartfelt generosity, honesty, decency and kindness. He was a perceptive connoisseur of music and poetry. He really enjoyed the rare moments of contact with nature and he even celebrated his 50-th anniversary with his friends climbing and hiking at the mountains.

This is not only Russian science which have missed one of their front figure but this is the tremendous loss to the international catalysis and chemistry community. He left us unfairly early. He will be missed by his many friends and colleagues.

> Prof. V. N. Parmon Director Boreskov Institute of Catalysis Novosibirsk

BRIEF REVIEW OF THE BORESKOV INSTITUTE OF CATALYSIS

The Boreskov Institute of Catalysis of the Siberian Branch of the Russian Academy of Sciences (BIC) is the largest in the world specialized institute working in the field of catalysis. The Institute was founded in 1958. Initiator of the Institute and its permanent director up to 1984 was academician Georgii K. Boreskov (1907-1984), an outstanding specialist in chemistry and catalysis with international recognition, and a significant manager of research. In 1992 his name was assigned to the Institute. Georgii K. Boreskov contributed remarkably to the generation of scientific traditions and style, research trends and activities of the Institute.

In the former Soviet Union, a successful implementation of large-scale projects in the field of catalysis was closely related with the activity of the Interministerial Scientific-Technological Complex (MNTK according to Russian abbreviation) "Katalizator" ("Catalyst"), founded around the Boreskov Institute of Catalysis by a special decree of the USSR Goverment at the end 1985. R&D Company MNTK "Katalizator" included 26 academic and industrial research and engineering organizations, as well as catalyst producing industrial plants of all the chemical and some metal processing ministries of the former Soviet Union (mostly Russian), pilot plants producing catalysts, etc. MNTK "Katalizator" institutions introduced 90% of advanced technologies to the home industrial catalysis. More than a half of these technologies, commercialized by industry, were designed at the Boreskov Institute of Catalysis, the head unit of MNTK.

In November 1994, the Institute received the status of the Federal Research Center (FRC) of Russia. FRC BIC was charged to perform the programs related to fundamental and applied studies, which are financed from the federal budget, including the design of catalysts and catalytic technologies of a new generation; data base formation in the field of catalysis; certification of catalysts and catalytic technologies and, at last, the training of highly-skilled researchers in the field of catalysis.

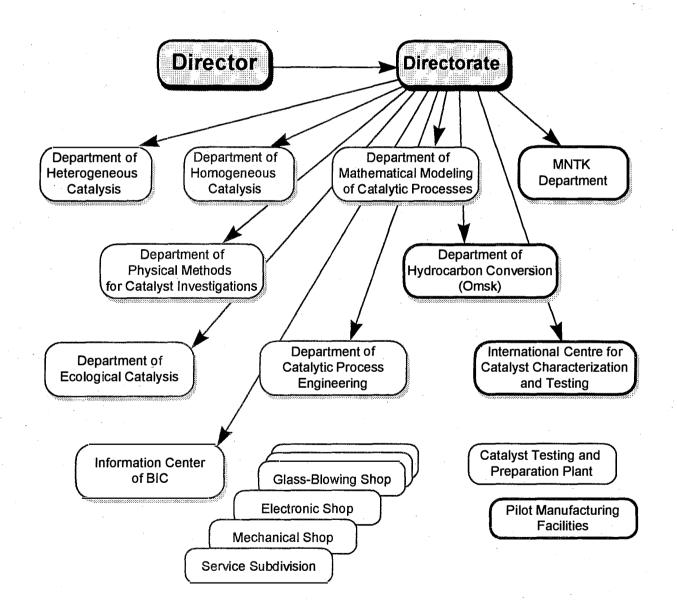
The list of personnel of the Institute inscribes 1056 people in Novosibirsk and 192 people in Omsk, among them ca. 400 researchers, including 1 full member and 2 corresponding members of the Russian Academy of Sciences, about 41 doctors of sciences (professors) and 201 candidates of sciences (PhD). The scientists of the Institute work in 33 research laboratories and 16 research groups in Novosibirsk and 4 laboratories and 7 research groups in Omsk. Service, Managing and Engineering Departments of the Institute for manufacturing adsorbents and catalysts is located. Since 1984 until 1995 Prof. K. I. Zamaraev was the Director of the Boreskov Institute of Catalysis, and Prof. Valerii K. Duplyakin guides the Omsk Branch of the Institute. The scientific Council of the Institute is its brain center. Beside the heads of Laboratories and Departments, leading researchers are the members of the Council as well.

The Institute carries out fundamental and applied studies practically in all fields of catalysis: structural and mechanistic characterization at the molecular level of various catalysts and catalytic reactions, chemistry of catalyst preparation, kinetic studies of catalytic processes, mathematical modeling and engineering of catalytic reactors and



BORESKOV INSTITUTE OF CATALYSIS

Structure



processes, development and commercialization of new industrial catalysts and processes. Sophisticated instrumentation for the *in situ* analytical control of the catalyst state and reaction mixture composition, including instrumentation for adsorption, kinetic, structural and spectral studies are available at the Institute. All this allows to obtain within short time intervals a unique combination of data about the structure of active centers, detailed reaction kinetics and mechanism, and to use these data for a purposeful design of new catalysts and catalytic technologies.

MAIN DIRECTIONS OF THE INSTITUTE RESEARCH ACTIVITY

Scientific-research activities of the Federal Research Center "Boreskov Institute of Catalysis" (FRC BIC) encompass a broad spectrum of problems, from the development of theoretical concepts on the nature of catalytic action of model catalytic systems to the design of technologies and catalysts for various industrially vital processes. This methodology, laid at the Institute foundation, allows it to preserve the world level of the fundamental studies in catalysis and to keep up with the leading foreign and home companies involved in the improvement and design of new catalysts and processes on their basis.

The wide range of objects studied at the Institute, starting from traditional heterogeneous and homogeneous catalysts, which form the basis for the large-scale chemical productions (sulphur production, ethylene epoxidation, hydrogenation and oxidation of hydrocarbons, etc.) to nontraditional catalytic systems for the fine organic synthesis and the synthesis of biologically active (pharmaceutical) materials, the great experience of the co-workers and traditional systematic approach in the definition and solving of problems enable to crack fast the above problems. As an example, these are the key results obtained in 1994 in various fields:

Problems in Fundamental Catalysis

The Important Studies Related to Quantum Chemistry are Performed:

- An important stage of the quantum-chemical study of active sites in Ti-containing catalysts for the olefin polymerization by the nonempirical SCF MO LCAO method is accomplished.
- A detailed quantum-chemical study of the whole cycle of catalytic water oxidation to molecular oxygen was first performed on the hydroxides of some transition metals.
- A preliminary semi-quantitative analysis of the plausible role of heterogeneous photocatalytic processes proceeding on solid and liquid aerosols under the solar radiation in the Earth atmosphere is completed. It appears that the photocatalytic processes proceeding even on the background amounts of earth aerosols can really contribute to the global atmospheric photochemistry; the role of photocatalytic processes in dust clouds is even higher. Experiments confirming this suggestion are of prime importance for further development of the concepts on the global chemical processes in the Earth atmosphere.

Atomic-Molecular Studies of Catalytic Reaction Mechanisms and Catalytic Properties of Heterogeneous Catalysts by Physico-Chemical Methods are in Progress:

- The catalytic action of silver in ethylene epoxidation has been studied. This reaction is a classical example of the typical selective reaction and, on the other hand, it serves as the basis for the commercial production of ethylene oxide. Using the XPS, isotopic-kinetic analysis and UPS in the visible range, the silver samples were studied in a series: massive monocrystal - real supported catalysts. The electrophylic state of oxygen, localized on the defect areas of silver surface, was found to take an active part in the ethylene oxide generation. The scheme of the electrophilic oxygen formation is suggested, the concept what are the epoxidation active sites, situated over the interface of defect and regular silver, is stated.
- ¹⁷O NMR spectroscopy was used to study ZSM-5 and ZSM-11 zeolites where aluminium is substituted amorphously for titanium (titania-silica TS-1 or TS-2). They are active for both the phenol oxidation with hydrogen peroxide to hydroquinone and propylene epoxidation. For the first time, titanium peroxocomplex of a Ti(OMe)₂(O₂)L₁L₂ (L₁L₂ H₂ or MeOH) plausible structure was observed and characterized. It is active in the oxidation of sulphides and cyclohexane.
- The mechanism of the C-H bond activation in C₁-C₅ paraffins on the oxide catalyst surface was followed regarding the nature and properties of the surface active sites. It has been found that the nature and the coordination state of cations and anions in the ion pair control the C-H bond activation. It increases with the increase of both the cation accepting ability and oxygen basicity.
- For the first time the formation of unusual liquid-like particles was observed during the interaction of iron subgroup metals with amorphous carbon under simultaneous heating in vacuum and electron radiation, when the heating temperature was 500 900°C, much lower than the melting point of pure metals or their eutectics. The formation (conditions) and behaviour (dynamics) of thus formed particles on the carbon support were registered by video during *in situ* experiments in the electron microscope.

Much Progress is Made towards the Improvement and Design of New Physico-Chemical Methods for Catalysts Study:

A concept of stoichiography-stoichiometry of the unsteady-state mass exchange proceeding under dynamic conditions, such as the dissolving of the object in concern, was developed. The stoichiography transforms the methods of separation to that enabling the direct definition of molecular-, ion- and phase composition of complex materials with the unknown molecular composition. Two stoichiography laws, providing this transformation, were formulated. The stoichiography allows to develop new techniques for the phase analysis of solid materials of various nature.

Scientific Principles of Catalysts and Supports Preparation:

- □ A new method for preparing Mo/A1₂0₃ supported catalysts was developed. Their catalytic behaviour in the hydrogenolysis of oxygen-containing organics and olefin metathesis is more superior to that of traditional catalytic systems prepared via impregnation.
- The reactivity of solids, such as crystal hydroxides, salts etc., increases during their treatment with the concentrated beam of accelerated electrons of high energy (1-3 MeV). This can help to open new ways in designing high purity oxide supports and catalysts via the low-waste and energy-saving technology.
- □ The data on the factors affecting the phase formation in the synthesis of wide-pore high-silica zeolites of alumina composition allow the direct synthesis of wide pore zeolites of BETA and MOR structure containing considerably smaller amounts of aluminium than the well known zeolites. These systems are particularly suitable as catalysts for selective petrochemical and organic syntheses.

Design and Improvement of Catalysts and Catalytic Processes:

- Carbon-accumulating high-loaded Ni and Ni-Cu catalysts for the low-temperature decomposition of methane were developed. They helped to design a new environment-friendly technology for processing methane (natural gas) and torch gases into inexpensive carbon materials.
- Efficient catalysts, allowing to solve the urgent environmental problem related to the disarmament, i.e. the detoxication of sewage waters and washings containing the toxicants of today's propellants (nonsymmetric dimethyl hydrazine), were designed.
- The Omsk Department of the Institute designs successfully new basic technologies aiming at the improvement of hydrocarbon feedstock processing. The catalysts meant for the isomerization and reforming of hydrocarbons, alkyl phenols and production of alkyl benzenes, have been designed and studied. For the first time in Russia, a more than 60% yield of petroleum was obtained by the composition optimization of catalysts used in vacuum gasoil and heavy feedstock cracking.
- O Much attention was focussed on the design of catalysts for organic synthesis and medicines production. The design of preparation technique of V-Ti catalysts, which fits the demands of commercial productions of the formic acid from formaldehyde and nicotinic acid from β -picoline, can serve as an example.
- Design of catalysts and processes for environment protection provided rather important results. Thus, a new "closed"-cycle technology purifying liquid sewages, namely cyanosulphur purification of coke gas and adsorption-catalytic reverseprocess for gas purification from aromatics, were developed. Cu- and Co-substituted ZSM-5 zeolite catalysts were optimized, which allowed to increase their activity in the selective catalytic reduction of nitrogen oxides at the high concentrations of sulphur dioxide, water, carbon dioxide and oxygen. The activity of these zeolite catalysts is more superior to that of the presently known ones.

Mathematical Modeling and Optimization of Catalytic Processes and Plants:

- ⇒ New experimental kinetic data on the ethylene polymerization were obtained for a wide series of supported Ti-Mn catalysts, which vary in their particle size, composition of electron-donor modifying additives, Ti state and composition. The mathematical polymerization model suggested includes the kinetic scheme of formation and deactivation of the active sites and considers monomer diffusion in the polymer particles.
- ⇒ Basically new theoretical and experimental ways were applied in studies of the complex processing of high-temperature-solid-biomass-gasification products. The method of thermodynamic energetic calculations of chemico-technological schemes of complex processing of the biomass gasification products was suggested. Algorithms and calculation programs were developed. A new concept on the experimental performance of the high-temperature gasification of solid biomass particles in a fluidized bed catalyst reactor has been proposed.
- ⇒ A series of works aimed at the development of the theoretical basis for processing the acidic hydrogen sulphide-containing gases of coke-chemical industry has been accomplished.

THE SOURCE OF RESEARCHERS

Education of research personnel plays a great role in the Institute activities. It is a part and parcel of teaching high school and university students, and their direct participation in the research activities of the Institute. This brings a possibility to attract talented young people and to train them for independent creative work. Many leading researchers of the Institute work as instructors at the Novosibirsk State University providing a high level of teaching and continuous improvement of education programs with respect to the progress of the world science attracting young highly skilled students to the Institute activities.

INTERNATIONAL COOPERATION

A high authority of the Boreskov Institute of Catalysis (BIC) allows to preserve and extend its relations with many scientific centers abroad. In 1994 according to the agreement between the Russian Academy of Sciences (RAS) and the Research Society of Germany (RSG), BIC has continued its joint investigations with the Munich University in the "Preparation and Study of Metal Catalysts Supported on Carbon Carriers" (Institute of Inorganic Chemistry) and "Vanadium Based Catalysts for NO_x Reduction" (Institute of Physical Chemistry).

According to the Agreement between RAS and the Royal Society of Great Britain, concerning the problem of "Heterogeneous Catalysis", the researchers of the Institute of Catalysis worked on probation at the Wales University, where they have studied the low-

temperature adsorption forms of oxygen on the surface of carbon supported silver by the electron spectroscopy. At the Laboratory of Synchrotronous Radiation in Darsbery, they have examined the structure of supported catalysts by EXAFS. Joint research on the design and implementation of a novel method - the surface acoustic resonance spectroscopy - was carried out with the Chemical Department of the Cambridge University. Basing on the data obtained, a joint project for the development of this method during 1994-95 was suggested and approved by the Royal Society of UK.

A fruitful collaboration with the Institute of Energy Conversion and Storage (TAE-CNR, Messina) in the program "Catalysis for Solving the Energy Problem" was continued in 1994 in the framework of the agreement between RAS and the National Council on the scientific research of Italy. The joint research on the novel energyaccumulating materials based on chemical heat accumulators and their implementation in heat pumps of adsorption and desorption type was performed. In progress is the work with TAE on the project "Design of Silica Based Monolith Catalysts to Solve Environmental Problems". Joint works on the fine organic synthesis (the University of Bologna) and regiospecificity of supported catalysts during copolymerization of ethylene and propylene (the University of Salerno) ware carried out at the Institute of Catalysis.

BIC also successfully cooperated with various foreign organizations in the framework of bilateral agreements. Together with the Milan University a "Theoretical Study of Zeolites by Quantum Chemistry Methods" was performed. Surface sites of oxide catalysts were studied with IR- and UV-spectroscopies together with the Turin University in the framework of project "Partial Oxidation of Light Hydrocarbons in Fuel Cells", which was supported by INTAS.

The subjects of collaboration with the Fritz-Haber Institute (Berlin, Germany) were considerably extended. In progress are joint works in the field "Study of the Nature of Autooscillations in the Oxidation of Platinum Oxide by Electron Spectroscopy". The research on the "Effect of Adsorption on the Kinetics of Hydrogen Peroxide Oxidation over Silver Poly- and Monocrystal Electrodes" was carried out. The cooperation with the Ruhr University (Bohum, Germany) developed two trends: "Design of Catalysts for the Oxidative Condensation (Dehydrocondensation) of Methane and Light Hydrocarbons" and "Quantum-Chemical Study of Interaction between Small Particles and Oxide Metal Surface". A two-year joint research program with the Institute of Crystallography and Mineralogy of the Frankfurt University "Investigation of Structure of the Reduced Copper Chromite by Neutronography and X-Ray Analysis" was accomplished. The interplay with the Chair of Theoretical Chemistry, Technical University (Munich, Germany) on the project "Spectroscopic Characteristics, Adsorption Properties and Structure of Catalytic Systems" is still in progress. In its framework the researchers have mastered the work with working

stations and new supercomputers, developed new quantum-chemical programs and began to calculate the electron structure of a MoS catalyst. A joint project with the German Airspace Institute (DLR, Cologne) "Catalytic Thermochemical Gasification of Solid Organic Feedstock (Biomass) in the Fluidized Bed Reactor, Heated with Concentrated Solar Energy" is prepared.

The cooperation with the research institutions of the Netherlands are determined primarily by the Agreement between BIC and the Leiden University in the "Study of the Mechanism of NO Reduction on Platinum Metals, including under the Autooscillation Regime". As for the Technological University in Delft, the work in "Catalysis by Heteropolyacids and Related Systems" was continued.

In 1994, the cooperation with the Dutch Technical University (Lingby, Denmark) in the field "Study of Alloys of the Active Component of Vanadium Catalysts by NMR", included into the project "Catalysis for the Environment Protection" and supported by INTAS, was in progress.

Together with the Institute of Computational Chemistry (University of Girona, Spain) a study of "Open-Shell SCF Theory for Highly Symmetric Systems" was performed.

Numerous fruitful contacts with researchers and representatives of various companies from the USA, France, Germany, Sweden, South Korea, Singapore, Egypt, etc., were performed. Many scientists from various countries participated in the seminars, conferences and negotiations held by BIC, thus providing an essential contribution to the international cooperation and the development of both fundamental and applied catalysis.

BIC SB RAS PARTICIPATION IN CONFERENCES AND EXHIBITIONS

In 1994, 70 research workers of the Institute of Catalysis took an active part in 27 international conferences, symposia and schools abroad. 12 researchers were the participants of the Russian-American Seminar "Catalysis for Environment Protection" in Wilmington, USA. 8 scientists participated in the 10th International Conference on Zeolites in Berlin, Germany, and 5 presented their reports at the 6th International Symposium "Scientific Basis for Heterogeneous Catalysts Preparation", Louven-la-Neuve, Belgium.

During this year, the Institute organized and performed several seminars and conferences, including "Reverse-Process Technologies", the seminar on Environment Protection in the framework of exhibition "Chemistry-94"; the all-Russia seminar "Actual Problems of Elemental and Molecular Chemical Analysis of Multicomponent Systems".

In April, 1994, the Institute and Association "Siberian Concord", sustained by the Administration of the Novosibirsk Region and "Environmental Planning Group, Inc." (USA), carried out the International Seminar on the Commercialization of Environment Protection Technologies. The Seminar was organized in the framework of Russian-American Agreement to choose environment-saving technologies for the 1st International Conference in Moscow (Russia), dedicated to the commercialization of such technologies.

CAMPUS AND RESIDENCE

The Boreskov Institute of Catalysis is located in Akademgorodok (Scientific Center) at 30 km from Novosibirsk, the largest city in Siberia. The residence of Akademgorodok is a picturesque place near the Ob Lake. It is surrounded by forest and is pleasant not for the work only but for recreation as well. Silence, beautiful landscape, pure air are the factors ensuring scientific activity and creativity.

RESEARCH ACTIVITY

.

QUANTUM-CHEMICAL STUDY OF FOUR-ELECTRON CATALYTIC OXIDATION OF WATER TO DIOXYGEN IN THE PRESENCE OF DINUCLEAR AND TETRANUCLEAR HYDROXIDE COMPLEXES OF COBALT(III) AND IRON(III): CATALYTIC CYCLE INTERMEDIATES AND THEIR RELATIVE ENERGIES

M.Yu. Filatov, G.L. Elizarova, O.V. Gerasimov, G.M. Zhidomirov, V.N. Parmon

J.Molec.Catal., 91 (1994) 71-82.

Quantum-chemical calculations have elucidated possible intermediates and their relative energies in the closed cycle of catalytic water oxidation to dioxygen by oxidants. Di- and tetranuclear one-electron hydroxocomplexes of Co^{III} and Fe^{III} serve as the simplest prototypes of artificial catalysts for the reaction under study. The predicted intermediates of consecutive one-electron oxidation on a reaction site accompanied by its deprotonation appear to be the analogs of the well-known transition metal complexes with dioxygen ligands. Only one metal ion undergoes the redox transformation that changes its valence from IV to II during the process. Meanwhile, the second metal ion only stablizes the intermediates obtained from the oxidized water molecule. Thus, this confirms the well-known hypothesis on the dinuclear nature of the "oxygen evolving reaction centre". Dioxygen molecule releases most probably after the third oxidation of reaction site. The calculated energies of intermediates participating in the catalytic cycle are in a reasonable agreement with experimental data available.

ANION-RADICAL AND PROTONATED FORMS OF MOLECULAR OZONE. *AB INITIO* CALCULATION ACCOUNTING FOR ELECTRON CORRELATION

I.I. Zakharov, O.I. Kolbasina*, T.N. Semenyuk*, N.F. Tyupalo* (Rubezhansk Dpt. of Chem.-Techn. Inst., Ukraine), G.M. Zhidomirov

Zh.Strukt.Khim., 34 (1993) 28-32.

The *ab initio* calculations of various electronic states (${}^{1}A_{1}$, ${}^{3}B_{2}$, ${}^{3}A_{2}$, ${}^{3}B_{1}$) performed used a 4-31G (d, p) basis set. Electron correlation was taken into account with MP4. Geometry of O₃⁻ and O₃H⁺ was obtained. The proton affinity of O₃ appeared to be less by 1 eV than that of H₂O.

AB INITIO CALCULATIONS OF ETHYLENE ADDITION TO METAL-HYDROGEN AND METAL-METHYL BONDS IN HYDRIDES AND ALKYL COMPLEXES OF TI, AI AND B

I.I. Zakharov, V.A Zakharov, G.M. Zhidomirov

Kinet.Katal., 35 (1994) 74-82.

Addition of ethylene to metal-hydrogen and metalmethyl bonds in H_2MR complexes (M = Ti, Al, B, R = H, CH₃) is investigated by ab initio SCF MO LCAO quantum-chemical method with a split-valence basis set of the Gaussian functions. The structure of a transition state for coordinated ethylene addition and energy profile for the general reaction of ethylene addition are calculated. The role of electronic and steric factors in this reaction is analyzed using boron complexes. It is shown that the electronic mechanism of ethylene insertion into the M-R bond is determined by the electron density transfer from the σ -bonded orbital of M-R bond to π *-antibonding orbital of ethylene. A concept is suggested that attributes the chemical reactivity of M-R bond to relationship between s-, p- and d-orbital interactions contributing to the bond formation. The activation energy increases as s character increases and decreases as d character increases.

CLUSTER QUANTUM-CHEMICAL STUDY OF CARBON MONOXIDE MOLECULE INTERACTION WITH SURFACE ACID CENTERS OF HIGHLY DISPERSED MAGNESIUM CHLORIDE

N.U. Zhanpeisov, E.A. Paukshtis, G.M. Zhidomirov, V.A. Zakharov

Catal. Lett., 29 (1994) 209-215.

A modified MINDO/3 method is used to suggest cluster models describing highly disperse magnesium chlorides, which contain all sets of acid sites, i.e. three-, four-, five-coordinated magnesium ions and surface hydroxyl groups. We have considered three types of CO adsorption complexes on magnesium chloride surface. The harmonic oscillator approach was used to calculte the C-O frequencies stretching of these adsorption complexes and the O-H stretching frequencies of hydroxyl groups on magnesium chlorides. The calculated data are in a good agreement with the appropriate experimental and theoretical results.

SCF-MS-X α CALCULATION FOR THE CORE LEVEL COORDINATION BEHAVIOUR OF LOW-COORDINATED OXYGEN IONS ON THE SURFACE OF MAGNESIUM OXIDE

E.P.Mikheeva, S.Ph.Ruzankin, G.M.Zhidomirov

React.Kinet.Catal.Lett., 51 (1993) 357-364.

The behavior of core 01s levels for low-coordinated (3, 4, 5) oxygen ions on the surface and in the bulk of magnesium oxide has been studied. $Mg_{13}O_{14}^{2-}$ and $Mg_{14}O_{13}^{2+}$ clusters have been calculated by the SCF-MX-X α method. The binding energies of 1s oxygen states are found to decrease with the lowering coordination. Such a dependence on coordination is attributed to the larger changes in the Madelung potential as compared to those of the pure electron contributions to the binding energy of electron in the oxygen ion. The coordination dependence of ion oxygen charges and relaxation energies is also discussed.

KINETIC PHASE TRANSITION IN SIMPLE REACTIONS ON SOLID SURFACE

V.P.Zhdanov, B.Kasemo* (Department of Applied Physics, Chalmers University of Technology, Göteborg, Sweden)

Surf.Sci.Rep., 20 (1994) 111-190.

This review is primarily focussed on the first-order kinetic phase transitions related to bistability and resulting in chemical waves. Such transitions predicted and often well described by common mean-field kinetic equations are experimentally observed in rapid surface reactions such as CO or hydrogen oxidation on transition metals under UHV conditions and at atmospheric pressure as well. Continuous kinetic phase transitions in heterogeneous reactions predicted by the Monte Carlo simulations for the systems with a high reaction rate, provided that the adsorbed species are immobile, are also discussed in detail.

HARTREE-FOCK STATES ENERGY SPECTRA FOR ICOSAHEDRAL OPEN-SHELL STRUCTURES WITH ELECTRONIC CONFIGURATIONS g^N (N=1-7)

B.N.Plakhutin

Chem. Phys. Lett., 227 (1994) 396-400.

We derived the Hartree-Fock energy of states, arising from the molecular open-shell electronic

configurations g^N (dim g = 4, N = 1-7) of icosahedral symmetry systems. These energies are represented in terms of the integral invariants (reduced electronic repulsion matrix elements), $H^k(g, g)$, which are close by their physical nature to the Slater-Condon parameters $F^k(l, l)$ for an atom with configuration l^N . Similar representations are derived for the electronic repulsion integrals, <mn | m'n'>, over the 4-fold degenerate g-orbitals of "standard assignment".

CLUSTER QUANTUM-CHEMICAL STUDY OF CARBON MONOXIDE MOLECULE INTERACTION WITH SURFACE ACID CENTERS OF HIGHLY DISPERSED MAGNESIUM CHLORIDE

N.U. Zhanpeisov, E.A. Paukshtis, G.M. Zhidomirov, V.A. Zakharov

Catal.Lett., 29 (1994) 209-216.

Within the MINDO/3 method cluster models giving a description of highly dispersed magnesium chloride containing all sets of acid sites, i.e. three-, four- and five-coordinated magnesium ions, and surface hydroxyl groups have been proposed. Three types of CO adsorption complexes on the magnesium chloride surface have been considered. The C-O stretching frequencies of these adsorption complexes and the O-H stretching frequencies of hydroxyl groups on magnesium chloride calculated by a harmonic oscillator approach are in a good agreement with available experimental and theoretical data.

CLUSTER QUANTUM-CHEMICAL STUDY OF THE INTERACTION OF DIMETHYL METHYL-PHOSPHONATE WITH MAGNESIUM OXIDE

N.U.Zhanpeisov, G.M.Zhidomirov, I.V.Yudanov, K.J.Klabunde (Kansas Univ., Manhattan, Kansas, USA)

J. Phys. Chem., 98 (1994) 10032-10035.

In the framework of a supermolecular approach using the MINDO/3 method various channels of dimethyl methylphosphonate (DMMP) adsorption on a magnesium oxide surface are considered.

One-center molecular adsorption is energetically more favourable than the two-center molecular adsorption. In the former case the DMMP adsorption occurs via a donor-acceptor interaction between a lone electron pair of oxygen in the -P=O group and a vacant orbital of magnesium cation. This corresponds to the transfer of electron density from the DMMP molecule to a five-coordinated magnesium site. The doisociative adsorption of DMMP takes place over the entire MgO surface and proceeds with a considerable gain in energy as compared to molecular adsorption. This process would be limited only by an ease of access for the fragments of dissociated DMMP molecules on a dehydroxylated magnesium oxide.

On the basis of calculation results a possible mechanism of destructive DMMP decomposition on MgO and some other problems are discussed.

ON THE ROLE OF SURFACE α -OXYGEN IN FORMATION OF CATION RADICALS AT BENZENE ADSORPTION ON ZSM-5 ZEOLITE

A.M. Volodin, V.A. Bolshov, G.I. Panov

J.Phys.Chem., 98 (1994) 7548-7550.

The role of an atomic oxygen form (α -form) produced during N₂O decomposition on Fecontaining ZSM-5 in conversion of adsorbed benzene molecules was studied by *in situ* ESR technique. We have shown that α -oxygen does not participate in the formation of electron acceptor sites (A_s) responsible for the ionization of aromatic compounds. The ionization process proceeds both in the presence and absence of α -form. In the latter case instead of benzene cation radicals, the ESR spectra show phenol radicals resulting from the benzene oxidation by α -oxygen.

RADICAL INTERMEDIATES IN PHOTOINDUCED FORMATION OF BENZENE CATION RADICALS OVER H-ZSM-5 ZEOLITES

V.A. Bolshov, A.M. Volodin, G.M. Zhidomirov, A.A. Shubin, A.F. Bedilo

J.Phys.Chem., 98 (1994) 7551-7554.

Radical particles are shown to appear under irradiation ($h\nu > 2.8 \text{ eV}$) of HZSM-5 zeolites with adsorbed benzene. The particles are the benzene cation radical precursors on the zeolite. Heating causes the irreversible destruction of particles and the emergence of benzene cation radical spectrum. The obtained radicals have no detectable hyperfine splittings on protons, their spectrum remaining almost the same when using deuterobenzene. A possible structure of the particles is discussed.

PHOTOSTIMULATED FORMATION OF RADICALS ON OXIDE SURFACES

A.M. Volodin, V.A. Bolshov, T.A. Konovalova

Molec.Eng., 4 (1994) 201-226.

The article presents the results of *in situ* ESR investigations of the mechanism of photostimulated processes producing radical and ion-radical particle on the surfaces of oxide dielectrics (magnesium, calcium and aluminium oxides, zeolites). Three types of reactions are discussed: (i) formation of oxygen anion-radicals on MgO and CaO surfaces; (ii) formation of benzene cation radicals on ZSM-5 zeolites; (iii) formation of radical particles from aromatic nitro compounds adsorbed on alumina.

Spectral dependences registered and surface active center properties revealed show that coordinatively unsaturated surface sites absorb light in the first system. As for the other processes in question, electron donor-acceptor (EDA) complexes between adsorbed molecules and surface active sites are supposed to be key intermediates.

Three EDA complexes are shown to incorporate the donor solvent molecules as well. In this case the energy characteristics of photoprocesses are substantially determined by the ionization potential of the solvent molecules.

For all reactions, the mechanism of photo and thermostimulated processes are compared and the possibility of their similiraty is discussed.

PERSPECTIVES IN CATALYSIS: VIA STUDIES ON MOLECULAR LEVEL TO NEW INDUSTRIAL CATALYSTS AND PROCESSES

K.I. Zamaraev[†]

Usp.Khim, 62 (1993) 1051-1063.

Bibliography - 82 ref.

Within the last three decades we have witnessed a progressive shift of catalysis science from phenomenological approaches to structural and mechanistic studies on the molecular level. Molecular design is already playing an important role in the development of new industrial catalysts and catalytic processes. New ideas emerging from basic research in catalysis are promising technological breakthroughs that may change the profile of chemical industry and introduce catalytic processes into many other industries, where nowadays they are not widely used. This will make these industries much more safe and ecologically pure, and improve worldwide the quality of life.

CONTENTS

I.	Introduction	1051
II.	Homogeneous Catalysis by Metal	
	Complexes	1052
III.	Catalysis by Supported Metal	
	Complexes using Anchored Metal	
	Complexes	1053
IV.	Catalytic Polymerization of Olefins	1054
V.	Catalysis by Metals	1054
VI.	Catalysis by Oxides	1056
VII.	Unsteady-State Catalytic Processes	1058
VIII.	Catalysis by Zeolites	1058
IX.	Acidic-Base Catalysis via Concerted	
	Mechanisms	1060
X.	Conclusion	1061

THE ACTIVE SITE STRUCTURE IN SUPPORTED PALLADIUM CATALYSTS FOR THE DEEP OXIDATION: EXAFS DATA

D.I. Kochubey, T.G. Starostina, P.G. Tsyrulnikov (Department of Institute of Catalysis, Omsk, Russia), K.I. Zamaraev[†]

> Kinet.Katal., 34 (1993) 716-720.

The active site structure of supported Pd catalysts for deep oxidation, containing 0.3-0.4 mass.% of Pd, was studied by EXAFS. We studied the catalysts both during the initial state and when the steady-state activity was already attained in the butane oxidation. The catalytic activity of Pd/La- Al_2O_3 catalysts appeared to correlate with the Pd-Pd distances in the oxide structure of an active site.

TETRAHYDROFURANE POLYMERIZATION CATALYZED BY HETEROPOLYACID $H_3PW_{12}O_{40}$ IN THE PRESENCE OF ALCOHOLS

G.M.Maksimov, A.V.Golovin

Vysokomol. Soed., 36 (1994) 499-502.

¹H NMR was used for studying the products of tetrahydrofurane (THF) polymerzation catalyzed by $H_3PW_{12}O_{40}$ heteropolyacid at 60°C in the presence of mono- and polyalcohols. In the presence of polyalcohols, we have obtained THF copolymers containing polyalcohol fragments both inside the

molecule and at its ends. In the presence of monoalcohols, ethers of THF homopolymer are formed. As for the propargyl alcohol, a polymer with a triple bond at the molecule end are formed. We tried to syntheze THF copolymers containing some other organic compounds. We think that such copolymers will be obtained if all monomers can interact with a heteropolyacid and then dissolve in the catalyst phase.

ON THE NATURE OF PARAMAGNETISM ARISING IN SiO₂-Al₂O₃-N₂-C SYSTEM AT HIGH TEMPERATURES

S.V. Vosel, A.A. Altynnikov, W.G. Thomas* (Davy Faraday Res. Lab., The Royal Inst. of GB, UK), D.V. Kalinkin, V.F. Anufrienko

> Zh.Neorg.Khim., 39 (1994) 1830-1834.

We have identified two types of EPR symmetric singlet spectra of various width for the alumosilicate system. The spectra of 14-15 G width can be attributed to the metastable phase of carbon and that of 2-6 G to the alumosilicate alloy paramagnetism. EPR signals are presumably caused by the active behavior of nitrogen in the processes. The proper paramagnetism detected in natural alumosilicates may indicate that they form under reduction conditions in the interior of the earth.

COMPLEXES OF Cr(III) AND HETEROPOLY ANIONS $|PW_{11}O_{39}|^{7-}$ OR $|P_2W_{20}O_{70}|^{10-}$: SYNTHESIS AND STATE IN CONCENTRATED SOLUTIONS

L.R. Kravchenko, M.A. Fedotov, R.I. Maksimovskaya, L.I. Kuznetsova

Zh. Neorg.Khim, 39 (1994) 629-634.

We have followed the complex formation of

heteropolyanions (HPA) $PW_{11}O^{7-}$ and $P_2W_{20}O_{70}^{10-}$ with an aquanion Cr^{3+} in aqueous solutions by magnetic methods (NMR ³¹P, ¹⁷O, ¹⁸³W, ¹H, ¹⁴N, ²³Na, ³⁹K, ESR, magnetic susceptibility). NMR ³¹P, ¹⁷O, ¹⁸³W was used for characterizing $PW_{11}O_{39}CrL$ and $CrP_2W_{20}O_{70}L_x$ HPA obtained in concentrated solutions. We have isolated tetrabutylammonia (TBA) salts of these HPA. In the acetonitrile solution, HPA $CrP_2W_{20}O_{70}$ appeared to contain Na⁺ and K⁺. CATALYTICPROPERTIESANDTHEPHASECOMPOSITIONOFPRODUCTSOFTHEPHOSPHORUS-MOLYBDENUMHETERO-POLYACIDTHERMALDECOMPOSITION.I. PHOSPHORUS - MOLYBDENUMHETERO-POLYACID THERMALDECOMPOSITION

V.M. Bondareva, T.V. Andrushkevich, R.I. Maksimovskaya, L.M. Plyasova, A.V. Ziborov, G.S. Litvak, L.G. Detusheva

> Kinet.Katal., 35 (1994) 129-134.

Using in situ XPD, NMR ³¹P of solid samples and solutions as well as the thermal analysis have enabled us to study the thermal decomposition of H₃PMo₁₂O₄₀ ·13H₂O. We have suggested a scheme of the heteropolyacid conversion and identified the intermediates, aqueous free $H_3PMo_{12}O_{40}$ and anhydride $H_x PMo_{12}O_{38.5+x}$ (x ≈ 0.1), oxide form $(PMo_{12}O_{385})_n$ and the end products, trioxide of molybdenum promoted by phosphorus and molybdenyl pirophosphate (MoO₂)₂P₂O₇.

REVERSE NITRO-NITROSO CONVERSIONS IN RUTHENIUM(II) COMPLEXES: NMR ¹⁵N, ¹⁷O AND ⁹⁹Ru STUDIES

V.A.Emelyanov, M.A.Fedotov, A.V.Belyaev

Zh.Neorg.Khim., 38 (1994) 1842-1848.

NMR ⁹⁹Ru, ¹⁵N and ¹⁷O was used for studying the conversion of $[RuNO(NO_2)_4OH]^{2-}$ and $[Ru(NO_2)_6]^{4-}$ in aqueous alkaline solutions of NaNO₂. We have found the dominating complex forms under these conditions and suggested a mechanism of the reverse formation of $[Ru(NO_2)_6]^{4-}$.

NMR OF VARIOUS NUCLEI FOR STUDYING THE HYDROLYTIC POLYCONDENSATION OF AQUA IONS IN MIXED SOLUTIONS OF AI(III) AND Cr(III) NITRATES

M.A.Fedotov, E.A.Taraban, R.A.Buyanov

Zh.Neorg.Khim., 38 (1994) 1849-1854.

Hydrolytic polycondensation of Cr(III), Al(III) was investigated in mixed solutions of nitrates by NMR ¹⁴N, ²⁷Al, ²D, ¹H and the static magnetic susceptibility method. Unlike binar systems Al(III)-Fe(III), Al(III)-Co(II) and Al(III)-Ni(II), the

hydrolytic polycondensation of Al(III) and Cr(III) proceeds concurrently, irrespectively of the component correlation. Cr(III) ions prevent the formation of the hydroxy complex $[Al_{1,3}(OH)_{3,2}(H_2O)_8]^{7+}$.

THE COMPOSITION OF 12-MOLYBDO-PHOSPHOROUS HETEROPOLYACID THERMOLYSIS PRODUCTS DETERMINED BY WATER LEACHING AND NMR ³¹P

R.I. Maksimovskaya, V.M. Bondareva

Zh.Neorg.Khim., 39 (1994) 1298-1306.

NMR ³¹P method was used to determine Mo/P = 1/1 and 12/1 ratios in the two water-soluble phases, formed during $H_3PMo_{12}O_{40}$ heating at 400-470°C. They were identified as $(MoO_2)_2P_2O_7$ and $[PMo_{12}O_{39}^-]$ $[PMo_{12}O_{38}^+]$ respectively. Spectrum of the 12/1 phase exhibited a signal of δ =-24.3 ppm, which was attributed to the "heteropolycation" $PMo_{12}O_{38}^+$. After heating at 500-700°C, the phase 1/1 alone and a lowly soluble MoO₃ preserve.

ELECTRODIALYSIS FOR THE SYNTHESIS OF HETEROPOLYACIDS

G.M. Maksimov, R.I. Maksimovskaya, I.V. Kozhevnikov

Zh. Neorg. Khim., 39 (1994) 623-628.

We have estimated the electrodialysis potentials for the synthesis of heteropolyacid (HPA) solutions various composition and of structure: $H_{3+n}PM_{12-n}(V, Nb)_nO_{40}, H_6P_2M_{18}O_{62}, H_xPM_{011}XO_{39},$ $H_xSiW_{11}XO_{39}$ (X=Pd²⁺, Rh³⁺, Fe³⁺, Cu²⁺, Cr³⁺, Co^{3+} , Ni^{2+}), $H_x XM_6 O_{24}$ (X = Te⁶⁺, Co^{3+} , Cr^{3+} , Ga³⁺), $H_6XM_9O_{32}$ (X⁴⁺=Ni, Mn), $H_8XW_{10}O_{36}$ $(X^{4+}=Ce, U, Sn), H_{15}P_5W_{30}O_{110} (M^+ = W, Mo)$ and in the systems of X-W⁶⁺ (X = Te⁴⁺, S⁴⁺, Se⁴⁺, Sb³⁺, As³⁺, Bi³⁺, P⁺). The synthesis products were analysed by NMR ³¹P, ¹⁸³W, ¹⁷O and IR spectroscopy. The yields of α -H₆P₂M₁₈O₆₂, $H_{3}P\dot{M}o_{6}O_{40}, H_{8}CoMo_{6}O_{24}, H_{3+n}PM_{12-n}(V,Nb)_{n}O_{40}$ (n=1, 2) and of $H_6As_2W_{21}O_{69}-H_7AsH_2W_{18}O_{60}$ mixture were close to the quantitative one. In other cases, HPA either partially or completely decomposes. We conclude that the electrodialysis method is very attractive for the synthesis of HPA. as stable concentrated aqueous solutions.

NMR ISOTROPIC SHIFT OF NITROGEN AND CARBON NUCLEI IN PARAMAGNETIC COMPLEXES OF NICKEL AND COBALT

A.V. Kessenikh (Res. Inst. Chem.&Esp. Pure Chem. Subst., Moscow, Russia), A. Atayev, B.N.Plakhutin, M.A.Fedotov

Khem. Fiz., 12 (1993) 1687-1696.

Using NMR ¹⁴N and ¹³C we have experimentally studied isotropic paramagnetic shifts (IPS) of NMR trialkylpyrasole in dihalogenide complexes of Ni and Co (d⁸-d⁷ configuration). In the present paper we compare our results to the calculated values of Fermicontact term into the shift, which were obtained via the Hartree-Fock method unrestricted towards spin in the INDO approximation. The methods of signals assignment in the NMR ¹³C spectra of ring pyrasole carbons base on the correlation of data for the complexes studied with the experimental results obtained for the labile paramagnetic adducts of the same ligand. The IPS value of the coordinated metal 2N consists adequately with the simplified calculation.

MONOCYCLIC COMPLEXES FORMED BY PLATINUM(II) OR PALLADIUM(II) WITH AMINOACIDS OF THE GLYCINE SERIES

L.F. Krylova, L.D. Dikanskaya, M.A. Fedotov

Koord.Khim., 20 (1994) 57-59.

In order to synthesize monocyclic amino acid complexes K[MLCl₂], we have used reaction $K_2PtCl_4 + LH$ (1:1) for M = Pt, L = Am, Ser and of PdCl₂+LH+KHCO₃ (1:1:1) for M = Pd, L = Gly, Am, Ser, Sar, which proceed in the aqueous solution. Here Gly, Am, Ser and Sar are anions of glycine, aminobutyric acid, serine and sarcosine respectively. All complexes were characterized by the elemental analysis. We discuss the reaction mechanism. NMR spectra on ¹⁹⁵Pt, ¹⁴N, ¹⁷O and ³⁵Cl nuclei of aqueous solutions of complexes were recorded. In the aqueous solution, H₂O molecule appears to substitute Cl⁻ in coordinates N-M-Cl.

MONOHISTIDINE COMPLEXES OF PLATINUM(II) AND PALLADIUM(II)

L.F. Krylova, L.D. Dikanskaya, M.A. Fedotov

Koord.Khim., 20 (1994) 780-785.

The interaction between K_2MCl_4 (M = Pt, Pd) and histidine (HisH) (1:1) in an aqueous solution has been studied. [M(His)Cl(H₂O)] (I, II), [Pt(HisH)Cl₂] (III), [Pt(HisH₂)Cl₃], HisH₃[MCl₄] were obtained. NMR ¹H, ¹⁴N, ¹⁹⁵Pt and IR spectra of these complexes were recorded. Complexes I and II appeared to have the same composition, with the tautomer forms of His⁻. Mixture II was divided into components. We have found the coordination of HisH in III to be similar to that in the known palladium analog. In complex [Pt(HisH₂)Cl₃], cation HisH₂⁺ is as monodentate ligand coordinated through the tertiary nitrogen atom of the heterocycle.

STILBENE EPOXIDATION WITH t-BUTYL HYDROPEROXIDE AND HYDROGEN PEROXIDE CATALYZED BY TRANSITION METAL SUBSTITUTED HETEROPOLY TUNGSTATES

O.A. Kholdeeva, G.M. Maksimov, M.A. Fedotov, V.A. Grigoriev

React.Kinet.Catal.Lett., 53 (1994) 331-338.

Tetra-n-butylammonium salts of transition metal substituted heteropolytungstates, $PW_{11}MO_{39}^{n-}$, catalyze the epoxidation of stilbenes by t-butyl hydroperoxide (M = Co^{II}, Mn^{II}, Cu^{II}, Ti^{IV}, Ru^{IV}, V^V, Nb^V) and hydrogen peroxide (M = Zr^{IV}) in acetonitrile. Epoxidation of cisstilbene is nonstereospecific.

CHEMISTRY IN THE SECOND COORDINATION SPHERE OF METAL COMPLEXES

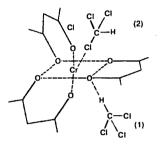
K.I. Zamaraev[†]

New J. Chem., 18 (1994) 3-18.

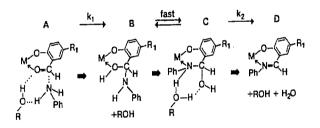
Chemistry in the second coordination sphere of electrically neutral metal complexes ML_n in organic solvents is discussed with particular emphasis on:

composition and stability of the outer-sphere complexes (coordination numbers, stability constants, enthalpies and entropies of formation);
 life times of the outer-sphere complexes; (3) structure of the outer-sphere complexes; (4) nature of the outer-sphere coordination bonds; (5) effect of the outer-sphere coordination on the structure and physico-chemical properties of ML; (6) reactions in the outer coordination sphere.

Typical examples of an outer-sphere complex (OSC) and reaction in the second coordination sphere of a metal complex are given in the figures below.



The structure of the OSCs of $CHCl_3$ with $Cr(acac)_3$. H-complex - (1); X-complex - (2).



The mechanism of the Schiff base formation in the coordination sphere of metal atoms. The reaction proceeds via the outer-sphere coordination of the NH₂Ph reagent and is catalyzed by ROH as another outer-sphere ligand. M = Cu(II), Zn(II), or Ni(II); $R = CH_3$, $R_1 = H$, Cl, Br or NO₂. The second chelate ligand and axial ligand(s) B are not shown.

PECULIARITIES OF ESR SPECTRA OF V-TI OXIDE SYSTEMS

A.A. Altynnikov, G.A. Zenkovets, V.F. Anufrienko

React.Kinet.Catal.Lett., 52 (1994) 59-63.

ESR analysis of 1-20 wt.% V_2O_5 samples heated at 700-950°C has revealed the formation of V⁴⁺ ion clusters upon V⁴⁺ ion stabilization in Ti⁴⁺ substitution points of rutile.

ESR STUDY OF ORDERED Ti(III) CLUSTERS IN FROZEN SOLUTIONS

A.A. Altynnikov, O.V. Kalinkina, V.F. Anufrienko

React. Kinet. Catal. Lett., 52 (1994) 261-267.

The ESR spectrum of exchange-coupled Ti³⁺ ions of $g_{\perp} < g_{\parallel} \cong g_{e}$ has been observed in dissociation products of metallic titanium in HCl, evidencing the formation of chloride clusters of mutually ordered Ti³⁺ ions in d_z2-ground state in distorted tetrahedral coordination. The cooperative Jahn-Teller effect (CJTE) defines orbital ordering of the d¹ of Ti³⁺ ions in the cluster.

IN SITU STUDIES OF HETEROGENEOUS CATALYSIS: DIFFRACTOMETRIC AND SPECTROSCOPIC APPROACHES

J.M. Thomas (Davy Faraday Res. Lab., The Royal Inst. of GB, UK), K.I. Zamaraev[†]

Topics in Catalysis 1(1994) 1-8.

Lessons are drawn from the work of molecular biologists who have succeded in elecucidating the mechanisms of many enzymes from X-ray crystallographic analyses of data recorded on the catalyst-reactant system prior to and after catalytic reaction. The use of *in situ* infrared spectroscopy to clarify the processes of adsorption and catalytic reactions on uniform heterogeneous catalysts is exemplified through a series of studies of the dehydration of the four isomers of butanol over H-ZSM-5.

POSSIBLE IMPACT OF HETEROGENEOUS PHOTOCATALYSIS ON THE GLOBAL CHEMISTRY OF THE EARTH'S ATMOSPHERE

K.I. Zamaraev[†], M.I. Khramov, V.N. Parmon

Catal.Rev.-Sci.Eng., 36 (1994) 617-644.

- I. Introduction 618
- II. Atmosphere as a Global Photocatalytic Reactor 619 A. Variations of Pressure,
 - Temperature, and Solar Flux with 619 Altitude

	B. Gaseous Components of the	
	Atmosphere	621
	C. Atmospheric Aerosols	623
III.	Possible Role of Heterogeneous	
	Photocatalytic Processes in the	
	Chemistry of the Atmosphere	627
	A. Evaluation of the Intensity of	
	Solar Radiation Adsorbed in the	
	Atmosphere by Solid	629
	Photocatalysts	
	B. Estimation of the Quantum Yields	632
	C. Experimental Data on	
	Photocatalytic Reactions of the	
	Atmospheriic Components	634
IV.	Conclusions	640
	References	641

A possible impact of heterogeneous photocatalytic processes on the Global Chemistry of the Earth Atmosphere is discussed. These processes can occur in the atmosphere near the surface of Earth on dust particles under the action of ultraviolet, visible and even near infrared solar light. Quantitative estimates suggest that these so far neglected indirect photochemical reactions are perhaps not less important for the chemistry of the atmosphere than the wellknown direct photochemical reactions that proceed in the upper layers of the atmosphere under the action of far ultraviolet light.

MECHANISTIC STUDY OF sec-BUTYL ALCOHOL DEHYDRATION ON ZEOLITE H-ZSM-5 AND AMORPHOUS ALUMINOSILICATE

M.A. Makarova, C. Williams^{*}, K.I. Zamaraev[†], J.M. Thomas^{*} (Davy Faraday Res. Lab., The Royal Inst. of GB, London, UK)

J.Chem.Soc.Faraday Trans., 90 (1994) 2147-2153.

The dehydration of *sec*-butyl alcohol has been studied by *in situ* FTIR and gas-chromatographic (GS) kinetic methods in the range 60-140°C on zeolite H-ZSM-5 and amorphous aluminosilicate (AAS) samples with a well characterized number and strength of Bronsted acid sites. Under flow conditions (GC kinetic studies), the reaction yields butenes [but-1-ene, (Z)- and (E)-but-2-ene] and water, with an activation energy 40±1 kcal mol⁻¹ determined from steady-state data. Under non-steady-state conditions, the so-called "stop effect" is observed: namely, an increase in the rate of butene evolution (as compared with that at steady state) when the flow of alcohol into the reactor is

halted. The course of dehydration on HZSM-5 in a static IR cell was followed by the appearance and growth of a peak for adsorbed water (water deformation peak at 1640 cm⁻¹). The rate constant determined from the kinetics of water formation in the FTIR experiments $(1.1 \times 10^{-3} \text{ s}^{-1} \text{ at } 70^{\circ}\text{C})$ is found to be 400 times as high as the rate constant calculated from GC steady-state kinetic data. All these anomalous phenomena observed under flow conditions (the flow rate of reaction, the high activation energy and the "stop effect") can be explained by the slowing down of dehydration under these conditions as a result of the reverse reaction, i.e. the hydration of the product butene with product water. When the zeolite pores are free from physically adsorbed reactants (in the FTIR experiments during the "stop effect"), the extent of the reverse reaction decreases and the rate of butene formation increases. On AAS, which has acid sites of similar strength, but which has a much more open surface (average pore diameter ca. 50 Å compared with 5.5 Å for ZSM-5) similar effects are observed, but they are much less pronounced. This probably arises from the lower reactant concentration in the AAS at steady-state and hence, a lower concentration of water in the vicinity of the active sites.

DEHYDRATION OF *n*-BUTANOL ON ZEOLITE H-ZSM-5 AND AMORPHOUS ALUMINOSILICATE: DETAILED MECHANISTIC STUDY AND THE EFFECT OF PORE CONFINEMENT

M.A. Makarova, E.A. Paukshtis, J.M. Thomas*, C.Williams* (Davy Faraday Research Lab., The Royal Inst. of GB, London, UK), K.I. Zamaraev[†]

J.Catal., 149 (1994) 36-51.

This study of the catalytic dehydration of *n*-butanol on zeolite H-ZSM-5 and amorphous aluminosilicate confirms the reaction scheme proposed earlier by the authors for isobutal dehydration. The rate constant for *n*-butanol dehydration on H-ZSM-5 (determined from in situ FTIR kinetic studies by monitoring the growth of the water deformation peak at 1640 cm⁻¹) is shown to be the true dehydration rate constant $(1.7 \times 10^{-4} \text{s}^{-1})$ at 100°C). On the other hand, the rate constants determined from GC steady-state kinetic studies (temperature interval 105-185°C) are effective ones, giving activation energies 22 ± 2 kcal/mol and 33 ± 2 kcal/mol for complete dehydration and dehydration to butene only, respectively. By studying the dehydration reaction under different conditions (flow and static reactors, steady-state and nonsteady-state regimes) and on samples with rather similar acid strengths but different porous systems (H-ZSM-5 microporous channels with diameter ~ 5.5 Å, and amorphous aluminosilicate pores of average diameter ~ 50 Å), it was shown that depending on the concentration of butanol in the immediate vicinity of the active alkoxide intermediate \exists -OC₄H₉, different reaction paths are utilized. High concentrations of alcohol favour ether formation, whereas low ones favour butene. This also explains the so-called "stop effect" observed in GC experiments, where an increase in the rate of butene formation occurs when the flow of alcohol is stopped and replaced with a flow of pure helium. Here, decreasing the concentration of alcohol in the micropores results in more of the alkoxide intermediate transforming to butene rather than to ether (which was the case at steady state).

DEUTERIUM SOLID-STATE NMR STUDY OF THE MOLECULAR MOBILITY AND DEHYDRATION OF *tert*-BUTYL ALCOHOL ON ZEOLITE H-ZSM-5

A.G. Stepanov, A.G. Maryasov, V.N. Romannikov, K.I. Zamaraev[†]

Magnetic Reson. Chem., 32 (1994) 16-23.

The molecular mobility and dehydration reaction of tert-butyl alcohol, selectively deuteriated in the methyl groups (t-BuOH)[2-²H₉], dTBA), absorbed on H-ZSM-5 zeolite was studied using ²H NMR spectroscopy. At 173-298 K two modes of fast anisotropic motion were observed for the adsorbed alcohol: rotation of CD₃ groups around the C-C bonds and rotation of the entire (CD₃)₃C fragment around the C-O bond. The influence of the walls of the H-ZSM-5 channels on the geometry of adsorbed dTBA is small, the increase in the CD₃-C-O angle not exceeding 2.7±1.2° compared with the same angle in solid dTBA. This is explained by location of the alcohol molecules at channel interactions of the zeolite, whose dimensions exceed those of the dTBA molecule. The lifetime of the dTBA molecule at these adsorption sites exceeds 1×10^{-5} s. The observed reaction products are deuteriated water with an unusual ²H NMR lineshape and two types of butene oligomers: less mobile species with the lineshape typical of solidstate ²H NMR and more mobile species with a liquid-like lineshape. The number of more mobile species increases with increase in temperature. In addition, ²H NMR indicates the presence of tertbutyl groups in the reaction products. For oligomers with a liquid-like shape, the diffusion

coefficient D is $3 \times 10^{-13} \text{m}^2 \text{s}^{-1}$ at 373 K, whereas for oligomers with a solid-like lineshape D<5.10⁻¹⁴m²s⁻¹ at 173-373 K. The diffusion coefficient for the *t*-BuOH molecule was estimated as D<< 2 $\cdot 10^{-14} \text{m}^2 \text{s}^{-1}$ within the temperature range 173-296 K.

CARBENIUM ION PROPERTIES OF OCTENE-1 ADSORBED ON ZEOLITE H-ZSM-5

A.G. Stepanov, M.V. Luzgin, V.N. Romannikov, K.I. Zamaraev[†]

Catal.Lett., 24 (1994) 271-284.

It is shown that octene-1 adsorbed on zeolite H-ZSM-5 at ambient temperature exhibits carbenium ion properties. Namely: (1) According to ²H NMR, the proton of the acidic =Al-OH-Si= group of the zeolite is transferred into the CH₂= group of the octene-1 molecule. (2) According to ¹³C NMR the ¹³C label inserted into the terminal CH₂= group of the octene-1 molecule is scrambled over its hydrocarbon skeleton. Thermodynamic and kinetic parameters for carbon scrambling are measured within the temperature range 290-343 K. The zeolite framework is shown to favour the formation of the linear rather than branched carbenium ion.

REVERSE OSMOSIS FOR SEPARATION OF REACTION SOLUTIONS IN HOMOGENEOUS CATALYSIS

O.M. Ilinich, G.L. Semin, Yu.S. Vetchinova, K.I. Zamaraev[†]

J.Membrane Sci., 86 (1994) 37-45.

The potential of reverse osmosis (RO) in separation of soluble homogeneous catalysts from reaction products were studied. Two environmentally important liquid phase processes were considered: (A) detoxication of NO and H_2S catalyzed by iron-containing phosphotungstate heteropoly anion $PW_{11}Fe^{II}(H_2O)O_{39}^{5-}$:

 $2NO + 2O_2 + H_2S \rightarrow 2HNO_3 + S$

and (B) detoxication of the water soluble sulphides catalyzed by the sodium salt of tetra(sulphophthalocyanine)cobalt(II):

$$S^{2-} + O_2 \rightarrow (S, SO_3^{2-}, SO_4^{2-}, S_2O_3^{2-})$$

For reaction (A), the RO retention of the $NO_3^$ product was found to decrease with the concentration of the heteropoly anion catalyst, reaching negative values, whereas the retention of the catalyst amounted to 99%. Due to the negative retention of the nitrate ions and high positive retention of the catalyst, their efficient separation was achieved. For reaction (B), RO allowed to retain the catalyst almost completely (retention exceeded 99.9%), while the products (sulphur-containing anions) exhibited markedly lower retentions.

For both reactions, the structure and activity of the catalysts remained unchanged after the RO separation, thus enabling their multifold re-use.

SEPERATION OF ETHYLENE AND ETHANE OVER POLYPHENYLENEOXIDES MEMBRANES: TRANSIENT INCREASE OF SELECTIVITY

O.M. Ilinich, K.I. Zamaraev[†]

J. Membrane Sci., 82 (1993) 149-155.

A transient increase of the separation factor α -C₂H₄/C₂H₆ was observed upon a rapid increase of the pressure of an ethylene-ethane mixture over homogeneous membranes made of polyphenyleneoxides. Separation factors as high as 20-50 were achieved with the relaxation time being close to 100-200 min for 60-70 micrometer thick films. The reasons for the increased permselectivity of polyphenyleneoxides towards olefins are discussed.

FOURIER TRANSFORM ION CYCLOTRON-RESONANCE STUDIES OF GAS-PHASE REACTIONS BETWEEN TUNGSTEN IONS AND HYDROCARBONS

A.V.Kikhtenko, V.B.Goncharov, K.I.Momot, K.I.Zamaraev[†]

Organometallics, 13 (1994) 2536-2538.

Fourier Transform Ion Cyclotron Resonance Spectrometry (FT/ICRS) has been used for the gasphase study of the interaction between singly-charged positive tungsten ions W^+ and hydrocarbons (C₂-C₉, alkenes C₂-C₆, cycloalkenes C₃-C₆). For most of the hydrocarbons, dehydrogenation without carbon skeleton destruction was almost the only reaction pathway. The number of H_2 molecules eliminated depends on the size and type of hydrocarbon and varies from 1 to 6. Significant amounts of C-C cleavage products have been found in the cases of cyclopropane and 2-methylpropane only. Reaction products distributions for these two hydrocarbons suggest that certain deviations from classical mechanisms (C-H or C-C insertion/shift of *b*-H atom/H₂ or alkane elimination) are observed.

⁵¹V NMR AND EPR STUDY OF THE MECHANISTIC DETAILS OF OXIDATION WITH $VO(O_2)$ (Pic) (H₂O)₂

E.P. Talsi, K.V. Shalyaev

J.Molec.Catal., 92 (1994) 245-255.

Using ⁵¹V NMR, it was shown that peroxo complex $(VO)(O_2)(Pic)(H_2O)_2$ (Pic = picolinic acid) exists in CH₃CN, MeOH and H₂O in the form of $VO(O_2)(Pic)H_2O \cdot CH_3CN, VO(O_2)(Pic)H_2O \cdot MeOH$ and VO(O₂)(Pic)(H₂O)₂, respectively. To elucidate the nature of reactivity of vanadium peroxo complexes of $VO(O_2)(Pic)H_2O S$ family towards hydrocarbons their interactions with spin trap 3,3,5,5-tetramethylpyrroline-N-oxide (TMPO) were investigated by EPR. Only the peroxo complex $VO(O_2)(Pic)H_2O$. CH₃CN was reactive towards the hydrocarbons and the spin trap. This complex can abstract the β hydrogen atom from TMPO (VV reduces to VIV by this reaction). Such hydrogen atom abstraction was not observed for the other radical species studied (free radicals OH^{\bullet} (HO_{2}^{\bullet}), RO^{\bullet} (RO_{2}^{\bullet}) and superoxo complex Pd₃(OAc)₅O₂). The latter species form with TMPO a spin adduct by addition to the double bond. The data provide evidence, that the diradical species VIV-O-O are active particles of oxidation by VO(O₂)(Pic)H₂O·CH₃CN.

Deactivation of $VO(O_2)(Pic)H_2O \cdot CH_3CN$ upon substitution of CH_3CN by stronger σ -donor ligands (e.g., H_2O , MeOH, DMF) may be caused by prevention of electron transfer from the peroxo group to the metal to give V^{IV}-O-O. Vanadium(V) superoxo complex $V^V(O_2^{\bullet-})$ detected by EPR in a solution of $VO(O_2)(Pic)(H_2O)_2$ in 30% H_2O_2 was inert towards alkenes and spin traps. ¹H MAS NMR STUDIES OF ALUMINA-SUPPORTED METAL OXIDE CATALYSTS

V.M. Mastikhin[†], A.V. Nosov, V.V. Terskikh, K.I. Zamaraev[†], I.E. Wachs (Zettlemoyer Center for Surf. Studies&Dpt. of Chem. Eng., Lehigh Univ., Pennsylvania, USA)

> J:Phys.Chem., 98 (1994) 13621-13624.

The interaction of two-dimensional vanadium oxide and molybdenum oxide overlayers with the surface hydroxyls of an alumina support were examined with ¹H MAS NMR spectroscopy. The measurements demonstrated that these surface overlayers metal oxide are homogeneously distributed over the alumina surface and essentially titrate all the accessible surface hydroxyls at monolayer coverage. The investigation also revealed that there are a small number of protons formed near monolayer coverage, suspected of being Bronsted acid sites, which are not titrated by these metal oxide overlayers and are capable of undergoing H/D exchange. In addition, there are protons in blocked pores of the alumina support that neither are accessible to be the metal oxide overlayers nor are capable of undergoing H/D exchange. The present ¹H MAS NMR results are in excellent agreement with the corresponding IR spectroscopy results on the same catalysts.

¹²⁹Xe NUCLEAR MAGNETIC RESONANCE STUDIES OF THE POROUS STRUCTURE OF SILICA GELS

V.V.Terskikh, I.L.Mudrakovskii, V.M.Mastikhin[†]

J.Chem.Soc.Faraday Trans., 89 (1993) 4239-4243.

The porous structure of a number of silica gels is characterized by ¹²⁹Xe NMR of adsorbed xenon. On the basis of expeimental data for the samples with well defined structure, an empirical correlation between the ¹²⁹Xe NMR chemical shift and the parameters of the porous structure is proposed. The energetic parameterts of xenon adsorption have been studied from the temperature dependence of the chemical shifts. The possibilities and limitations of ¹²⁹Xe NMR spectroscopy of adsorbed xenon for studying the porous structure of silica gel are discussed. ZSM-5 ZEOLITE MODIFIED WITH VANADYL IONS

J. Komorek*, T. Romotowski*, E.M. Serwicka* (Inst. Catal.&Surf. Chem., Cracow, Poland), V.M. Mastikhin[†]

Zeolites, 14 (1994) 629-634.

Properties of the ZSM-5 zeolite modified with VO^{2+} ions in a one-step exchange reaction in water medium have been investigated. Physico-chemical characterization (chemical analysis, XRD, MAS NMR, ESR) shows that during the preparation the ZSM-5 zeolite structure remains preserved and the vanadyl ions enter the zeolite structure. Sample acidity is of Bronsted and Lewis types and can be reduced by treatment with NaCl solution. Doping with vanadyl ions produces catalysts active in ammoxidation of *m*-xylene.

SURFACE COMPLEXES FORMED IN V₂O₅-TiO₂-SiO₂ CATALYSTS ACCORDING TO ⁵¹V AND ¹H HIGH-RESOLUTION SOLID STATE NMR DATA

O.B. Lapina, A.V. Nosov, V.M. Mastikhin[†], K.A. Dubkov, V.V. Mokrinskii

J.Molec.Catal., 87 (1994) 57-66.

⁵¹V and ¹H solid-state NMR data show the formation of a number of surface tetrahedral and octahedral V complexes, whose types depend on the sequence of titanium deposition, in V_2O_5 -TiO₂-SiO₂ catalysts. From ¹H NMR MAS data follows that V_2O_5 interacts both with SiO₂ and TiO₂, while in the SiO₂-TiO₂ system, large amounts of TiO₂-like species are formed. The latter interact with V species supported either before or after TiO₂ deposition. It was found from ⁵¹V NMR data that the structure of surface V complexes depends on the sequence of V and Ti deposition. The formation of several surface tetrahedral and octahedral complexes as well as of two types of mixed triple V-Ti-Si complexes on SiO₂ surface has been observed. The latter are of two types: (1) formed after Ti deposition on SiO₂ surface, which already contains supported V species and can be attributed to V atoms in highly distorted tetrahedral environment. (2) belong to V in nearly regular tetrahedral environment and are formed after simultaneous deposition of V and Ti on SiO₂ surface.

The treatment of catalysts in reaction H_2S+O_2 results in the reduction of both tetrahedral and octahedral V species, with tetrahedral V being more stable in the Claus reaction, but comparison with catalytic data is necessary to reveal which types of complexes are responsible for the catalytic activity.

¹H and ⁵¹V HIGH-RESOLUTION SOLID STATE NUCLEAR MAGNETIC RESONANCE STUDIES OF SUPPORTED V_2O_5/TiO_2 CATALYSTS

L.G. Pinaeva, O.B. Lapina, V.M. Mastikhin[†], A.V. Nosov, B.S. Bal'zhinimaev

J.Molec.Catal., 88 (1994) 311-324.

¹H solid state NMR data show the existence of several types of hydroxyl groups on TiO_2 surface, depending on the surface impurities. VOCl₃ selectively interacts with these groups. According to ⁵¹V NMR data, the structure of the surface vanadium complexes, independently of the preparation method, is determined by the type of surface hydroxyls. On clean TiO_2 surface at low vanadium concentrations, two types of surface complexes with vanadium in the distrorted tetrahedral environment of oxygen atoms are formed. One of them contains OH groups in the coordination sphere. At high V contents, the associated species with V in the octahedral coordination are formed.

LONG-TERM STABILITY OF THE V_2O_5/Al_2O_3 CATALYST FOR THE SELECTIVE REDUCTION OF NITROGEN OXIDES

Z. Sobalik*, M. Markvart (Inst. Inorg. Chem., Prague, Czech Republic), O.B. Lapina

Catal.Lett., 28 (1994) 25-31.

Changes of the V_2O_5/Al_2O_3 catalyst aged for up to 10 years under real conditions of the selective catalytic reduction of NO_x by ammonia (SCR) at the tail gases of the nitric acid plant were characterized by ⁵¹V NMR spectroscopy, porosimetry, temperature programmed reduction (TPR) and catalytic activity measurements. The catalytic activity and the redox properties of the catalyst were found intact. Only small variations of the ratio of the octahedral and tetrahedral vanadia species were documented by ⁵¹V NMR on aged catalyst. HREELS STUDY: LOW-TEMPERATURE REACTION OF NO WITH ISOLATED CARBON ATOMS ADSORBED ON Pt(111) SURFACE

M.Yu. Smirnov, V.V. Gorodetskii

Catal.Lett., 19 (1993) 233-238.

The reaction between isolated carbon atoms and nitrogen oxide molecules in the adlayer on Pt(111) surface has been studied. Carbon atoms have been deposited on the surface from the special source. The reaction was found to proceed at T ca 100 K and to provide, at least, two intermediate surface species, which have been assigned to adsorbed isocyanate NCO_{ads} and fulminate CNO_{ads} particles. Both intermediate dissociated into on-top state of CO_{ads} and N_{ads} under heating to T < 300 K.

FIELD ION MICROSCOPIC STUDIES OF THE CO OXIDATION ON PLATINUM: FIELD ION IMAGING AND TITRATION REACTIONS

V.V. Gorodetskii, W. Drachsel*, J.H. Block[†]* (Fritz-Haber Inst. der Max-Planck Gesell., Berlin, Germany)

> J.Chem.Phys., 100 (1994) 6907-6914.

Elementary steps of the CO oxidation - which are important for understanding the oscillatory behavior of this catalytic reaction - are investigated simultaneously on different Pt-single crystal surfaces by field ion microscopy. Due to preferential ionization probabilities of oxygen as imaging gas on those surface sites, which are adsorbed with oxygen, these sites can be imaged in a lateral resolution on the atomic scale. In the titration reaction a Co_{ads}precovered field emitter surface reacts with gaseous oxygen adsorbed from the gas phase or, vice versa, the Oads-precovered surface with carbon monoxide adsorbed from the gas phase. The competition of the manifold of single crystal planes exposed to the titration reaction at the field emitter tip is studied. The surface specificity can be documented in the specific reaction delay times of the different planes and in the propagation rates of the reactiondiffusion wave fronts measured on these individual planes during the titration reaction with a time resolution of 40 ms. At 300 K the CO_{ads}precovered surfaces display the {011} regions, precisely the {331} planes as the most active, followed by $\{012\}$, $\{122\}$, $\{001\}$ and finally by {111}. Reaction wave fronts move with a velocity of 8 Å /s at $\{012\}$, with ca. 0.8 Å/s at $\{111\}$, and have a

very fast "switch-on" reaction at the (001) plane with 500 Å/s. At higher temperature, T = 350 K, an acceleration of reaction rates is combined with shorter delay times. The titration reaction of a precovered O_{ads} surface with CO_{gas} at T = 373 K shows the formation of CO islands starting in the {011} regions with a quickly moving reaction front into the other surface areas without showing particular delay times for different surface symmetries. The two reverse titration reactions have a largely different character. The titration of CO_{ads} with oxygen adsorbed from the gas phase consists of three different steps, (i) the induction times, (ii) the highly surface specific reaction, and (iii) different rates of wave front propagation. The reaction of CO_{gas} with a precovered O_{ads} layer on the other hand starts with nucleating islands around the {001} planes from where the whole emitter surface is populated with CO_{ads} without pronounced surface specificity.

FIELD ION MICROSCOPIC STUDIES OF THE CO OXIDATION ON PLATINUM: BISTABILITY AND OSCILLATIONS

V. Gorodetskii, W. Drachsel*, M. Ehsasi*, J.H. Block[†]* (Fritz-Haber-Inst. der Max-Planck-Gesell., Berlin, Germany)

> J.Chem.Phys., 100 (1994) 6915-6922.

The oscillating CO oxidation is investigated on a Pt-field emitter tip by using the field ion mode of surface imaging of O_{ad} sites with O_2 as imaging gas. Based on data of the titration reactions (V.Gorodetskii et al., J.Chem.Phys., 100 (1994) 6907), external control parameters for the regions of bistability and of self-sustained isothermal oscillations could be found. On a field emitter tip, oscillations can be generated in a rather large parameter space. The anticlockwise hysteresis of O_2^+ ion currents in temperature cycles occurs in agreement with results on single crystal planes. Unexpected regular oscillation sequences could occasionally be obtained on the small surface areas of a field emitter tip and measured as function of the CO partial pressure and of the temperature. Different stages within oscillating cycles were documented by field ion images. Oscillations of total ion currents are correlated with variations in the spatial brightness of field ion images. In the manifold of single crystal planes of a field emitter $\{331\}$ planes around the $\{011\}$ regions are starting points for oscillations which mainly proceed along

[100] vecinals. This excludes the {111} regions from autonomous oscillations. With slightly increased CO partial pressures fast local oscillations at a few hundred surface sites of the Pt(001) plane display short-living CO islands of 40 and 50 Å diameter. Temporal oscillations of the total O_2^+ ion current are mainly caused by surface plane specific spatial oscillations. The synchronization is achieved by diffusion reaction fronts rather than by gas phase synchronization.

HYDROGENATION OF ISOLATED ATOMS AND SMALL CLUSTERS OF CARBON ON Pt(111) SURFACE: HREELS/TDS STUDIES

M.Yu. Smirnov, V.V. Gorodetskii, A.R. Cholach, D.Yu. Zemlyanov

Surface Sci., 311 (1994) 308-321.

The reaction of hydrogen with isolated atoms and small clusters of carbon adsorbed on Pt(111) surface was investigated by HREELS and TDS. The carbon adsorption layers were prepared by evaporation of carbon atoms onto the metal surface cooled down to 100 K. The surface carbon produced by this method reveals a high activity towards hydrogen: the reaction occurs at T≥170 K. The initial carbon concentration is found to determine the chemical content of products in the adlayer. At $n_C < 2 \times 10^{14}$ at/cm², when isolated atoms C_{ads} prevail in the initial adlayer, methine CH_{ads} formation is chiefly observed revealing two bands in HREELS: δ (CH) at 800 and v(CH) at 2960 cm⁻¹. The CH_{ads} particles dissociate at 510 K leading to hydrogen evolution and formation of carbon islands with a graphite-like structure. At higher concentration, the carbon adlayer contains small clusters $C_{x_{ads}}$ in addition to the isolated atoms leading to more complex reaction products. An ethylidyne species \ge C-CH₃, is detected among the products with characteristic bands $\delta_{\rm c}(\rm CH_3)$ at 1360 and v(CC) at 1130 cm⁻¹. It is assumed that ethylidyne molecules are produced in the course of a consecutive hydrogenation of the $C_{2_{ads}}$ cluster. Dehydrogenation of hydrocarbon surface species causes hydrogen evolution at T = 350, 410, 450, 510and 600-700 K. Ethylidyne dissociation is associated with the desorption peak at T = 450 K: and ethynyl CCH_{ads} being the product. It is shown that the highest temperature stage of the dehydrogenation in the adlayer occurring at T > 600 K is accompanied by an increase of the carbon content in the CxCH_{ads} molecules, finally resulting in the formation of islands with a graphite-like structure.

IMAGING THE OSCILLATING CO OXIDATION ON Pt-SURFACES WITH FIELD ION MICROSCOPY

V. Gorodetskii, W. Drachsel*, J.H. Block[†]* (Fritz-Haber-Inst. der Max-Planck-Gesell., Berlin, Germany)

> Catal.Lett., 19 (1993) 223-231.

The oxidation of carbon monoxide on platinum surfaces is investigated by field microscopy (FIM) and compared to earlier work by field electron microscopy (FEM). The reaction gas is used as the field ion imaging gas at pressures of $< 10^{-4}$ mbar and at temperatures of the catalytic reaction. In FIM the surface is imaged by O_2^+ ions which are preferentially ionized at oxygen-covered surface areas. During temperature variations regions of bistability could be detected by FEM and FIM. Finally self-sustained isothermal oscillations of the catalytic CO oxidation could be measured from the periodic fluctuations of the O_2^+ field ion current.

Atomic resulution shows that the Pt(331) planes are the pace makers of the oscillation.

NO ADSORPTION ON UNRECONSTRUCTED AND RECONSTRUCTED Pt(100) SURFACE AT 300 K: HREELS STUDIES

D.Yu. Zemlyanov, M.Yu. Smirnov

React.Kinet.Catal.Lett., 53 (1994) 97-105.

Dissociative adsorption at 300 K is shown to proceed only on unreconstructed Pt(100)-(1x1) surface. When heated, NO(ad) layers behave in a similar way on both surfaces. Dissociation products are N₂ and O(ad). Adsorption on the (hex) surface is supported to occur in islands. The islands size in the saturation layer appears to be ~40 Å.

HREELS/TDS IDENTIFICATION OF INTERMEDIATES IN THE LOW-TEMPERATURE H_2+O_2 , $NO+H_2$, NH_3+O_2 REACTIONS ON Pt(111) SURFACE

V.V.Gorodetskii, M.Yu.Smirnov, A.R.Cholach

Proc. 10th Int. Congr. on Catalysis, Budapest. 1993, Elsevier Sc. Publ., Pt B, p. 1587-1590.

The aim of the present study of the scantilyinvestigated field of low-temperature oxidative catalysis is to establish the mechanism of the reactions proceeding with the participation of the reactants in the molecularly adsorbed states. High Resolution Energy Loss Spectroscopy (HREELS) and Thermal Desorption Spectroscopy (TDS) have been used for the study of the low-temperature adsorption of N₂, O₂, NO, NH₃ and H₂+O₂, NO+H₂, NH₃+O₂ reactions on the Pt(111) surface. Coordination, stability, and reactivity of adsorbed states of reactants have been determined, reaction intermediates have been detected. Experiments have been carried out by VG ADES-400 spectrometer. The monochromatic electron beam with a kinetic energy of 2.5 eV and resolution of 10 meV (80 cm⁻¹) have been used.

ORIGIN OF THE SPATIOTEMPORAL OSCILLATIONS OBSERVED DURING THE NO+H₂ REACTION ON A Rh FIELD EMITTER

A.R. Cholach, M.F.H. van Tol*, B.E. Nieuwenhuys* (Leiden Inst. Chem., Leiden, the Netherlands)

Surface Sci., 320 (1994) 281-294.

The main purpose of the study described in the present paper was to obtain more detailed information on the mechanism of the spatiotemporal oscillations found recently by field emission microscopy for the NO+H₂ reaction on a Rh tip. These oscillations are related to the kinetics of the reaction over a Rh wire. There are two kinetic regions of the steady-state reaction. The oscillations are attributed to the reversible transition between these kinetic regions. The observed sharp moving wave can be ascribed to the hydrogenation of a nitrogen layer, followed by fast combination and/or decomposition of the adsorbed intermediate NH and restoring of its surface coverage by the NO+H₂ interaction. Surface defects and, probably, grain boundaries are responsible for the initiation of the chemical waves in the course of the sustained oscillations.

OSCILLATORY BEHAVIOUR OF THE NO-H₂ REACTION OVER Rh(533)

N.M.H. Janssen*, B.E. Nieuwenhuys* (the Leiden Inst. Chem., Leiden, the Netherlands), M. Ikai**, K. Tanaka**(the Inst. Solid State Phys., the Univ. Tokyo, Tokyo, Japan), A.R. Cholach

Surf.Sci., 319 (1994) L29-L33.

Waves moving over the surface of a Rh field emitter tip in an oscillatory way during the $NO-H_2$ reaction have been visualized earlier by field

electron microscopy (FEM). An autocatalysis model has been proposed to describe the oscillatory behaviour of the reduction of NO by H₂. To study the oscillatory behaviour and the effect of the surface structure in more detail a large Rh(100) surface and a large stepped Rh(533) surface, Rh[4(111)*(100)], have been selected. The first results show that, in correspondence with the FEM experiments, rate oscillations could be observed over the Rh(533) surface in the 10⁻⁶ mbar pressure regime around 470 K. No oscillatory behaviour was obtained on the Rh(100) surface under these conditions. The structure-sensitivity of the process is related to the large dependence of the Rh-N bond strength on the surface structure. Nitrogen desorbs at a much higher temperature from Rh(100) than from Rh(533).

DYNAMIC STUDIES OF SURFACE REACTIONS WITH MICROSCOPIC TECHNIQUES

J.H. Block[†]*, M. Ehsasi (Fritz-Haber-Inst. der Max-Planck-Gesell., Berlin, Germany), V.V. Gorodetskii

Progress in Surface Science, 42 (1993) 143-169.

Work function changes which are combined with surface processes can be investigated and used to characterize adsorption states during heterogeneous catalytic reactions. The oscillatory behaviour of the CO oxidation was studied on palladium and platinum single crystal surfaces as well as on platinum field emitter tips. On macroscopic crystals the reaction was simultaneously characterized by mass spectrometric analysis and by work function measurements via a Kelvin probe with an area of $\approx 30 \text{ mm}^2$ being probed. In a second series of experiments photoelectron emission microscopy (PEEM) was applied to follow surface processes with a spatial resolution of $\approx 1 \mu m$. Finally, Pt surfaces were investigated with a lateral resolution of ≈ 20 Å by using the field emission microscopy (FEM).

Gas phase coupling of oscillations as demonstrated by the simultaneous oscillations of two separated macroscopic crystals, was missing at small areas of a field emitter. The PEEM registers local oscillations under conditions where the Kelvin probe fails to register dynamic processes. FEM data showed that critical radii for nucleation could be as small as few Å. OSCILLATIONS IN THE CARBON MONOXIDE⁻ OXIDATION ON PLATINUM SURFACES OBSERVED BY FIELD ELECTRON MICROSCOPY

V. Gorodetskii, J.H. Block[†]*, W. Drachsel*, M. Ehsasi^{*} (Fritz-Haber Inst. der Max-Planck Gesell., Berlin, Germany)

Appl.Surf.Sci., 67 (1993) 198-205.

Platinum field emitter tips ((111)-, (001)- and (012)-oriented) are used to investigate local surface properties during the oscillatory regime of the CO oxidation at T = 430-480 K and partial pressure $P_{O_2} = 5 \times 10^{-4}$ mbar and $P_{CO} = 5 \times 10^{-5}$ mbar. Changes in surface coverage and catalytic activity are indicated by variations of the local work function and field emission current. Self-sustaining isothermal oscillations could be observed on different crystal planes. (i) A fast "switching on" of emission currents is initially noticed when the oxygen adsorption layer is transferred into a COlayer. Starting - after a certain induction period -from the (011) region the oxygen side is quickly switched into the CO side, which slowly returns back to the catalytically active oxygen side. (ii) The formation of reactive wave fronts starts in the (011) region and propagates in the direction of (111) and (100) planes. The CO wavefront and the O wavefront move alternatively in opposite directions and display different propagation velocities, which could be measured. The frequencies and amplitudes of oscillations critically depends on temperatures and partial pressures. Compared to single crystal planes a broadening and shift of oscillatory regimes in parameter space is noted. In certain cases period doubling could be measured.

COUPLING BETWEEN ADJACENT CRYSTAL PLANES IN HETEROGENEOUS CATALYSIS BY PROPAGATING REACTION-DIFFUSION WAVES

V. Gorodetskii, J. Lauterbach*, H.-H. Rotermund*, J.H. Block[†]*, G. Ertl* (Fritz-Haber-Inst. der Max-Planck Gesell., Berlin, Germany)

Nature, 370 (1994) 276-279.

Understanding of the mechanisms and kinetics of heterogeneous catalytic reactions has come largely from the study of gas-solid interactions on well defined single-crystal surfaces. But real catalysts usually consist of nanometre-sized particles on which several different crystal planes are exposed. In general, it has been assumed that their properties can be regarded as a superposition

of the contributions from each individual structural element. Here we show that this assumption may be invalid, even qualitatively, in certain cases. We have studied the oxidation of hydrogen on platinum faces at low pressure and room temperature. On a macroscopic Pt(100) single crystal the reaction reaches a steady state with a uniform distribution of adsorbates. But on the platinum tip of a field ion microscope. on which several different crystal planes are exposed, the reaction has a very different character. The tip contains a region of the (100) plain just 40 nm in diameter, on which the reaction rate displays sustained temporal oscillations. This effect is associated with continuously changing distributions of the adsorbed species in the form of propagating waves, which are generated by coupling of reactions occurring on adjacent crystal planes. This kind of interaction between different crystal planes may exert a profound influence on the kinetics of heterogeneous catalysis.

ANGLE RESOLVED PHOTOEMISSION STUDY AND CALCULATION OF THE ELECTRONIC STRUCTURE OF THE Pt(111) SURFACE

V.M. Tapilin, D.Yu. Zemlyanov, M.Yu. Smirnov, V.V. Gorodetskii

Surf.Sci., 310 (1994) 155-162.

Angle resolved photoemission spectra of Pt(111) were measured along the $\overline{\Gamma} \ \overline{K}$ and $\overline{\Gamma} \ \overline{M}$ direction of the surface Brillouin zone (SBZ). The electronic structure of a semi-infinite Pt(111) crystal was calculated applying the LMTO-TB approximation aid interpretation of the spectra. The experimental spectra are well described by the calculated bulk band structure. Both the experiment and calculation reveal a surface state near the Fermi level in the neighborhood of the \overline{K} point of the SBZ.

OSCILLATING HYDROGEN-WATER REACTIONS ON A PLATINUM FIELD EMITTER

N. Ernst^{*}, G. Bozdech^{*}, V. Gorodetskii, H.-J. Kreuzer^{**}, R.L.C. Wang^{**} (Dalhousie Univ., Canada), J.H.Block^{†*} (Fritz-Haber-Inst. der Max-Planck-Gesell., Berlin, Germany)

Šurf.Sci., 318 (1994) L1211-L1218.

The spatial and temporal behaviour of surface reaction-diffusion fronts has been examined during

oscillating H_2/H_2O reactions on a Pt field ion emitter. Mass and energy resolved measurements, discriminating between different reaction pathways, have been made of local yields of ions such as H_3O^+ and $H_3O^+ \cdot H_2O$. Periodic out-burst of ion yields correlate with the passage of wave across the emitter apex imaged by field ion microscopy. The experimental observations together with the predictions of a kinetic lattice gas model suggest that the supply of hydrogen, primarily by surface diffusion from the emitter shank plays a vital role.

DIRECT IMAGING OF CATALYTIC SURFACE REACTIONS IN THE FIELD ION MICROSCOPE: THE OXIDATION OF HYDROGEN ON PLATINUM

J.H. Block[†]*, V.V. Gorodetskii, W. Drachsel^{*} (Fritz-Haber Inst. der Max-Planck-Gesell., Berlin, Germany)

Recl. Trav. Chim. Pays-Bas, 113 (1994) 444-447.

A field-ion microscope (FIM) was used in the investigation of hydrogen oxidation at temperatures pressures between 300-430 K and of $p(O_2) = 5 \times 10^{-4} \text{ mbar}, p(H_2) = 3 \times 10^{-4} \text{ to } 7 \times 10^{-4} \text{ mbar}.$ The H_2O molecules produced act as an imaging gas and display the catalytically active surface area. The structure-sensitive H₂O formation was studied under steady-state conditions or in the oscillatory regime or in form of chemical waves. The displacement of Pt lattice atoms is spectacular in the Pt(100) plane, where the transformation from (1x1)Pt(100) to hex Pt(100) can be directly imaged.

MASS SEPARATION OF IMAGE GAS FIELD IONS IN THE FIELD ION MICROSCOPE

W. Drachsel^{*}, V. Gorodetskii, J.H. Block[†]* (Fritz-Haber-Inst. der Max-Planck Gesell., Berlin, Germany)

Appl.Surf.Scie., 76/77 (1994) 70-72.

A simple magnetic mass separator is described which can be inserted in a conventional field ion microscope in order to identify the mass of the imaging-gas ions. The mini-mass spectrometer has been designed to allow a mass separation of $\Delta m/m \sim 0.1$ from small surface areas of as few as ~ 100 surface sites. An application to a FIM study of hydrogen oxidation on Pt will be given. ISOTHERMAL OSCILLATIONS OF THE HYDROGEN OXIDATION REACTION ON PLATINUM: INVESTIGATIONS IN THE FIELD ELECTRON AND FIELD ION MICROSCOPY

V. Gorodetskii, J.H. Block[†]*, W. Drachsel* (Fritz-Haber-Inst. der Max-Planck-Gesell., Berlin, Germany)

Appl.Surf.Sci., 76/77 (1994) 129-135.

During the reaction of $H_2 + 1/2 O_2 \rightarrow H_2O$ on a platinum field emitter at 300 < T < 400 K, $P_{H_2} = 5 \times 10^{-7}$ to 5×10^{-4} mbar and $P_{O_2} = 3 \times 10^{-5}$ to 6×10^{-4} mbar, three different adsorption phases can be distinguished in situ via FEM and FIM. In FEM the different local work functions lead to areas of differing brightness, i.e. an Oads covered surface with high work function appears black and a Hads covered surface with lower work function bright. In FIM, oxygen acts as the imaging gas (O_2^+) ions) of the O_{ads} covered surface areas and even brighter images are formed by the product water, thus identifying active sites of the reaction. At steady-state conditions the adsorption of hydrogen appears in the form of islands with 30 to 50 Å diameter black areas. The oscillating H₂/O₂ reaction follows a Langmuir-Hinshelwood mechanism. The O_{ads} covered surface starts at the (111) planes ({331} terraces) and proceeds in an anisotropic reaction sequence of planes until finally the (001) plane is covered by hydrogen. This H_{ads} layer at the Pt(001) surface is transferred into the O_{ads} layer by a reaction front travelling in the reverse direction, starting from the central Pt(001) and propagating to the peripheral {111} planes.

THE SURFACE SPECIFICITY OF THE OSCILLATING CO OXIDATION ON PLATINUM INVESTIGATED BY FIELD ION MICROSCOPY

V. Gorodetskii, W. Drachsel*, J.H. Block[†]* (Fritz-Haber-Inst. der Max-Planck-Gesell., Berlin, Germany)

Appl.Surf.Sci., 76/77 (1994) 122-128.

The *in situ* observation of the CO oxidation in the field ion microscope is possible due to the preferential field ionization of molecular oxygen which acts as imaging and displays O_{ads} sites with

atomic resolution. A dynamic bistability of the oxidation reaction is caused by catalytically inactive CO_{ads} covered Pt surfaces and active O_{ads} covered ones. Self-sustained long-lasting oscillations of the $CO + 1/2 O_2 \rightarrow CO_2$ reaction are investigated at $P_{CO} \sim 10^{-6}$ to 10^{-5} mbar, $P_{O_2} \sim 1 \times 10^{-4}$ to 5×10^{-4} mbar, and temperatures from 330 K to 550 K. Oscillation frequencies increase from 10-3 s-1 at 330 K to 1 s⁻¹ at 550 K. A pronounced surface selectivity is found, surface regions near the $\{110\}$ planes, i.e. {331} terraces, acts as pacemakers. The Pt{111} planes are always CO_{ads} covered and do not participate in oscillations. Some general conclusions are drawn on the surface specificity of catalytic surface reactions and on still open questions of oscillating surface reactions.

THE NO TITRATION BY DEUTERIUM ON THE Pt(100) SURFACE. THE EVIDENCE FOR THE PRESENCE OF THE REACTION ZONE

D.Yu. Zemlyanov, M.Yu. Smirnov, V.V. Gorodetskii

Phys.Low-Dim.Struct . 4/5 (1994) 89-94

The reaction between deuterium and adlayers prepared by NO adsorption on a reconstructed Pt(100)-(hex) surface has been studied by HREELS, TDS and LEED. NO adsorbs molecularly with the molecules forming islands. The reconstructed surface restores to the (1×1) phase within the boundaries of the islands. It was found that at the first stage the reaction of NO_{ad} with deuterium the reaction zone is formed along the island boundaries.

NO ADSORPTION ON RECONSTRUCTED AND UNRECONSTRUCTED Pt(100) SURFACE AT 300 K: TDS STUDIES

D.Yu. Zemlyanov, M.Yu. Smirnov, V.V. Gorodetskii

React. Kinet.Catal.Lett.. 53 (1994) 87-95.

The consequence of filling NO and N₂ thermodesorption states and the adsorption rate are found to depend on the initial surface structure. The initial sticking coefficients for (1x1) and (hex) structures are 1 and 0.35 respectively. If $\theta_{NO} < 0.3$ ML, the dissociation probability of NO is shown to be higher when adsorption occurs on the unreconstructed surface.

HREELS/TDS STUDY OF NO REACTION WITH HYDROGEN ON Pt(100) SURFACE

D.Yu. Zemlyanov, M.Yu. Smirnov, V.V. Gorodetskii

Catal.Lett., 28 (1994) 153-160.

NO adsorption on a Pt(100)-(*hex*) surface and NO_{ads} reaction with hydrogen at 300 K have been studied by HREELS, LEED, TDS and isothermal desorption. NO adsorbs in molecular form, its molecules gathering in islands with a high local coverage. Surface reconstruction into a (1x1) phase proceeds within the boundaries of islands. Reaction NO + H₂ performed via NO_{ads} previous heating in vacuum at T_h = 375-425 K. Kinetics of NO_{ads} titration appears to be autocatalytic. Nitrogen is the major reaction product.

DIRECT OBSERVATION OF SURFACE MOBILITY WITH MICROSCOPIC TECHNIQUES: PHOTOEMISSION ELECTRON- AND FIELD ELECTRON MICROSCOPY

J.H. Block[†]*, M. Ehsasi^{*}, V. Gorodetskii, A. Karpowicz^{*}, M. Berdau^{*} (Fritz-Haber-Inst. der Max-Planck-Gesell., Berlin, Germany)

New Aspects of Spillover Effect in Catalysis, 1993, T.Inui et al. (Eds.), Elsevier Sci.Publ. B.V., p. 189-194.

Two new technical developments have been applied in order to investigate surface mobility in real time on the microscopic scale. The PEEM technique registers the local work function as induced by adsorption structures during catalytic reactions. The FEM technique was also applied *in situ* during surface reactions. Both techniques are operated at low gas pressures, low emission currents and high detector amplification. Thus, gas phase ionization is omitted and still bright emission patterns are obtained.

Systems with bistable adsorption structures as well as those with oscillating reactions have been investigated. On Pt- and Pd-single crystal planes as well as on Pt-field emitter surfaces fundamental processes such as phase nucleation, reaction wave propagation and synchronization in surface reactions, could be studied during oscillatory behaviour of carbon monoxide oxidation. In a new attempt of spillover research the mobility and transfer of adsorbed particles across different surface structures (including subsurface oxides) has been investigated.

PECULIARITIES OF OXYGEN AND ARGON MOLECULES ADSORPTION ON A SUPER-CONDUCTING ADSORBENT

D.V. Andreev, L.L. Makarshin, V.N. Parmon

Sverkhprovod :: Fiz.Khim.Tekhn., 7, 5 (1994) 884-888.

A low-temperature adsorption of argon and oxygen molecules on superconducting and nonsuperconducting $YBa_2Cu_3O_{7-x}$ ceramics in a temperature range of 77.4-98 K has been studied. As the adsorbent transfers to its superconducting state, oxygen molecules loose their adsorption capacity, whereas argon molecules continue to adsorb in the same manner. Such a peculiar behaviour of oxygen seems to relate to magnetic interaction between the electron spin of the oxygen triplet molecule and a completely diamagnetic surface of the superconducting adsorbent.

USE OF FUELS, CAPABLE OF REVERSIBLE EXOTHERMAL CONVERSIONS WITH DECREASE IN THE MOLE NUMBER, FOR GENERATION OF MECHANICAL WORK IN GAS-TURBINE

S.I. Prokopiev, Yu.I. Aristov, V.N. Parmon

Izv.Akad.Nauk, ser. Energ., 3 (1994) 70-78.

Efficiency of mechanical energy generation by gas turbines has been calculated for fuels, whose transformation at the stage of chemical energy release leads to the decreasing of moles number. Several fuel mixtures are discussed that participate in the following reversible reactions:

$$2H_{2} + O_{2} \rightleftharpoons 2H_{2}O (\Delta H_{298}^{0} = -484 \text{ kJ/mol});$$

$$3H_{2} + CO_{2} \rightleftharpoons CH_{4} + H_{2}O (\Delta H_{298}^{0} = -206 \text{ kJ/mol});$$

$$3H_{2} + N_{2} \rightleftharpoons 2NH_{3} (\Delta H_{298}^{0} = -92 \text{ kJ/mol});$$

$$2SO_{2} + O_{2} \rightleftharpoons 2SO_{3} (\Delta H_{298}^{0} = -284 \text{ kJ/mol});$$

$$C_{6}H_{6} + 3H_{2} \rightleftharpoons C_{6}H_{12} (\Delta H_{298}^{0} = -207 \text{ kJ/mol}).$$

The thermodynamic efficiency of chemical-tomechanical energy conversion can exceed 50%. Moreover, the spent fuel can be reused in the production cycle. The methanation of syngas appears to be the most promising for practice.

CATALYSTS FOR WATER OXIDATION ON THE BASE OF STARCH STABILIZED COLLOID OF Co(III) - HYDROXIDES

G.L. Elizarova, L.G. Matvienko, O.P. Pestunova, V.N. Parmon

Kinet.Katal., 35 (1994) 326-367.

Colloidal catalysts containing Co(III) hydroxocomplexes and synthesized by starch stabilization serve for water oxidation. The polymerization degree of starch in the solutions and its effect on the size of the colloidal catalyst particles were studied. The catalytic properties of colloids depend on starch concentration and synthesis temperature. Two forms of the catalyst particles are distinguished in the colloid. One of them consists of hydroxocompounds of a low molecular weight and has a high activity. The other form is highly polymerized and less active. The nature of buffer, where catalytic reactions proceeds, is also of importance, because a partial colloid dissolving is possible. Factors affecting the composition, activity and stability of colloid catalyst are discussed.

A NEW LOW-WASTE TECHNOLOGY OF SUPPORT AND CATALYST PRODUCTION VIA ELECTRON BEAM ACTIVATION OF OXYGEN- CONTAINING SOLID SUBSTANCES

O.P. Krivoruchko, Yu.Yu. Tanashev, Yu.I. Aristov, V.N. Parmon

2nd Intern. Exhibition-Seminar "Catalysis-94", St.Petersburg, Proc. of Seminar "Urgent Problems of Catalysts Manufacturing and Large-Scale Application of Catalysis", Novosibirsk, 1994 p. 48-53.

A new method serves to activate the crystal hydroxides of transition and non transition metals that are a feedstock for many catalysts. The method uses the concentrated beam of accelerated electrons to perform a thermal decomposition of oxygencontaining compounds under severe non equilibrium conditions. In order to illustrate the potentialities of elaborated electron-beam assisted radiation-thermal activation (RTA) method gibbsite, bayerite and kaolinite were treated by U-12M and ILU-6 accelerators with 3.0 and 2.5 MeV electron energies were used . As the absorbed radiation power exceeds 1 W/g, Al(III) hydroxides completely and rapidly convert to either an oxide or a multiphase system, containing amorphous

hydroxide. The latter system appears to be thermodynamically unstable and thus is more reactive. The activated state is a long-living one. The radiation energy consumed in the course of formation of the amorphous product is close to 1-2 kJ/mol. The RTA of gibbsite gives the products capable to undergo hydration under mild temperatures and to form plastic masses. Hydration leads the crystallization processes producing pseudoboehmite. The RTA product of kaolinite even farther from equilibrium state than metakaolinite, obtained via the conventional calcination. ²⁷Al NMR spectra, obtained after kaolinite activation, exhibit the lines typical for Al(III) cations in the AIO_4 , AIO_5 and AIO_6 coordination.

The suggested RTA method produces no toxic sewages and effluents. It contains few stages and does not pollute environment at feedstock activation. Power consumption is quite admissible. At present using the RTA method the Institute of Catalysis together with the Institute of Nuclear Physics develop a new waste-less technology to produce alumina supports, catalysts, adsorbents, drying agents and fillers.

SYNTHESIS OF ULTRAFINE PARTICLES OF TRANSITION METAL SULPHIDES IN THE CAVITIES OF LIPID VESICLES AND THE LIGHT-STIMULATED TRANSMEMBRANE ELECTRON TRANSFER CATALYZED BY THESE PARTICLES

M.I. Khramov, V.N. Parmon

J.Photochem.Photobiol.A: Chem. 71 (1993) 279-284.

A new method for synthesis of ultrafine (ca.40Å) transition metal sulphide particles (CdS and CuS) in the cavities of lipid vesicles has been developed. Sulphide precursor species are incapsulated in the vesicle cavities, then sulphide anions are added to the water phase outside the cavities (the outer solution). The rate V of the transition metal sulphide particles formation is regulated by adjusting pH of the outer solution. At the initial stages this rate is proportional to the concentration of molecular form of H_2S in the outer solution: $V = k \cdot [H_2S]$, $k = 9 \text{ s}^{-1}$. The particles growth can be stopped at any stage by adding an alkali to the outer solution. The rate and quantum yield of the visible light-stimulated transmembrane electron transfer in the lipid vesicles, containing CdS particles in the cavities, and electron carrier cetylviologen in the membrane, has been studied.

ICAR PROCESS (IMMEDIATE CATALYTIC ACCUMULATION OF IONIZING RADIATION ENERGY) AS A NEW PROMISING APPROACH TO THE DEVELOPMENT OF CHEMINUCLEAR POWER PLANTS

Yu.I. Aristov, Yu.Yu. Tanashev, S.I. Prokopiev, L.G. Gordeyeva, V.N. Parmon.

> Int. J. Hydrogen. Energy, 18 (1), 45-62 (1993).

A new thermocatalytic method, ICAR, for nuclearto-chemical energy conversion is suggested. The method is based on a combination of both nuclear and catalytic reactors in the same technological volume, by loading the catalyst directly into the active (energy releasing) zone of a nuclear reactor. Two variations of the suggested method are studied, based on the endothermic catalytic reactions of methane and methanol steam reforming as well as on ammonia decomposition. The conditions of intensive heat release immediately inside tl catalyst bed were simulated by means of an electron accelerator. A new type of uranium-containing catalyst for steam reforming of methane was synthesized and studied. These special catalysts, as well as conventional commercial catalysts being used in the ICAR method were shown to be capable of ensuring a considerable intensification of the energy-accumulating chemical reaction and of increasing the specific power loading of the energy conversion up 100-150 kW dm⁻³. The results of mathematical simulation of direct thermochemical conversion of radiation (nuclear) energy are also presented. Some advantages of the ICAR method and expected difficulties of its practical application are discussed here in order to point out some problems that should be solved in the near future.

INFLUENCE OF HYDROGEN-PERMEABLE MEMBRANES UPON THE EFFICIENCY OF THE HIGH-TEMPERATURE CHEMICAL HEAT PUMPS BASED ON CYCLOHEXANE DEHYDROGENATION-BENZENE HYDROGENATION REACTIONS

G. Cacciola*, Yu.I. Aristov, G. Restuccia* (Institute CNR-Transformation & Storage of Energy, Messina, Italy) V.N. Parmon.

Int.J. Hydrogen.Energy, 18 (8), 637-680 (1993).

A new flow diagram for a high-temperature chemical heat pump (HTCHP) based on the reversible cyclohexane dehydrogenation-benzene hydrogenation reactions is proposed and analyzed. The peculiarity of this diagram is a multipurpose use of hydrogenpermeable membranes. A thermodynamic analysis of the proposed flow diagram is undertaken in order to examine the influence of different factors on the coefficient of performance of the heat pump and on the pressure in the dehydrogenation reactor. It is shown that the proposed flow diagram with the hydrogenpermeable membranes allows to improve the performance of the HTCHPs and to extend the field of their practical application.

PHOTO-OXIDATION OF TRIS(2,2'-BIPYRIDINE) IRON(II) COMPLEX BY PERIODATE IN AQUEOUS SOLUTION

O.V. Gerasimov, V.N. Parmon and S.V. Lymar

J.Photochemical. Photobiol.A:Chem, 74 (1993) 21-29.

Thermal and photochemical oxidations of $Fe(bpy)_3^{2+}$ (bpy=2,2'-bipyridine) by the periodate anion IO_4 in acidic aqueous solution were studied. For the thermal process, the rate-limiting step is a monomolecular dissociation of the iron(II) complex preceding the fast oxidation by IO_4^- . Photooxidation of Fe (bpy) $_{3}^{2+}$ by IO₄ is reported for the first time. The dependence of apparent quantum yield IO_4^- concentration favours a static mechanism, that includes the outer-sphere complex $[Fe(bpy)_3^{2+}IO_4^{-}]$ formation. The complex formation has an equilibrium constant 38±11 mol⁻¹dm³ and is accompanied approximate by an 1 nm bathochromic shift of the metal-to-ligand charge transfer band of $Fe(bpy)_3^{2+}$. The complex $[Fe(bpy)_3^{2+} IO_4^{-}]$ is believed to undergo irreversible intramolecular electron transfer excitation with the efficiency (0.45 ± 0.1) %. In contrast to IO_4^- , the persulphate anion $(S_2O_8^{2-})$ does not show any activity in the photo-oxidation of $Fe(bpy)_3^{2+}$. This surprising specificity is explained in terms of the difference between the sizes and geometries of the oxidizing anions; the small IO_4^- penetrates between bipyridine ligands and reaches the internal d-orbitals of Fe (bpy) $_{3}^{2+}$ from where the electron is transferred, but the bulkier $S_2 O_8^{2-}$ has no access to the Fe d-shell.

GAS-PHASE ELECTROCATALYTIC REDUCTION OF CO₂ PROMOTED BY COBALT POLYPHTHALOCYANINE

E.R. Savinova, S.A. Yashnik, V.N. Parmon.

5th Intern. Symp. Macromolecule, Metal complexes, Bremen, Germany. Proc., 1993, p.290.

Reduction of CO_2 to CO and organic products under mild conditions is of great interest in the search for alternative trends in energetics.

It was found that CO_2 was readily reduced to CO on a carbon gas-diffusion cathode impregnated with cobalt polyphthalocyanine (CoPc_i) in a gasliquid electrochemical cell at room temperature and atmospheric pressure. The current efficiency of the reaction reached 97% at current densities of up to 80 mA/cm^2 , the experimental conditions being optimum. The selectivity of the electroreduction of CO_2 to CO was close to 100%.

The catalytic action of $CoPc_i$ was proved by the fact that in its absence the main product of the electrode reaction was H₂ formed due to water reduction, the current efficiency of CO formation not exceeding 4%.

The effects of the electrode potential, $CoPc_i$ content, reaction temperature and reactants concentration on the current density and CO and H_2 yields were examined.

A reaction scheme including two competing electrode reactions of CO_2 reduction to CO promoted by $CoPc_i$ and dihydrogen evolution from water proceeding mainly on the bare spots of carbon electrode fits well the experimental data.

The Faradaic efficiency of CO qeneration is independent of $CoPc_i$ content with $CoPc_i$ more than 3% (mass) and decreases sharply with decreasing the catalyst content. An increase of the temperature of the solution and acidity in the liquid part of the cell caused a decrease of the CO current efficiency.

The catalyst was found to be rather stable, the turnover number exceeding 10^4 mole CO to the mole of CoPc_i.

KINETIC FEATURES OF INTERFACIAL ELECTRON TRANSFER SENSITIZED BY COLLOIDAL Cds. I. A PULSE PHOTOLYSIS STUDY

E.N. Savinov, V.E. Nagornyj, V.N. Parmon

Khim.Fiz., 13 (10), 56-65 (1994).

A photobleaching relaxation of 2.10⁻⁴ M CdS colloids with the average radius of particles r≈50Å was studied with pulse photolysis in systems containing L-cysteine (10⁻² M) as a sacrificial donor of electrons and O_2 (in natural concentration) as an acceptor of electrons. The photobleaching reflects the kinetics of interfacial electron transfer. Under the experimental conditions, the concentration of the excess electrons n trapped by CdS colloids appeared to be proportional to ΔD^z , where ΔD is a light-generated change in the optical absorbance, z =0.8. At a high initial concentration of excess electrons \mathbf{n}_{o} the rate of interfacial electron transfer was proportional to $exp(\gamma'n)$, while at low n_0 - to $n exp(\gamma n)$, where γ' and γ are constants. The "switching" of these dependences takes place when the average surface concentration of the excess electrons in the CdS particles attains 1013 cm⁻². The explanation of this kinetic features suggests the influence of CdS particles "charging" by trapped electrons on their double layer potential, i.e. on the activation energy of the interfacial electron transfer.

ADSORPTION OF ALIPHATIC ALCOHOLS, ALKANOIC ACIDS AND ACETONE ON THE SILICA GEL SURFACE: CHEMICAL AND STERIC FACTORS OF MONOLAYER FORMATION; APPARENT FRACTAL DIMENSION

K.B. Gavrilov, Yu.E. Kutsovskii, E.A. Paukshtis, A.G. Okunev, Yu.I. Aristov

Molec.Cryst.Liquid Crystals, 248 (1994) 159-171.

A detailed and critical analysis of factors which may lead to mistakes in measuring the number of molecules in a monolayer on the surface of different silica gels, when using aliphatic alcohols, alcanoic acids and acetone as adsorbates is made. The chemical factors is due to the complex interactions of alcohol (acid) molecules with the surface hydroxy groups of different reactivity. This results in a two-steped form of adsorption isotherms studied by IR techique. The steric factors is connected with pecularities of packing adsorbates molecules on the surface of micropores, if one takes into consideration the intrinsic volume of the molecules. As a result, the apparent fractal dimension ($D_a > 2$) of the surface can be introduced, if the adsorbent surface has no irregularities of the atomic scale size. This effect was shown by simulation of adsorption on the surface of the Menger sponge. Based on the analyses mentioned above, an accurate method for measuring a monolayer adsorption and surface fractal dimension was suggested.

1,4-BIS(1,2,5-TRIPHENYL-4-PYRIDIL) BENZENE AS A NOVEL HYDROPHOBIC ELECTRON RELAY FOR DIHYDROGEN EVOLUTION IN PHOTOCATALYTIC SYSTEMS ON THE BASE OF LIPID VESICLES

E.V. Efimova, S.V. Lymar, V.N. Parmon

J.Photochem.Photobiol. A: Chem., 83 (1994) 153-159.

1,4-bis(1,2,5-triphenyl-4-pyridil) benzene ("benzoviologen") is efficient lipofilic reversible electron relay, which can be used to build structurally organized molecular systems based on lipid vesicles for photocatalytic water cleavage. Benzoviologen has an advantage over the widely used conventional lipofilic viologens, since its reduced forms possess more negative reduction potentials. This promotes photostimulated transmembrane electron transfer and catalytic water reduction at neutral or even slightly basic pH. The kinetic properties of benzoviologen and its capacity to produce one- and two-electron-reduced forms were studied. The ability to couple vectorial transmembrane electron phototransfer with dihydrogen evolution from water over a dispersed Pd catalyst was proven experimentally.

PARTIAL OXIDATION OF ETHANE BY *IN SITU* GENERATED H₂O₂

F. Frusteri*, E.N. Savinov, A. Parmaliana*, E.R. Savinova, V.N. Parmon, N. Giordano *. (*Institute CNR-Transformation & Storage of Energy, Messina, Italy)

Catalysis Lett. 27 (1994) 355-360.

Selective partial oxidation of ethane to ethanol and acetaldehyde by *in situ* generated H_2O_2 has been achieved under cathodic current passing through a carbon supported Nafion-H catalytic membrane. A correlation between H_2O_2 generation rate and reaction rate been found. QUANTUM-CHEMICAL STUDY OF THE FOUR-ELECTRON CATALYTIC OXIDATION OF WATER TO DIOXYGEN IN THE PRESENCE OF DINUCLEAR AND TETRANUCLEAR HYDROXIDE COMPLEXES OF COBALT(III) AND IRON(III): INTERMEDIATES OF THE CATALYTIC CYCLE AND THEIR RELATIVE ENERGIES

M.J. Filatov, G.L. Elizarova, O.V. Gerasimov, G.M.Zhidomirov, V.N. Parmon

J. Molec. Cat., 91 (1994) 71-82.

The quantum-chemical calculations have been performed to elucidate possible intermediates and their relative energies in the closed cycle of catalytic oxidation of water to dioxygen by one-electron oxidants. Di- and tetranuclear hydroxocomplexes of Co(III) and Fe(III) served as the simplest prototypes of artificial catalysts for the reaction under study. The predicted intermediates of the consecutive one-electron oxidation of the reaction site accompanied by its deprotonation appear to be analogs of well-known chemical structures of the type of transition metal complexes with dioxygen ligands. It is found that during the process only one metal ion experiences the redox transformations changing its valence state from IV to II, while the second metal ion serves mostly to stabilize the intermediates resulting from the oxidized water molecule. Thus, it confirms the well-known hypothesis on the at least dinuclear nature of the "oxygen evolving reaction centre". Release of dioxygen molecule occurs most probably after the third oxidation of the initial form of the reaction site. The calculated energies of intermediates participating in the catalytic cycle are in a reasonable agreement with available experimental data.

POLYHEDRAL SILSESQUIOXANES AS PRECURSORS OF TAILOR-MADE HETEROGENEOUS CATALYST CENTRES. I. WATER OXIDATION

V.L. Kuznetsov, G.L. Elizarova, L.G. Matvienko, I.G. Lantyukhova, V.N. Kolomiichuk, A.A. Zhdanov, O.I. Shchegolikhina

> J.Organometallic Chemistry, 475 (1994) 65-72.

Fe-, Ni-, Cu- and Mn-polyhedral oligometallasilsesquioxanes containing $(PhSiO_{1,5})_{12}(MO)_nL$ fragments (where L=ROH, H₂O; n=6 for Fe, Ni, Mn and n=4 for Cu; Ni₄Fe₂- and Ni₄Cu₂-complexes were also used) have been used for the preparation of heterogeneous catalysts to investigate the influence of structural factors on the catalytic properties of the hydroxides of these metals. SAXS have been used for the characterization of the distribution of complexes associated in the solution and on the supports surface. It was found that the complex distribution on the carbon support (soot) is close to monomolecular. The highest O_2 yield at the oxidation of water with $Ru(bpy)_3^{3+}$ complexes has been obtained when Fe₆/C was used as the catalyst. It has been found that supports have a strong influence on the catalytic properties of supported complexes. The catalysts prepared based on the Fe₆ complexes were active than those prepared from Ni_4Fe_2 complexes, in which active Fe atoms are separated by inactive Ni atoms. This observation is very important for the mechanism developed by the authors. According to this mechanism it is necessary for the formation of O₂ to have at least two metal ions associated with each other in active centre.

REVERSE OSMOSIS FOR SEPARATION OF REACTION SOLUTIONS IN HOMOGENEOUS CATALYSIS

G.L. Semin,	Yu.S. Vetchinova,
	G.L. Semin,

J. Membrane Sci., 86 (1994) 37-45.

The possibilities of reverse osmosis in the separation of soluble homogeneous catalysts from the reaction mixture were investigated. Two environmentally important reactions were tested: (i) Nitric oxide detoxication with sulphur hydride in the presence of iron-containing phosphotungstate and (ii) Sulphide and polysulphide oxidation with of oxygen in the presence cobalt(III) tetrasulphophthalocyanine. For both reactions the reverse osmosis membranes were found to separate efficiently the catalysts from other reaction mixture components keeping the catalyst structure and activity unchanged, and thus allowing their manifold reuse in the catalytic processes.

IN SITU ELECTROCHEMICAL PROMOTION OF CATALYTIC ACTIVITY: THE CASE OF CH_4 AND CO OXIDATION ON METALLIC ELECTRODES

V.A.Sobyanin

US-Russia Workshop of Environmental Catalysis, Wilmington, Delaware, USA. Proc., 1994, p. 51.

In this report we review our current research activities on the nature of Non-Faradaic Electrochemical Modification of Catalytic Activity (NEMCA) phenomenon of the oxidation of methane and carbon monoxide over metal electrodes deposited on solid oxide electrolyte. In particular, the chain-like mechanism of catalytic reaction under the NEMCA condition as well as the prospect of applying the electro-chemical cells with solid electrolyte to exhaust emission control has been discussed.

STAGES IN THE MODIFICATION OF A SILVER SURFACE FOR CATALYSIS OF THE PARTIAL OXIDATION OF ETHYLENE. I. ACTION OF OXYGEN

V.I. Bukhtiyarov, A.I. Boronin, V.I. Savchenko

J.Catal., 150 (1994) 262.

The interaction of silver foil with oxygen within a wide range of temperatures and O_2 pressures has been studied by XPS, TPD and TPR. It has been shown that depending on the treatment conditions two adsorbed oxygen states with a different ionicity of the Ag-O bond can be formed, as well as oxygen dissolved in the silver bulk.

"Ionic" oxygen ($E_{b}(01s) = 528.4 \text{ eV}$) forms at the initial step of O_2 adsorption; its incorporation into the uppermost silver layer proceeding at T > 420 K. This state is responsible for ethylene adsorption, followed by its destruction and complete oxidation to CO₂ and H₂O. Dissolving of oxygen atoms in the silver bulk starts at T>470 K. No effect of the dissolved oxygen on the electronic and catalytic properties of the "ionic" oxygen has been revealed. The "covalent" oxygen ($E_{\rm b}(01\,{\rm s}) = 530.5\,{\rm eV}$) starts to accumulate at higher temperatures and pressures. A possible mechanism for its formation, wich includes the creation of specific defective sites on silver surface, is discussed. Though varying widely pressures and temperatures to modify clean silver foil by O₂, we failed to produce a surface active in ethylene epoxidation.

STAGES AT THE MODIFICATION OF A SILVER SURFACE FOR CATALYSIS OF THE PARTIAL OXIDATION OF ETHYLENE. II. THE REACTION ACTION OF MEDIUM

V.I. Bukhtiyarov, A.I. Boronin, I.P. Prosvirin, V.I. Savchenko

J.Catal., 150 (1994) 268.

The modification of clean silver foil by C_2H_4 + O₂ and CO+O₂ reaction mixtures has been studied by XPS, TPD and TPR. The C_2H_4 +O₂ treatment was found to activate the clean silver surface for ethylene oxide formation. This is accompanied by the formation of some surface species (carbonates, elementary carbon and adsorbed oxygen) and by dissolving of oxygen and carbon atoms in the silver bulk. Displacing ethylene in the reaction mixture by CO and comparing the silver surface composition after the action of both mixtures we see that a surface active center contains two adsorbed oxygen species with a different ionicity of the Ag-O bond. The "ionic" oxygen $(E_{h}(01s) = 528.5 \text{ eV})$ produces Ag⁺ ions as sites for ethylene adsorption, while the "covalent" one $(E_b(01s) = 530.5 \text{ eV})$ seems to react with the adsorbed ethylene to produce ethylene oxide. A possible mechanism of the "covalent" oxygen formation and the influence of various factors (surface composition, morphology, etc.) on this process are discussed.

STUDY OF REACTIVITY OF OXYGEN STATES ADSORBED AT SILVER SURFACE TOWARDS C_2H_4 BY XPS, TPD AND TPR

V.I. Bukhtiyarov, I.P. Prosvirin, R.I. Kvon

Surface Sci., 320 (1994) L47.

The reactivity of oxygen states adsorbed at surface of silver foil towards ethylene has been studied by XPS, TPD and TPR. Isotope experiments, when the "ionic" oxygen (BE(01s) = 528.4 eV) is labelled by ¹⁸O and the "covalent" oxygen (BE(01s) = 530.5 eV) - by ¹⁶O, have been carried out. Both the oxygen species were found to desorb separately. Experiment with ethylene has indicated that the "ionic" oxygen is active in a total oxidation only, while the "covalent" oxygen participates in the ethylene epoxidation.

ARXPS-BASED ANALYSIS OF DIFFERENT OXYGEN STATES ADSORBED AT SILVER FOIL

V.I. Bukhtiyarov, A.I. Boronin, O.A. Baschenko* (Inst. of General and Inorganic Chemistry RAS, Moscow, Russia)

Surf. Rev. & Lett., 1 (1994) 577.

Atomic oxygen states adsorbed on silver \circ surface have been studied by the angle-resolved XPS. All species were found to have a different structure of the adsorbed layers. Oxygen with BE(01s) = 528.4 eV ("ionic" state) incorporates into the second layer, while the layers below and above consist of practically pure silver. Oxygen atoms with BE(01s) = 530.5 eV ("covalent" state) occupy only uppermost layer with a coverage close to half a monolayer. As the oxygen coverage exceeds a monolayer for O_{ads} with BE(01s) = 529.5 eV, oxygen atoms start to incorporate into the deeper silver layers, i.e. bulk silver oxide is formed. These data indicate that ARXPS followed by a restoration of the depth concentration profile is a useful technique to analyze the adsorbate location with respect to the upper substrate layers.

FEATURES OF THE INTERACTION OF A CO+O₂ MIXTURE WITH SILVER UNDER HIGH PRESSURE

V.I. Bukhtiyarov, V.A. Kondratenko*, A.I. Boronin (*Institute of Chemistry of Natural Organic Materials, Krasnoyarsk, Russia)

Surface Sci.Lett., 293 (1993) L826-L830.

The interaction of $CO+O_2$ reaction mixtures with polycrystalline silver has been studied by XPS and TPD. When the clean surface is exposed to $CO+O_2$ mixture, CO dissociates producing carbon atoms. This process proceeds through the decomposition of surface carbonate formed during the interaction of CO_2 as a product of CO oxidation with the transient surface oxygen. The appearance of carbon atoms is accompanied by the accumulation of so-called "covalent" oxygen taking an active part in ethylene epoxidation.

SURFACE ACOUSTIC WAVE RESONANCE SPECTROSCOPY (SAWRS) AS A NOVEL TECHNIQUE TO STUDY SURFACE PHENOMENA

A.I. Boronin, R.I. Kvon, I.P. Prosvirin, V.N. Brezhnev*, V.P. Ostanin*, I.E. Serikbaev*, V.S. Tupikov*, A.N. Belyaev**

(*Institute of Nuclear Fission and Fusion, SB RAS, Novosibirsk, Russia

**Institute of Mathematics, SB RAS, Novosibirsk, Russia)

Surface & Interface Analysis, 22 (1994) 585-589.

A new method is proposed for investigating surface phenomena. It monitors the acoustic vibration modes of surface structures with a high resolution. Experimental SAWR spectra can be obtained under a narrow frequency band excitation $(\Delta\omega/\omega = 10^{-5})$ within a wide range (100 kHz - 10 MHz). The method application to study Ag(111) and Pt(100) single crystals has revealed the existence of very narrow resonance acoustic vibration modes with $\Delta\omega/\omega = 10^{-3}$ - 10^{-4} . The behaviour of these anomalous peaks is very sensitive to the surface structure and to the presence of adsorbates. SAWRS will likely develop into the potentially powerful method to study the surface processes.

HIGH-TEMPERATURE STATES OF ADSORBED OXYGEN ON Pt(100): STUDY BY XPS AND TDS

A.I. Boronin, R.I. Kvon, I.P. Prosvirin

14th Europ.Conf. on Surface Sci.- "ECOSS-14", Leipzig, Germany. Abstract, 1994, WeA054, p. 120.

Various states of oxygen adsorbed on Pt(100) have been studied with the XPS and TDS methods. Reaction mixture $\rm CO+O_2$ was found to affect significantly the state of chemisorbed reactive oxygen and the formation of inactive oxygen states. The latter are characterized by a high desorption temperature (T>1000 K). The high temperature oxygen states (HTOS) formation appears to be accompanied by the surface disordering and by the penetration of oxygen atoms into the subsurface layers. We have registered the diffusion-segregation phenomena for two HTOS with 01s binding energy BE(01s) = 529.8 eV and 531.4 eV. These states seem to be the subsurface oxygen atoms localized below the Pt(100) islands and along their boundaries respectively. The third HTOS that is characterized by BE(01s) = 532.0 eV and high thermal stability is interpreted as Pt oxide like PtO₂.

COMPARISON OF COMPOSITION OF IRIDIUM THIN FILMS OBTAINED BY CVD ON DIFFERENT SUBSTRATES

N.V. Gelfond*, I.K. Igumenov*, A.I. Boronin (*Institute of Inorganic Chemistry, SB RAS, Novosibirsk, Russia)

> Int. Conf. on Thin Films, Taiwan. Proc., 1994, p.117.

Thin iridium films were prepared by CVD via thermolysis of tris(2,4-pentanedionato)iridium(III). Deposition was performed under atmospheric pressure with hydrogen or oxygen as gas reactants. Alumina, silica, silicon and copper were used as substrates. The film composition was studied by the X-ray photoelectron spectroscopy. The investigation of iridium films deposited on alumina and silica has shown that iridium exists as a metal phase and as $IrAl_xO_y$, $IrSi_xO_y$ surface compounds in the interface region. We have observed the effect of deposition temperature on the ratio of both metal and mixed phases. For silicon substrates, the interface depth increases as compared to that of iridium films deposited on the oxide substrates. We have found copper to diffuse through iridium films and to segregate. The present study shows that the composition of iridium films strongly depends on the nature of substrates and deposition temperature.

STATE OF IRIDIUM IN Ir/Al₂O₃ CATALYSTS STUDIED BY X-RAY PHOTOELECTRON SPECTROSCOPY, SMALL-ANGLE X-RAY SCATTERING AND ELECTRON MICROSCOPY

E.N. Yurchenko*, A.I. Boronin, T.P. Gaiday* (*State Institute of Applied Chemistry, St.Petersburg, Russia)

Zh. Prikl. Khim., 67 (1994) 14-20.

Supported Ir/Al_2O_3 catalysts have been studied by a complex of physical methods allowing to determine the electron state, particles size and morphology of support. The binding energies BE(Ir4f_{7/2}) of Ir particles were found to be usually higher than that for iridium in the bulk. This effect depends on the size of particles and preparation procedure as well as on the following treatments of catalysts. The correlation of XPS results with the data of other methods allows to make a conclusion about a strong interaction of metal support in these catalysts. The supports role in the formation of iridium states is also discussed.

MECHANISM OF THE LOW-TEMPERATURE OXIDATION OF RHODIUM

A.N. Salanov, V.I. Savchenko

Kinet.Katal., 35(5), 780 (1994).

TDS and AES were used to study the interaction of O₂ with Rh(100) and polycrystalline Rh at P_{O2} = 10^{-5} - 10^{3} Pa and T = 400-600 K. The surface oxide of Rh forms at 10^{-5} - 10^{-1} Pa, while Rh₂O₃ forms at P_{O2} > 10^{-1} Pa. The film of the latter grows via the K-M mechanism of the low-temperature metal oxidation. The film growth is a function of the oxygen pressure and sample temperature as well.

Oxygen adsorbs on the Rh surface to form a saturated adsorption layer. The latter rearranges and yields a thin oxide film. Oxygen particles adsorbed on this film catch electrons tunnelling through the oxide layer and produce Rh⁺ and O⁻ particles on the metal-oxide and oxide-gas interfaces, respectively. The rate of the oxide film growth is determined by the stage of O⁻ penetration into the oxide layer. Within this layer, the particles move rapidly, reach the oxide-metal boundary and rearrange the oxide film. Rh⁺ and O⁻ particles form an electric field F, which decreases the energy barrier for the O⁻ particle penetration into the oxide. As P_{O_2} increases, the concentration of O⁻ particles on the oxide surface rises. The samples temperature increase accelerates their penetration into the oxide layer.

OXYGEN INTERACTION WITH RHODIUM AT LOW PRESSURES

A.N. Salanov, V.I. Savchenko

Surface Sci., 296 (1993) 393-399.

Oxygen adsorption and desorption on polycrystalline Rh and Rh(100) at $P_{O_2} < 10^{-5}$ Pa and 400-1600 K have been studied using TDS and AES methods. Adsorption kinetics for both samples is described by the King model taking account of the effect of both precursor state and lateral interaction on O_2 adsorption. Under desorption at low surface

coverages ($\theta < 0.3$) the adsorbed oxygen particles penetrate into metal and then diffuse back to the surface. At $\theta > 0.3$ the processes of formation/decomposition of surface oxide Rh₂O₃ take place. Adsorption and desorption data for both samples are similar. Thus the rhodium surface structure has a weak effect on these processes.

¹H AND ⁵¹V HIGH RESOLUTION SOLID STATE NUCLEAR MAGNETIC RESONANCE STUDIES OF SUPPORTED V₂O₅/TiO₂ CATALYSTS

L.G. Pinaeva, O.B. Lapina, V.M. Mastikhin[†], A.V. Nosov, B.S. Bal'zhinimaev

Journal of Molecular Catalysis 88(1994) 311-324.

¹H solid state NMR data show the existence of several types of hydroxyl groups on TiO_2 surface, depending on the surface impurities. VOCl₃ selectively interacts with these groups. According to the ⁵¹V

NMR data, the structure of vanadium complexes is determined by the type of surface hydroxyls independently of preparation method. On a clear TiO_2 surface at a low vanadium concentration two types of surface complexes with vanadium in the distorted tetrahedral environment of oxygen atoms are formed, one of them containing OH groups in the coordination sphere. At a high V content associated species with V in octahedral coordination are formed.

DYNAMIC MODEL OF SELF-OSCILLATORY EVOLUTION IN CARBON MONOXIDE OXIDATION OVER Pt(110)

A.L. Vishnevskii[†], V.I. Elokhin, M.L. Kutsovskaya

React. Kinet. Catal. Lett., 51 (1), 211-217 (1993).

According to the proposed reaction mechanism of catalytic CO oxidation on a Pt(110) surface, which has been well supported by experimental data, a kinetic model (six ODE's) was constructed accounting for the dynamics of adsorbates on the surface. This model completely reproduces the qualitative features of reaction dynamics under fixed parameters (temperature and partial pressures of reagents), i.e. induction period before the beginning of self-oscillations and further time evolution of shape, period and amplitude of selfoscillations up to the achievement of a stable limit cycle (or steady state). In addition, the model predicts the possibility of "bursting" regimes (intermittancy) of self-oscillations.

TRIGGER MECHANISM OF SELF-OSCILLATIONS AND EFFECT OF MOLECULE SELF-ORGANIZATION IN THE COURSE OF THE MONTE CARLO MODELING OF BIMOLECULAR CATALYTIC REACTION

L.V. Lutsevich*, V.I. Elokhin, S.V. Ragozinskii*, G.S. Yablonskii**

(*Computer Center SB RAS, Novosibirsk, Russia ** Touvinian Complex Department, SB RAS, Kysyl, Russia)

> J. Catal., 142 (1), 198-205 (1993).

The dynamics of processes on metal surfaces and conditions for rate oscillations taking into account the reconstruction of catalyst are investigated using the Monte Carlo technique for catalytic reaction:

 $2A + B_2 = 2AB$

following the Langmuir-Hinshelwood mechanism. We have studied the oscillatory kinetics and spatiotemporal self-organization caused by jumpwise variations in the catalytic properties of the surface. The following conditions were used. The adsorbed B₂ particles did not dissociate and did not react until A-coverage was less than the critical coverage Θ_A^{cr} . When, however, A-coverage reached their critical value, the adsorbed B₂ particles dissociated instantly into B-particles and reacted with the adjacent A-particles. It has been found that in a certain region of Y_A (a ratio of partial pressures of A and B₂ in the gas phase) the oscillatory kinetics is controlled mainly by one compact cluster of A-particles. We have established the specific mechanism of A-clusterization. We have also found that in a certain region of Y_A our stochastic system demonstrates a route to chaos which is very similar to intermittancy.

INFLUENCE OF INTERACTION PdCl₂ WITH CARBON SUPPORT ON STATE AND CATALYTIC PROPERTIES OF Pd/C CATALYSTS

P.A. Simonov, E.M. Moroz, A.L. Chuvilin, V.N. Kolomiichuk, A.I. Boronin, V.A. Likholobov

6th Intern.Symp. on Sci. Bases for the Prep. of Heterog. Catalysts, Louvain-la-Neuve, Belgium. Prepr., 1994, p. 201-210.

The influence of a substructure, texture and chemical properties of carbon supports on the proceeding of each stage of Pd/C catalyst formation was studied for one of conventional methods for the H₂PdCl₄ catalysts manufacturing involving adsorption on the support followed by drying and reduction procedures. The adsorption was found to be accompanied by the formation of mononuclear π -complexes of PdCl₂ with >C=C< fragments of the support surface. Drying step gives rise to PdCl₂ clusters that conserve coordination with these The consequence of this strong fragments. interaction and carbon matrix imperfection is that the surface of metallic particles formed at the reduction stage appears to be partially or completely blocked by carbon networks.

The dispersion and catalytic behaviour of Pd/C catalysts was found to depend on the interaction of both mono- and polynuclear catalyst precursors with the support.

EXPLOSION METHOD: SUBSTRUCTURAL PROPERTIES OF HIGHLY-DISPERSE DIAMONDS

S.V. Bogdanov, E.M. Moroz, Yu.A. Korobov

16th Conf. on Appl. Crystallography, Cieszyn, Poland, Abstracts, 1994, p. 64.

In order to obtain diamonds, trinitrotoluene, RDX or octogen explosives decomposing to release free carbon are commonly used as starting materials. Gases, liquid and solid coolants, foams serve for cooling. The conditions of detonation products cooling are responsible for the phase composition, structure and substructure of the materials synthesized.

We have determined the substructural properties of the high-disperse diamond phase obtained using the explosion energy and water as a coolant. The diamond phase composition and substructural properties were varied at drying.

Moist samples appear to have a bidisperse distribution of crystalite size: a fine fraction (m=10 Å) and a larger (m=35 Å) one. The crystallite distribution becomes monodisperse at drying. Kinetic studies have shown the diamond phase amount to increase. The crystallization of this phase follows the first order equation. The diffraction pattern shows that halo associated with the X-ray amorphous phase decreases. So, we can suggest that the X-ray amorphous phase comprises a number of carbon clusters stabilized by the solvation shell. The cluster structure contains the diamond-structure fragments. The shell removal at drying causes an oriented (accretion) growth of diamond crystallites. The diamond crystallites, having almost no microdefects, sinter to produce 25 Å crystallites. With highly active diamond clusters, the room temperature is apparently sufficient for their sintering.

STRUCTURE OF METAL-METAL OXIDE Pd-V₂O₅/Al₂O₃ CATALYST FOR COMPLETE OXIDATION OF HYDROCARBONS

M. Vassileva*,	E.M. Mor	S. Dancheva*,	
V.A. Ushakov,	A. Andreev*	(*Inst.	Kin.&Catal.,
Bulgaria)			

Appl.Catal.A: General, 112 (1994) 141-148.

Pd-V₂Q₅/Al₂O₃ catalyst system was studied by X-ray diffraction methods, chemical analysis and electron-spin resonance spectroscopy. Under the complete benzene oxidation conditions, the following phases were observed: β -Na_xV₂O₅, θ -Al_{0.33}V₂O₅ and Al_{0.07}⁺³V_{0.07}⁺⁵V_{1.86}⁺⁴O₄. An efficient delocalization of electrons between the clustered V⁺⁴ ions in these phases facilitates the electron transfer in the redox steps of catalytic oxidation.

PECULIARITIES OF NICKEL OXIDE STRUCTURE TRANSFORMATION UPON CO HYDROGENATION

O.S. Morozova* (Inst. Chem. Phys. of RAS, Moscow, Russia), G.N. Kryukova, A.V. Ziborov, L.M. Plyasova

J.Catal., 144 (1993) 50-59.

A study has been made of the effect of nickel oxide morphology on the mechanisms of structural transformation during activation in a CO/H₂ environment using in situ X-ray powder diffraction and transmission electron microscopy. It was found that in the initial reaction stage nickel oxide structure transforms in two ways: (i) reduction of NiO to Ni with the formation of Ni/NiO system; and (ii) carbidization of NiO with the development of Ni₃C/NiO catalyst. The specific phase transition has been shown to depend on the structural similarity between the crystal lattices of the parent oxide and resulting product. The obtained data revealed that interaction of NiO with CO/H2 reaction mixture is a structure sensitive reaction. The role of carbon monoxide in both topochemical processes is also discussed.

GAS CHROMATOGRAPHY TO CONTROL PURIFICATION OF INDUSTRIAL EFFLUENTS CONTAINING NITROGEN OXIDES

V.I. Zheivot, N.N. Sazonova, T.A. Nikoro, M.V. Zarodysheva, L.I. Panina, M.E. Shalayeva

Intern. Sci.-Tech. Conf. on Ecology of Chemical Productions, Severodonetsk, Ukraine. Abstracts, 1994, p. 137-138.

A gas-chromatography analysis has been designed to detect the small quantities of NO and NH_3 in the presence of large oxygen amounts. Analysis scheme is suggested.

ANTHRAQUINONES FORMATION ON ZEOLITES WITH BEA STRUCTURE

O.V. Kikhtyanin, K.G. Ione, G.P. Snytnikova, L.V. Malysheva, A.V. Toktarev, E.A. Paukshtis, R. Spichtinger*, F. Schüth*, K.K. Unger* (*Inst. Inorg.&Anal. Chem., Üniv. of Mainz, Main, Germany)

Zeolites & Related Microporous Materials: State of the Art, 1994. Studies in Surface Science & Catalysis (Eds.J.Weitkamp, H.G.Karge, H.Pfeifer, W. Holdrich), Elsevier Science B.V., 84 (1994) 1905-1912.

Until recently zeolites with BEA structure attracted an attention mainly in the field of

conversion of hydrocarbons. However, their unique physico-chemical properties let to suppose that these systems can be successfully used in reactions of organic synthesis. It is known that zeolites with BEA structure represent high-silica materials which pore structure consists of 3-D connected channels system formed with 12-membered rings with diameter of ca. 7Å. Obviously that such zeolites can be used as catalysts for synthesis of large organic molecules.

Interaction of phthalic anhydride (PhA) with aromatic hydrocarbons is an interesting object for investigation, both for science purposes and for industrial applications. Use of zeolites in this reaction is an example of acylation of aromatics on solid acid catalysts; on the other hand such a study creates possibilities for developing of more appropriate technology for production of anthraguinone compounds.

There are few references in literature concerning use of zeolites with FAU structure in this reaction. However, a detailed study on interaction of phthalic anhydride with aromatics on zeolites is not known until now. The present work contains experimental material on investigation of catalytic properties of zeolites with BEA structure in anthraquinones formation. Study of interaction of both initial reagents and reaction products with acid sites of zeolite was performed using IR technique. On the base of obtained data a mechanism of formation of reaction products is proposed.

Taking into account obtained experimental data a mechanism of an interaction of phthalic anhydride with benzene on zeolite surface can be proposed:

- 1. At reaction temperatures less that 250°C a solution of PhA in benzene can exist inside zeolite channels, at increased temperatures benzene in zeolite channels in the form of liquid film does not exist.
- 2. On zeolite surface PhA forms of H-complexes with acid OH-groups which are characterized by wide bands at 2450 and 2950 cm⁻¹.
- 3. Starting with 200°C formation of benzoylbenzoic acid (BBA) in its adsorbed state as H-complexes (bands at 1610 and 1710 cm⁻¹) is observed. Above 250°C BBA is seen to be decarboxylated, bonds at 1610, 1710 cm⁻¹ disappear.
- 4. On the base of fact of easier conversion of PhA in the presence of benzene to condensed products it should be supposed anthraquinone (An) formation at 200°C.
- 5. Reaction products, namely, An and BBA, are decarboxylated and decarbonylated easier than PhA.

OXIDATIVE DEHYDROGENATION OF LIGHT PARAFFINS IN THE PRESENCE OF SULPHUR DIOXIDE. INFLUENCE OF CATALYST TEXTURE

A.V. Demidov,	I.G. Danilova,	A.S. Ivanova,
A.A. Davydov		

2nd Tokyo Conf. on Advanced Catal. Science & Technology, Tokyo, Japan. Abstracts, (1994), p. 209.

We have studied how the origin and texture of some supports affect the active component formation, oxidative condensation products (OCP), during the oxidative dehydrogenation of propane by sulphur dioxide. The porous structure was found to play a key role in the paraffin conversion to olefin. The *in situ* formed optimum structure alters with time. Micropores are generated, causing catalyst deactivation. A comparative conversion of light paraffins to olefin by sulphur dioxide has been provided. OCP was studied by the XPS techniques.

SURFACE PROCESSES IN THE CATALYTIC OXIDATIVE COUPLING OF METHANE TO ETHANE

O. Buyevskaya, D. Wolf*, M. Baerns* (Lehrstuhl für Technische Chemie, Ruhr-Univer. Bochum, Bochum, Germany)

Recl. Trav. Chim. Pays-Bas, 113 (1994) 459-464.

Recent results on surface reaction steps in the oxidative coupling of methane (OCM) obtained from (1) transient experiments and (2) a microkinetic analysis are summarized. The interaction of methane and oxygen with MgO and Sm₂O₃ surfaces was investigated by applying H/Dand oxygen-isotope-exchange reactions. The role of short-lived adsorbed oxygen species in methane activation and product formation over MgO and Sm_2O_3 catalysts is discussed. Furthermore, elementary reaction steps and their rate constants are derived for the oxidative conversion of methane to CO_x and ethane from kinetic data for different $(CaO)_x(CeO_2)_{1-x}$ catalysts; the rate constants are related to the solid's properties, i.e. electron and O²⁻ conductivity.

TRANSIENT STUDIES ON REACTION STEPS IN THE OXIDATIVE COUPLING OF METHANE OVER CATALYTIC SURFACES OF MgO AND Sm₂O₃

O.V. Buyevskaya, M. Rothaemel*, H.W. Zanthoff*, M. Baerns* (Lehrstuhl für Technische. Chemie, Ruhr-Univer. Bochum, Bochum, Germany)

J.Catal., 146 (1994) 346-357.

Adsorption of CH₄ and O₂ as well as surface reactions of CH₄, CD₄ and CH₄-CD₄ mixtures in the absence and presence of gas-phase oxygen were studied over MgO and Sm_2O_3 in the temperature range from 373 to 1073 K applying the temporal analysis of products (TAP) reactor. Formation of CH[•]₃ radicals was observed during surface reaction of methane in the Knudsen-diffusion regime while ethane and ethylene were detected only at increasing pulse intensity, i.e., in the molecular-diffusion regime. The reactivity of surface-lattice oxygen of MgO and Sm₂O₃ was studied in the Knudsen regime with respect to the H-D exchange in methane. Surface hydroxyl groups were found to participate in this reaction, but no direct interaction of methane molecules on the catalyst surface occured. H-D exchange proceeds via a multistep mechanism involving methane-surface interaction leading to dissociative adsorption of methane. The pathways of surface-oxygen species of short lifetimes were monitored using sequential pulses of oxygen and methane having various time intervals between 0.02 and 20 s. On MgO, surface-lattice oxygen is responsible for methyl radical formation resulting in C2-hydrocarbons, while adsorbed oxygen species have very short lifetimes (< 0.1 s) on the surface and take part in the reactions of total oxidation. On Sm₂O₃, active oxygen species formed by the interaction of gaseous O_2 with the catalyst surface have lifetimes up to 20 s and are mainly responsible for methane conversion and product formation. Based on the response analysis it was assumed that direct intertaction of gas-phase methane with active oxygen surface species is the first step in the oxidative coupling of methane (OCM) over Sm_2O_3 . It was found that the type of methane activation which takes place in H-D exchange was not involved in the OCM reaction over Sm_2O_3 . The interaction of C_2H_6 , CO, and CO₂ with the surface of Sm₂O₃ was also studied. C₂H₆ was converted to C_2H_4 and CO_x ; CO was efficiently oxidized to CO₂, which was strongly adsorbed on Sm_2O_3 up to T = 1073 K.

TRANSIENT STUDIES ON OXYGEN ACTIVATION ON A Sm_2O_3 SURFACE IN THE OXIDATIVE COUPLING OF METHANE

O.V. Buyevskaya, M. Baerns* (Lehrstuhl für Technische. Chem., Ruhr-Univer. Bochum, Bochum, Germany)

Catalysis Today, 21 (1994) 301-308.

The interaction of N₂O with a Sm₂O₃ surface and the reaction of methane with surface oxygen species from N2O decomposition were studied applying the temporalanalysis-of-product (TAP) reactor. Formation of C₂ hydrocarbons depended on the concentration of adsorbed oxygen but the overall reaction was limited by the rate of N₂O decomposition which was lower than that of the dissociative adsorption of molecular oxygen under the conditions applied. It might be assumed that the fast transformation of O or O⁻ initially produced by dissociative adsorption of N2O resulted in the formation of adsorbed oxygen species similar to those formed by interaction of gas-phase oxygen with the samaria surface at low temperature (908 K). Different surface processes are suggested to be responsible for the activation of these two oxidants.

TRANSIENT STADIES ON THE ROLE OF OXYGEN ACTIVATION IN THE OXIDATIVE COUPLING OF METHANE OVER Sm_2O_3 , $\text{Sm}_2\text{O}_3/\text{MgO}$, AND MgO CATALYTIC SURFACES

O.V. Buyevskaya, R.M. Rothaemel*, H.W. Zanthoff*, M. Baerns* (Lehrstuhl für Technische. Chemie., Ruhr-Univer.Bochum, Bochum, Germany)

J.Catal., 150 (1994) 71-80.

The interaction of oxygen with catalytic surfaces of MgO, Sm2O3 and Sm2O3 (5 mol.%)/MgO and the reaction of methane with short-lived surface oxygen species over Sm2O3 were studied by transient experiments. The oxygen exchange between gas-phase ${\rm ^{18}O_2}$ and surface oxygen ${\rm ^{16}O_2}$ was investigated in the temperature range from 539 to 1035 K. The oxygenexchange activity decreased from Sm_2O_3 $(E_a = 81 \text{ kJ/mol})$ via Sm_2O_3/MgO $(E_a = 96 \text{ kJ/mol})$ to MgO ($E_a = 261$ kJ/mol). The presence of methane did not influence the exchange rate of ${}^{18}O_2$ with the surface. This indicates (a) that oxygen activation on the surface is faster than activation of methane and (b) that neither gas-phase oxygen nor nondissociated surface oxygen is involved in the reaction with methane under the reaction

conditions applied. It was shown that the surface reaction of methane with oxygen intermediates formed from gas-phase O_2 is faster than the desorption of any diatomic oxygen species. Over Sm_2O_3 , the degree of oxidative conversion of methane and the resulting product distribution are determined by the amount of surface-oxygen species formed by dissociation of gaseous O_2 on the catalyst surface. It is suggested that these active oxygen sites consist of highly reactive short-lived species (below 200 ms) and also species having longer lifetimes.

RHODIUM-CATALYZED PARTIAL OXIDATION OF METHANE TO CO AND H_2 . TRANSIENT STUDIES ON ITS MECHANISM

O.V. Buyevskaya, D. Wolf*, M. Baerns* (Lehrstuhl für Techniche. Chemie, Ruhr-Univer. Bochum, Bochum, Germany)

Catal.Lett., 29 (1994) 249-260.

The reaction of methane with surface oxygen as well as the interaction of methane/oxygen mixtures with a Rh (1 wt %)/ γ -Al₂O₃ catalyst was studied by applying the temporal-analysis-of-product (TAP) reactor. The product distribution was strongly affected by the degree of surface reduction. CO₂ is formed as a primary product via a redox mechanism with the participation of surface oxygen. The dehydrogenation of methane yielding carbon deposits on the surface occurs on reduced surface sites. The formation of CO proceeds with high selectivity (up to 96%) at 1013 K via fast reaction of surface carbon species with CO₂.

RHODIUM-CATALYZED PARTIAL OXIDATION OF METHANE TO CO AND H₂. *IN SITU* DRIFTS STUDIES ON SURFACE INTERMEDIATES

K. Walter*, O.V. Buyevskaya, D. Wolf*, M. Baerns* (Lehrstuhl für Technische. Chemie, Ruhr-Univer. Bochum, Bochum, Germany)

Catal.Lett., 29 (1994) 261-270.

Reaction steps in the oxidation of CH₄ to CO and H₂ over a Rh(1 wt %)/ γ -Al₂O₃ catalyst were studied using *in situ* DRIFTS at 973 K and 0.1 MPa. Product distribution and the resulting absorption band intensities of the respective adsorbates were strongly influenced by oxygen coverage and carbon deposits on the surface. CH₄ is dehydrogenated to carbon deposits and H_2 and is simultaneously oxidized to CO_2 and H_2O . OH surface groups in the support are involved in the CH_x conversion to CO via reforming reaction. The reaction of surface carbon with CO_2 was assumed to contribute to CO formation. Formate is a byproduct of the reaction.

AROMATIC ALKYLATION WITH LOWER OLEFINS ON CHEMICALLY MODIFIED ZEOLITES

V.N. Romannikov

Tendencies in the acidic properties of mediumpore ZSM-5 and wide-pore BETA and ZSM-12 zeolites modified with magnesium, boron and phosphorus compounds have been systematically studied using ^{15}N NMR of adsorbed N_2O , ¹H NMR MAS and IR spectroscopy of OH-groups and adsorbed CO [1-5]. The modification of H-form of the zeolites may be described by schemes 1 and 2 for the two types of strong acid centers respectively:

On one hand, this modification can decrease the concentration of both types of highly acidic centers, and on the other hand, it produces the secondary low-acidic centers.

The activity and position selectivity of the modified zeolites were studied in the alkylation of monoaromatics by ethylene [1-4]. As found, when the concentration of strong centres decreases, the conversion of aromatics also decreases, and the distribution of aromatic isomers turns from the equilibrium to primary one. Unlike ZSM-5, where para-isomer is the dominating product, whose formation is determined by steric restrictions on the bimolecular alkylation intermediate, the position selectivity of ethylation on the wide-pore BETA zeolites is kinetically controlled, and the primary product contains all three isomers (para, meta and ortho). As a consequence, the ratio of isomers depends on the ratio of factors of partial substitution rates (i.e. on the activity of o-, m- and p-positions of the aromatic ring). When the size of the substituent increases (e.g., in di-iso-propylation reaction), para-isomer becomes the primary

alkylation product on BETA and on some other wide-porous zeolites [5]. The reason is that steric restrictions hindering the formation of di-isopropylation intermediate (like in ethylation reaction on medium pore ZSM-5 zeolite) appear.

REFERENCES

- V.N.Romannikov et al., React.Kinet.Catal.Lett., 51 (1993) 109-118.
- 2. V.N.Romannikov et al., ibid p. 125-134.
- 3. V.N.Romannikov, K.G.Ione, ibid, p. 151-159.
- 4. V.N.Romannikov, K.G.Ione, J.Catal., 146 (1994) 211-217.
- 5. V.N.Romannikov et al., J.Catal., (1995), submitted for publication .

METAL PHTHALOCYANINES FIXED ONTO POLYORGANOSILOXANE MATRICES AS OXIDATION CATALYSTS FOR HS GROUPS

Yu.L. Zub*, A.B. Pechenyi*, A.A. Chuiko* (Inst. Surf. Chem., Kiev, Ukrain), N.N. Kundo

Catal. Today, 17 (1993) 31-40.

New samples were prepared by supporting the sulfo-derivatives of cobalt phthalocyanine on the surface of poly(amino,methyl)siloxane matrices as well as by their insertion into the matrix framework during the synthesis. A comparison of the catalytic activity of resulting samples in the oxidation of a sulphide solution was carried out. A study of the structure of encapsulated and fixed CoPc as well as their state after the catalytic reaction were studied by the reflectance electron spectroscopy.

THE METHOD OF SO₂ AND NO_X REMOVAL FROM WASTE GASES

Z.Pai

Ist Intern. Environ. Technology Business Action Conference, Moscow, Russia. Proc., (1994), p.384.

We suggest a new method for the SO_2 and NO_x removal from flue gases via their absorption by aqueous solutions containing phosphates and homogeneous catalyst IC-27-1. Then the solution is treated by H₂S under mild conditions.

The SLP process scheme is a closed circuit containing some contact solution. The scheme also involves the extraction of solid impurities from a gas on a filter as solid reaction products, and a liquid flow to compensate the loss.

The efficiency of SO_2 and SO_3 removal is 98-100%, while that of NO and NO_2 removal - 80-93%, despite a rather large fluctuation of SO_2 and NO_x concentration in the gas. The process produces no harmful wastes. It transforms sulphur and nitrogen containing exhausts to elemental sulphur and valuable fertilizers (ammophoska), which can be used as commercial products.

MATHEMATIC SIMULATION OF SLP-COKE PROCESS. II. STEADY-STATE REGIMES OF HYDROGEN SULPHIDE AND SULPHUR DIOXIDE CHEMISORPTION BY AMMONIUM-PHOSPHATE SOLUTIONS

A. Yermakova, Z.P. Pai, Ye.A. Ivanov, S.I. Fadeev* (Institute of Mathematics SB RAS, Novosibirsk, Russia)

Koks i Khim., 4 (1994) 19-26.

The chemistry of SO_2 and H_2S coabsorption by ammonium-phosphate buffer has been examined. A set of chemical reactions, modeling buffer interactions with gas acid components, is proposed. Kinetics, describing these reactions, are suggested. Effective constants of reaction rates are determined via the inverse problem solution with regard to both lab and pilot experimental results. Pilot experiments were performed at the Norilsk Integrated Mining-Metallurgy Plant.

Basing on a chemical model of absorbing solution, we have represented an unsteady-state model of the liquid-phase desulfurization (LCONTUR model) as a system of conventional differential equations under certain initial conditions.

We have also solved the problem on the equilibrium in a buffer (serving as initial condition for the LCONTUR model) taking into account the phosphoric acid dissociation in ammonia medium.

We studied the steady-state absorption solution under acid gas effect, basing on unsteady-state model. The steady state was found as a function of the initial buffer equilibrium composition, concentration of acid component in a gas and the time of gas and absorbent contact. A single steadystate solution was proved to exist. We have also designed efficient algorithm and software for the steady state calculation.

We have studied the influence of various technology parameters on the solution of steady state composition and recommend some optimum parameters.

We have analyzed the pilot plant (Norilsk Integrated Minin-Metallurgy Works) operation and compared experimental and calculated values of steady-state modes.

SULPHUR PRODUCTION IN THE PROCESS OF PURIFICATION AND CONVERSION OF HYDROCARBON RAW MATERIALS

Z.P. Pai, A. Yermakova, N.N. Kundo, V.A. Kirillov

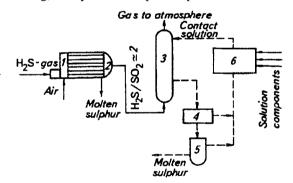
Chemistry for Sustainable Development, 2 (1), 423-425(1994) 1st Russia-Japan Joint Symp. on Petroleum, Natural Gas and Petrochemistry, Yuzhno-Sakhalinsk, Russia.

Proc., (1993) p. 142-143.

The liquid-phase purification methods accompanied by sulphur recovery appear to be feasible for the processing of the low-concentrated sulphurous exhaust gases or small volumes of concentrated sulphides.

Thus, the liquid-phase Claus process seems to be rather promising.

Chemical and technological peculiarities of SLP method (liquid-phase sulphur removal) are considered. Fig. 1 presents a general scheme for the processing of gases containing more than 20 vol.% of hydrogen sulphide and CO_2 , H_2O admixtures. The scheme comprises such important stages as heating, catalysis and sulphur separation.



CHEMICAL PROPERTIES OF LIQUID-PHASE CATALYTIC PROCESS FOR SULPHUR REMOVAL

Z.P. Pai, N.N. Kundo, V.A. Kirillov

11th Intern. Congr. on Chemical Engineering, Chemical Equipment Design and Automation, Praha, Czech Republic. Proc., B (1993) 37.

Purification of gases from SO_2 and H_2S assisted by homogeneous catalysts IC-27-1, IC-27-2, IC-27-3 and

based on the liquid phase Claus reaction has been performed at 50° C and pH = 4.6:

$$SO_2 + H_2S \rightarrow 3S + 2H_2O$$

Mechanism and kinetics of the reactions proceeding during reduction of SO_2 absorption products by hydrogen sulphide were elucidated. Analysis with marked molecules applied for the studying of Na₂SO₃ reduction in a phosphate buffer medium (pH = 5) has revealed two reactions:

$$Na_2SO_3 + 2H_2S \xrightarrow{K_1} 3S + 2NaOH + H_2O$$

$$Na_2SO_3 + S \xrightarrow{\kappa_2} Na_2S_2O_3$$

where $k_2/k_1 = 3$.

Thiosulphate reduction assisted by IC-27-1 catalyst limits the whole process. It can be described by the following kinetic equation:

$$W = K[S_2 O_3^{2^-}]^{1.5} [H_2 S]^n [H^+]^m$$

here K is the reaction rate constant: n = 1 at $P_{H_2S} < 2 \cdot 10^4$ Pa; m = 1 at pH > 5.

REDUCTION OF NITRIC OXIDE IN AQUEOUS SOLUTIONS CONTAINING S $O_3^{2^-}$ AND $S_2 O_3^{2^-}$ IONS

Z.P. Pai, S.V. Kapterev, A. Yermakova, N.N. Kundo

11th Intern. Congr. on Chemical Engineering, Chem. Equipment Design and Automation, Praha, Czeck Republic. Proc., B (1993) 38.

The mechanism of NO interaction with oxygencontaining sulphur compounds in a weakly acidic medium was investigated. The rates of NO absorption by contact solutions based on phosphate buffer and containing 0.15 M of SO_3^{2-} or $S_2O_3^{2-}$ ions differ by two orders of magnitude.

If formaldehyde is added into reaction mixture, the forming SO_3^{2-} ion is combined in a solid complex and NO is not reduced. Thus, $S_2O_3^{2-}$ ion is not involved directly into this reaction, since it serves as a donor of SO_3^{2-} ions at pH = 5.

INFLUENCE OF NITRIC ION IN NITRIC OXIDE REDUCTION BY AMMONIUM SULPHITE IN AQUEOUS SOLUTIONS

S.V. Kapterev, Z.P. Pai, N.N. Kundo

11th Intern.Congr. on Chemical Engineering, Chemical Equipment Design and Automation. Praha, Czcck Republic. Proc., B (1993) 39.

We have shown that N_2O is a product of NO reduction by oxygen-containing sulphur compounds.

The presence of induction period indicates N_2O generation to proceed through the formation of intermediates. Nitrosylsulfonates could be such intermediates. At pH = 5, they decompose with time

$$ON(SO_3)NO^- \rightarrow N_2O + SO_4^{2-}$$

The addition of NO₂⁻ ions at [NO₂⁻]/[SO₃²⁻] = 0.8 decreases significantly NO absorption, and at [NO₂⁻]/[SO₃²⁻] ≥ 1 N₂ and NO are produced. This phenomenon is most probably caused by the direct oxidation of SO₃²⁻ by NO₂⁻ ion present in the solution.

The later fact should be taken into account when new liquid phase processes of gas purification from SO_x and NO_x are designed.

KINETIC STUDY OF DIMETHYLSULPHIDE AND METHANETHIOL SYNTHESES

V.Yu. Mashkin[†]

Appl.Catal. A:General, 109 (1994) 45-61.

Kinetics of methanethiol and dimethylsulphide decomposition as well as of interaction of methanol with methanetiol and hydrogen sulphide on aluminumoxide catalysts have been studied. Some general regularities in the reaction mechanism have been revealed. This study reveals the similarites of dimethylsulphide and methanethiol synthesis. All studied reactions proceed through the methoxylation of the catalyst surface affected by methanethiol, dimethylsulphide and methanol.

In the subsequent steps CH_3O groups interact with the methanethiol or H_2S molecules activated on the basic centers producing desired products. Kinetic models for the reactions on a non-uniform catalyst surface have been proposed.

As for the majority of heterogeneous catalytic reactions proceeding on the non-uniform surfaces, the non-uniformity parameter α (the coefficient in the Bronsted-Polyani relation) attains 0.5 for the synthesis of dimethylsulphide and methanethiol. The kinetic models describe the experiment sufficiently well. They can be used to model and optimize the processes.

CONTROL OF UNSTEADY STATE OF CATALYST IN NONISOTHERMAL FLUIDIZED BED

A.A. Ivanov, S.I. Reshetnikov, E.A. Ivanov, E.M. Sadovskaya, V.P. Gaevoi

In a fluidized bed reactor catalyst particles move continuously in the field of varying composition of reagents and temperature. Under the influence of reaction mixture each particle permanently changes its properties being in unsteady state with respect to the surrounding reagents. If the characteristic time of particle diffusion along the bed is lower/comparable to the relaxation time of chemical steps of catalysis, even under steady state condition of a reactor operation, the catalyst state will be unsteady with respect to the surrounding reagents [1].

Process efficiency can be considerably increased if the reaction is performed with unsteady state of the catalyst [2,3]. Experimental study of the influence of the unsteady state of catalyst was carried out for the process of the o-xylene oxidation to phthalic anhydride [4]. It was shown that due to this phenomenon the selectivity of the process can be increased by 10-12% in a fluidized bed reactor in comparison to a fixed bed reactor.

Mathematical model taking into account the catalyst unsteady state is developed. It has been shown that selectivity of the processes of hydrocarbons partial oxidation in the fluidized bed reactor can be increased by forming the optimal temperature profile [5,6].

REFERENCES

- A.A.Ivanov in "Mechanisms of Heterogenous-Catalytic Oxidation Reactions", Institute of Catalysis, Novosibirsk (1993) 103-128.
- 2. S.I.Reshetnikov et al., Khim.Prom-st, (1993) 651-660.
- 3. S.I.Reshetnikov et al., Chem.Eng.J., (1995) accepted for publication.
- A A.Ivanov, B.S. Bal'zhinimaev in: Proc. 1-st Int. Conference on Unsteady State Processes in Catalysis, Novosibirsk, Russia, Utrecht: VSP-III (1990) 91-111.
- 5. E.A.Ivanov et al., 2nd Intern. Conf. on Unsteady-State Processes in Catalysis, St. Lous 1995, Book of Abstracts, B8.
- 6. S.I.Reshetnikov et al., ibid, Book of Abstracts, P36.

MECHANISMS OF CATALYTIC ACTIVATION OF METHANE AND ETHYLENE ON MAGNESIA SURFACE ELUCIDATED BY ISOTOPIC KINETICS

V.S. Muzykantov, A.A. Shestov, H. Ehwald* (*Inst. Appl. Chem., Berlin, Germany)

2nd Workshop Meeting on C₁-C₃ Hydrocarbons Conversion, Krasnoyarsk, Russia, Abstracts (1994).

The use of rigorous kinetic equations of redistribution of isotope molecules [1-3] allows to discriminate types of dissociation of molecules on the surface on the basis of kinetic parameters obtained from experimental data. It was shown that dissociation proceeds with formation of single atomic surface hydrogen: +. $CH_4 + 2Z = ZCH_3 + ZH$ 2. $C_2H_4 + 2Z = ZC_2H_3 + ZH$ 3. $H_2 + 2Z = 2ZH$

The reversible performance

The reversible performance of these reactions realizes the homoexchange (variants 1-3 in the table). Addition of hydrogen leads to decreasing homoexchange rates of methane and ethylene.

The surface forms ZH in these reactions are identical. This conclusion follows from the experimental results of investigation of the heteroexchange between different chemical partners (variants 4-8); CH_4 - H_2 (the result of a simultaneous performance of reactions 1 and 3), C_2H_4 - H_2 (reactions 2 and 3) and CH_4 - C_2H_4 (reactions 1 and 2). The heteroexchange rate in each of these cases is nearly equal to a quarter of the homoexchange rate (R_A/K_A in the table) of the less active partner. It means that one of four atoms of the molecule C_nH_4 is involved in an heteroexchange act (in accordance to reactions 1 and 2).

Table

Rates of homoexchange (K) and heteroexchange (R) of methane, ethylene and dihydrogen on magnesium oxide $(P_A = P_b = 33.3 \text{ Pa}, T = 295 \text{ and } 688 \text{ K})$

	Isotopic v	ariant						
N o	Exchanging gas	Exchange partner	$K_{a} \cdot 10^{10}$ molec sec cm ²		R _a / K _a	ⁿ A	E _A (kJ)	
	А	В	295K	688K				
l	H ₂ +D ₂		13	>100	-	1	-	
2	CH_4+CD_4	-	<<0.1	1.8	-	1	85	
3	C ₂ H ₄ +C ₂ D ₄	-	1.5	>100	-	I	17	
4	$H_{2}+D_{2}$	с ₂ н ₄	9	>100	<<	ł	-	
5	CH ₄ +CD ₄	D ₂	<<0.1	1.7	0.24	I	~90	
6	$C_2H_4+C_2D_4$	D ₂	0.5	>100	0.23	I	19	
7	CH ₄ +CD ₄	C ₂ D ₄	<<0.1	1.4	0.27	-	-	
8	$C_2D_4+C_2D_4$	CD ₄	~1	>100	<<।	-	-	

REFERENCES

- V.S.Muzykantov, A.A.Shestov, React. Kinet. Catal. Lett., 32 (1986) 307.
- V.S.Muzykantov, A.A.Shestov, React. Kinet. Catal. Lett., 33 (1987) 197.
- H.Ehwald, A.A.Shestov, V.S.Muzykantov, Catal. Lett.. 25 (1994) 149.

DEEP OXIDATION OF HYDROGEN AND HYDROCARBON GASES ON CATALYTIC HEAT RELEASING ELEMENTS

V.A. Kirillov, N.A. Kuzin, V.A. Kuzinin, A.V. Kulikov, A.B. Shigarov

Zh. Khim. Prom., 5 (1994) 56-60.

We suggest a mathematical model and procedure for calculating the oxidation of hydrogen and hydrocarbon containing gases on catalytic heatgenerating elements. Using numerical calculations, we have analyzed various schemes of heat recuperation in order to increase its efficiency. The effect of supported catalyst layer thickness on the temperature profile along the element length was studied. We also compare our calculations with experimental data.

LIQUID DISTRIBUTION IN THE TRICKLE BED REACTOR

V.A. Kirillov, V.M. Khanayev

European Symp. on Catal. in Multiphase Reactors, Lyon, France. Proceed., (1994) 121-125.

We present our experimental data on the effect of phase flow rates, bed loading, start-up conditions, particle wettability and distributor type on the liquid distribution in the gas and liquid downflow through the trickle bed.

EXPERIMENTAL STUDY AND MATHEMATICAL MODELING OF KINETICS OF ETHYLENE POLYMERIZATION ON SUPPORTED TI-Mg CATALYSTS

V.B. Skomorokhov, V.A. Zakharov, V.A. Kirillov, S.A. Sergeev

Kinet. Katal., 35 (1994) 464-471.

We present kinetic data on ethylene polymerization over highly active supported Ti-Mg catalysts of various particle size doped by electrondonor modifiers that provide kinetic curves of different shape.

We suggest a mathematical model of polymerization process and a kinetic scheme of

active sites formation and deactivation. The scheme accounts for the monomer diffusion in a polymer particle.

A correlation of experimental and modeling data have enabled us to obtain the parameters and constants of individual polymerization stages.

DECOMPOSITION OF LIQUID HYDRAZINE IN REACTOR WITH FIXED CATALYST BED: MODELING

V.M. Khanayev, N.A. Kuzin, V.A. Kuzmin

Europ. Symp. on Catalysis in Multiphase Reactors, Lyon, France. Proceed., (1994) p. 131-132.

In order to build physical and mathematical models, hydrazine was decomposed on catalyst short layers. The catalyst temperature, reaction stoichiometry, and hydrazine transformation degree were measured regarding the layer length. Experimental data were described using a threetemperature mathematical model of hydrazine decomposition in the reactor.

Numerical calculations with the model and experimental data have shown that at first diffusion transfer from the gas phase to the catalyst surface is the limiting factor, then the rate of liquid hydrazine evaporation starts to limit the process over reactor length. The difference in the temperatures of gas and liquid phases in the reactor makes reactor part, where the two-phase flow occurs, longer than that calculated with regard to equilibrium between vapour-gas and liquid phase. The liquid phase temperature does not exceed the diffusion temperature, which depends on the pressure and cannot be lower than the self-heating point of the -gas-liquid mixture in the exothermal reaction.

WETTING EFFICIENCY OF THE CATALYST PARTICLE

V.A. Kirillov, D.A. Akimov

Europ. Symp. on Catalysis in Multiphase Reactors, Lyon, France. Proceed., (1994) pr. 51-52.

It is possible to determine three main groups of parameters controlling the wetting efficiency. f_w

First, f_w is mainly controlled by hydrodynamic factors. Among them are the hydrodynamic regimes of phase flow, mass flow rate on each phase, physical properties of liquids, conditions of liquid spread over the surface and pores impregnation with a liquid.

Second, the catalyst particles are sufficiently overheated. In this case only thermodynamic factors are important. The physical process maturing is similar to phenomenon when the liquid drops interact with a heated surface. Therefore, the wetted surface fraction is a mean value and is determined by the ratio of time spent by the liquid on the heated surface t_2 and sum t_1+t_2 , where t_1 is the time spent by the particle in the non-wetted regime.

Third, f_w is controlled by chemical factors. This occurs if phase transformations accompany reaction process.

Here we suggest some theoretical approaches and present experimental data on f_w determining.

ORIGIN OF AGGLOMERATES OBSERVED IN HIGH RESOLUTION TRANSMISSION ELECTRON MICROSCOPY (HRTEM) MICROGRAPHS OF A CATALYST CONTAINING PLATINUM (II) COMPLEXES ANCHORED ON PHOSPHINATED SiO₂: COMPUTER SIMULATION OF HRTEM IMAGES

A.L. Chuvilin, B.L. Moroz and V.A. Likholobov

J.Mol.Catal., 87 (1994) 231-242.

Computer simulation has been applied to interprete "spots on stem" images observed in the HRTEM micrographs of a catalyst containing PdCl₂ complexes anchored on phosphinated silica. Molecular models of isolated molecules P_2 or $\mathbf{P_2}$ ·PtCl₂ ($\mathbf{P_2}$ =diphosphine ligand covalently attached to the amorphous SiO₂ layer), aggregates ("islands") of anchored Pt(II) complexes, $[\mathbf{P}_2 \cdot \mathbf{PtCl}_2]_n$ (n=2-5), and metal clusters \mathbf{Pt}_1 (n=1-20) attached to the SiO₂ surface via a graphite "stem" were constructed. Multislice programs were used to simulate the HRTEM images of these models. The comparison of real images obtained using a JEM-100CX microscope with those simulated for various shows that experimental models HRTEM micrographs exhibit Pt_n metal clusters on graphite "stems". These objects appear to be the products of decomposition of initial $[\mathbf{P}_2 \cdot PtCl_2]_n$ "islands" under the electron beam. The results emphasize the necessity of computer simulation for a correct interpreting of HRTEM images, especially when the objects are sensitive to the heating effects of the electron beam.

INFLUENCE OF AN INTERACTION OF PdCl₂ WITH CARBON SUPPORT ON STATE AND-CATALYTIC PROPERTIES OF PD/C CATALYSTS

P.A. Simonov, E.M. Moroz, A.L. Chuvilin, V.N. Kolomiichuk, A.I. Boronin and V.A. Łikholobov

8th International Symposium on Scientific Bases for the Preparation of Heterogeneous Catalysts, Louvain-la-Neuve, Belgium. Prepr., (1994) 3.

We have studied how the structure, texture and chemical properties of carbon supports affect each stage of Pd/C catalyst formation in a conventional procedure of catalyst production involving the H₂PdCl₄ supporting followed by drying and reduction. Adsorption was found to be accompanied by the formation of mononuclear π -complexes of PdCl₂ with the >C=C< fragments of support surface. Drying gives rise to PdCl₂ clusters that retain in the coordination with these fragments. The consequence of this strong interaction and carbon matrix imperfection is that the surface of metal particles formed during the reduction stage appears to be partially or completely blocked by the carbon networks.

The dispersion and catalytic behaviour of Pd/C catalysts was found to depend on the interaction of both mono- and polynuclear catalyst precursors with the support.

STUDY OF SURFACE STRUCTURE OF CATALYTIC CARBON FILAMENTS BY SECONDARY ION MASS SPECTROSCOPY

V.P. Ivanov, V.B. Fenelonov, L.B. Avdeeva, O.V. Goncharova

React. Kinet. Catal. Lett., 53 (1994) 197-203.

Catalytic carbon filaments (CCF) produced by decomposition of methane on nickel catalysts consist of graphite basal planes packed in files with an interplanar spacing of $d_{002} = 0.340$ -0.34 nm. Separate layers of a pack differ slightly in size and so the external (accessible) surface of a filament has microdefects with the width equal to d_{002} or its multiples. The structure of accessible filament surface determines the special adsorption properties of CCF.

The structure of surface layers of CCF was studied using surface etching with argon ions and registration of displaced secondary ions by a massspectrometer (SIMS method). It was determined qualitatively the thickness of defect surface layers accessible for adsorption. The defect layer of sample CCF-1. (with the graphite layers inclined towards the filament axis) is 3-4 nm and thicker by a factor of 1.5 than that of CCF-2 (with the graphite layers perpendicular towards filament axis). Perhaps, CCF-1 has more surface defects.

STRUCTURE AND TEXTURE OF A CATALYTIC FILAMENTOUS CARBON: A NEW CARBON SORBENT

L.B. Avdeeva, O.V. Goncharova, E.M. Moroz, V.B. Fenelonov

4th Intern. Symp. on Adsorption and Liquid Chromatography of Macromolecules. Omsk, Russia. Proceed., (1994) p. 34.

Catalytic filamentous carbon (CFC) is produced via decomposition of saturated hydrocarbons C_1 - C_4 over high loaded nickel catalysts at 475-575°C. CFC is a graphite-like carbon, whose graphite layers are formed due to the epitaxial growth of carbon on a metal particle.

We have studied the porosity, surface value and the degree of graphitization (disordering) of two CFC modifications as the functions of the composition and structure of nickel particles, the sites of the CFC filament formation, as well as of the decomposed feedstock nature and conditions of its decomposition.

We have found that various CFC have a monosize porous texture, pore diameter varies from 11 to 19 nm, regardless the catalyst or hydrocarbon type, conditions of CFC preparation. Meanwhile, the average pore volume varies within $0.3-0.7 \text{ cm}^3/\text{g}$. The surface is 100-300 m²/g. However, the position and density of carbon layer packed files (packs) of different CFC are not the same. An interplanar spacing (d₀₀₂) varies within 0.341-0.347 nm; while the turning angle of graphite layers to the filament axis varies from 10 to 90°.

Defects in the graphite layers files along the width and length of a fibre were detected by XPS. SIMS, EM methods. Such defects provide an inhomogeneous surface of fibres on the atomic level. We suggest that micropores (1 nm long) exist on the surface of CFC. We think that the adsorption of organic molecules followes the intercalation model, since during hydrocarbons adsorption, the interplanar spacing of CFC increases and the degree of a three-dimensional ordering decreases.

ALUMINA SUPPORTED SULPHIDE CATALYSTS. I. HYDROGENOLYSIS OF THIOPHENE

A.N. Startsev, S.A. Shkuropat, E.N. Bogdanets

Kinet. Katal., 35 (1994) 282-287.

A series of γ -Al₂O₃-supported sulphide (Ni-Mo) and (Co-Mo) catalysts were prepared via 2 methods: 1) by successive anchoring of metal complexes of molybdenum and then of nickel or cobalt; 2) by the traditional method of impregnation by the incipient wetness technique with the aqueous solution of molybdenum and nickel (cobalt) salts. The catalysts of the metalcomplex origin are more active in the thiophene hydrogenolysis than the impregnated ones, though in both cases identical kinetic regularities of this reaction were observed. The difference in the activity is supposed to be caused by the heterogeneous composition of the surface species in the impregnated catalysts.

ALUMINA SUPPORTED SULPHIDE CATALYSTS. II. HIGH RESOLUTION ELECTRON MICRSCOPY DATA

A.N. Startsev, V.I. Zaikovskii

Kinet. Katal., 35 (1994) 288-291.

The surface morphology of the γ -alumina supported sulphide (Ni, Mo) and (Co, Mo) catalysts are studied by the high resolution transmission electron microscopy (HRTEM). The catalysts were prepared by metal complexes anchoring or by traditional impregnation method. The active component of these catalysts appears to crystallize in the structures that are typical for the sulphide particles in the Mo/Al₂O₃ catalysts. The single slabs of active component join to the support surface through the edge or basal plane. Reasons of stabilization of high dispersion of sulphide species are discussed in terms of the lack upon of their epitaxial interaction with a support. A higher activity of catalysts; derived from the metal complexes, against that of impregnated catalysts, is supposed to be due to a higher dispersion and a more homogeneous composition of the surface species.

ALUMINA SUPPORTED SULPHIDE CATALYSTS. III. NPS DATA.

A.N. Startsev, A.V. Kalinkin

Kinet. Katal.. 35 (1994) 292-295.

Electron state of metals, included into the composition of the active component of sulphide (Ni, Mo)/Al₂O₃ and (Co, Mo)/Al₂O₃ catalysts prepared both with use of metal complexes and by the traditional method of impregnation, has been studied. The binding energy (BE) of electrons on the Ni2p_{3/2} and Co2p_{3/2} levels in bimetal catalysts appears to be higher in comparison to highly dispersed Ni or Co sulphides. This BE increase is ascribed to the decrease of electron density on Ni and Co ions as a new chemical compound forms, i.e., a sulphide bimetallic species (SBMS). In the sulphide catalysts prepared by impregnation, a portion of Ni and Co atoms stays in the oxygen environment.

ALUMINA SUPPORTED SULPHIDE CATALYSTS. IV. Mo K-EDGE EXAFS OF MOLYBDENUM CATALYSTS

A.N. Startsev, D.I. Kochubey

Kinet. Katal., 35 (1994) 591-600.

Models mimicking the structure of a MoS single slab up to 25 Å in size are presented. The models base on the principle of electroneutrality of $(MoS_2)x$ macromolecule provided for that all the valence bonds on the edges of the single slab are saturated, and the MoS stoichiometry does not change. The coordination numbers of Mo to Mo and of Mo to S depending on the form and size of MoS single slab and on its orientation to alumina surface (parallel or perpendicular) are analyzed. The EXAFS data can be explained, if we assume that peripheral (terminal) Mo or S atoms do not show in the EXAFS spectra due to essential Debye-Waller factor. ALUMINA SUPPORTED SULPHIDE CATALYSTS. V. INFLUENCE OF P AND F ON ATOMIC CATALYTIC ACTIVITY OF SULPHIDE HDS CATALYSTS

A.N. Startsev, O.V. Klimov, V.A. Kalinkin, V.M. Mastichin[†]

Kinet. Katal., 35 (1994) 601-607.

The effect of P and F additives on the properties of sulphide hydrodesulfurization catalysts was studied. The catalysts were prepared via the "surface assembly" of the direct active component precursor. F and P do not hinder the surface assembly of Ni-Mo surface species. The activity of promoted sulphide catalysts (both mono- and bimetal) is only slightly higher than that of nonpromoted ones, but this is true only at 300 °C. The MAS NMR spectra of P and the XPS data show that additives chemically interact with the active component thus decreasing the activation energy of thiophene hydrogenolysis. This phenomenon is explained in the frame of concerted mechanism.

SYNTHESIS, PROPERTIES AND STRUCTURE OF BINUCLEAR ANION "Mo(V) HYDROXIDE", $|Mo_2O_4(OH)_4(H_2O)_2|^2$ -

A.N. Startsev, O.V. Klimov, S.A. Shkuropat, M.A. Fedotov, S.P. Degtyarev, D.I. Kochubey

Polyhedron, 13 (1994) 505-512.

The structure of "molybdenum(V) hydroxide" has been determined. The complex was obtained via the MoO_4^{2-} molybdate anion reduction with hydrazine-hydrate in aqueous solution. This compound is assumed to have formula $(N_{2}H_{5})_{2}[Mo_{2}(\mu-O)_{2}O_{2}(OH)_{4}(H_{2}O)_{2}],$ dihydrazonium [di-µ-oxo-bis-(aquadihydroxooxomolybdate(V)]. The product structure is similar to that obtained at MoO_1^{2} reduction with NaBH₄ and at (NH_J)₂MoOCl₅ hydrolysis. At Mo(V) hydroxide dissolving in oxalic or tartaric acid solutions the diamagnetic complexes are produced and characterized by means of IR. NMR and EXAFS spectroscopy.

FTIR STUDIES OF CO CHEMISORPTION AND REACTIVITY ON Ph/SiO₂ CATALYSTS PROMOTED BY NIOBIUM OXIDE

O.A. Alekseev, T. Beutel, E.A. Paukshtis, Yu.A. Ryndin, V.A. Likholobov, H. Knozinger

J.Molec.Catal., 92 (1994) 217-233.

The aim of the present work is to study the influence of Nb^{n+} ions on the chemisorption of CO on Rh/SiO_2 catalysts by means of FTIR spectroscopy. Attempts have been made to produce catalysts with maximum possible dispersion of the rhodium particles and to achieve an intimate contact with niobium ions. For this purpose, the $(Rh+Nb)/SiO_2$ catalysts were prepared by the so-called "surface assembling" method using organometallic precursors.

(Rh+Nb)/SiO₂ catalysts were obtained by anchoring the nanometer Rh particles on surface low-valent Nbⁿ⁺ ions. These materials exhibit the following specific features compared to Rh/SiO₂: low coverage of Rh surface by chemisorbed hydrogen and carbon oxide; high-frequency shift of linear CO absorption band and appearance of two absorption bands of a C and O bonded CO at 1704 and 1652 cm⁻¹. On exposure to H₂, the stability of surface carbonyls increases in the sequence: Rh-CO-Nbⁿ⁺<Rh-CO <Rh₂(CO)<Rh+(CO)₂.

C- and O-bonded CO on $(Rh+Nb)/SiO_2$ catalysts appears to be the least stable when exposed to hydrogen. For the possible function of C- and O-bonded CO in syngas conversion on promoted Rh, it was suggested:

(1) to decrease the activation energy of CO dissociation with subsequent formation of CH_x fragments inserting in the growing hydrocarbon chains;

(2) to facilitate CO insertion into the CH_3 -Rh bond yielding the acetyl intermediate CH_3CO for the production of acetaldehyde and ethanol;

(3) to increase the rate of hydrogen atom addition to chemisorbed CO, resulting in generation of formyl species which are the precursors for methanol synthesis.

OXIDATION OF 2-METHYL-1-NAPHTHOL TO 2-METHYL-1,4-NAPHTHOQUINONE (VITAMIN K₃) VIA PHASE TRANSFER CATALYSIS IN PRESENCE OF V-Mo-P HETEROPOLYACIDS

K.I. Matveev, E.G. Zhizhina, V.F. Odyakov, V.N. Parmon

Izv. Akad.Nauk, ser.Khim., 7 (1994) 1208-1211.

 $H_{3+n}HV_nMo_{12-n}O_{40}$ heteropoly acids (HPA-n) and their acid salts are efficient catalysts for the 2methyl-1-naphthol (I) oxidation to 2-methyl-1,4naphthoquinone (MN). HPA-n are reversible oxidizers and oxidize I with the help of the water molecule oxygen. The reduced forms of HPA-n are regenerated by dioxygen to produce initial oxidized forms of HPA-n-s used repeatedly to oxidize I. A two-phase system allows to achieve the highest selectivity of oxidation of I. In this system the catalyst is in the aqueous phase while the substrate and reaction products are in the organic phase. This provides easier catalyst separation from reaction products.

The rate and selectivity of oxidation of I depends on the HPA-n oxidation potential. The latter depends on the number of V atoms in a HPA-n molecule. As n increases, the rate of I oxidation increases, while the selectivity decreases.

Considering the composition of reaction products and the oxidation kinetics peculiarities we suggest a new mechanism for oxidation of I in the presence of HPA-n. For the best HPA-n samples, the yield of vitamin K_3 is 85%.

BINDING ENERGY OF OXYGEN IN P-Mo HETEROPOLYACID AND POTASSIUM SALT

V.M. Bondareva, T.V. Andrushkevich, Yu.D. Pankratiev

React.Kinet.Catal.Lett., 49(1), 103-110(1993)

Calorimetric measurements of oxygen binding energy in of P-Mo heteropolyacid the Keggin structure and its potassium salts have been carried out. The behaviour of acid and its salts appear to behave differently in reduction and further reoxidation processes

REDOX MECHANISM OF ACROLEIN OXIDATION OVER THE PRODUCT OF MOLYBDOPHOSPHORIC HETEROPOLYACID THERMOLYSIS: PM012O38.5

T.V. Andrushkevich, V.M. Bondareva, G.Ya. Popova, Yu.D. Pankratiev

React.Kinet.Catal.Lett., 52 (1), 73-80 (1994).

Redox mechanism of oxygen insertion into acrolein during its oxidation by molecular oxygen on $PMo_{12}O_{38.5}$ catalyst has been studied. The latter is the product of thermolysis of the series 12 molybdophosphoric heteropolyacid. The heat of oxygen adsorption on the catalyst surface was measured by calorimetry as a function of catalyst reduction by carbon oxide. The value amounted to 72.5±2.5 kcal/mol O_2 and did not depend on the reduction degree, which was about 3.5 oxygen monolayers.

MECHANISM OF OXYGEN INSERTION INTO THE PRODUCTS OF ACROLEIN OXIDATION ON $H_3PMo_{12}O_{40}$ and $K_3PMo_{12}O_{40}$

G.Ya. Popova, T.V. Andrushkevich, V.M. Bondareva, I.I. Zakharov

Kinet.Katal., 35 (1), 91-95 (1994).

Mechanism of oxygen insertion into the products of acrolein oxidation on $H_3PMo_{12}O_{40}$ and $K_3PMo_{12}O_{40}$ has been studied. Acrylic acid and carbon oxides appear to form via the redox mechanism. Higher rates of acrylic acid formation on the reduced heteropoly compounds are determined by the different mechanisms of acrolein activation on the oxidized and reduced surfaces.

HETEROGENEOUS OXIDATION OF ACROLEIN TO ACRYLIC ACID: FROM MECHANISM TO PROCESS

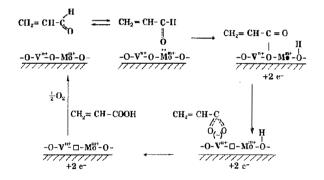
T.V. Andrushkevich

Khim. Prom-st, 4 (1994) 9-21, Russian Chem. Industry, 26 (1994) 9-21.

We have described the design process for acrolein oxidation stage of a two-step oxidation of propylene to acrylic acid. Our work involved catalyst matching, active component studies, research on reaction mechanism and kinetics, mathematical process modeling for the fluidized- and fixed catalyst bed reactors, and at least, pilot process tests of the reaction.

According to the study of acrolein oxidation by Co-Mo-, P-Mo-, V-Sb- and V-Mo oxide systems, the latter is the most efficient in the acrylic acid formation. VMo_3O_{11+x} compound, produced under mild reduction conditions, is the active component of this system [1]. The key features of the system are: > 98% of vanadium are reduced to the four-valent state, a loose-layered structure allowing an easy introduction of admixutres in various concentrations, phase composition being preserved. Basing on this compound, we have obtained the modified catalysts of various chemical compound [2,3].

Acrylic acid forms on such catalysts via the redox mechanism [4] involving lattice oxygen (adsorption heat $q_{O2} = 60-62 \text{ kcal/mol}^{-1}$) [5], and stepwise transformation of weakly bonded (q=18-20 kcal/mol) intermediate complexes [6,7]:



The products of deep oxidation yield from the strongly bonded surface complexes via the associative mechanism.

Kinetic equations corresponding to the mechanism [8] are:

$$r_{aa} = \frac{k_1 P_a (1 + k_2 P_{H_2O})}{1 + k_3 P_a + k_2 P_{H_2O} + k_4 P_a P_{H_2O} + k_5 P_a / P_{O_2} + k_6 P_a P_{H_2O} / P_{O_2}}$$
$$k_1 P_a + k_8 P_{aa}$$

$$r_{deep} = \frac{1}{1 + k_9 P_a / P_{O_2} + k_{10} P_{aa} / P_{O_2}}$$

where r_{aa} is the rate of acrylic acid formation; r_{deep} is the rate of formation of deep oxidation products (CO, CO₂); P_a , P_{aa} , P_{H_2O} , P_{O_2} are the partial pressures of acrolein, acrolein acid, steam vapor and oxygen.

Two process versions were tested in pilot installations equipped either with fluidized- or fixed catalyst bed reactors. The following Table comprises the catalysts, calculated and experimental yields of acrylic acid:

Reactor type	catalyst features			-	ic aicd d, %
	granule shape	size, mm	surface, m²/g	calcu- lated	experi- mental
fluidized bed, d=100 mm, h= 3.8 m	sphere	0.2-0.5	120	93	92-94
fixed bed: tube d=32mm, h= 4.0 m	cylinder	4x4	7 0	95.	94.5

Our experimental data indicate that the yields of acrylic acid in the fixed- and fluidized catalyst beds are very close, if the reaction proceeds in each layer under the optimum regime.

REFERENCES

- T.V.Andrushkevich, T.G. Kuznetsova, Kinet.Katal., 27 (1986) 663.
- Auth.Certificate № 517320, Otkrytiya, Izobr., vol. 22 (1976).
- A uth. Certificate № 858916, Otkrytiya, Izobr., vol. 32 (1981).
- 4. G.Ya.Popova, T.V.Andrushkevich, G.A. Metalkova, React. Kinet. Catal. Lett., 12 (1979) 469.
- 5. V.M. Bondareva, T.V. Andrushkevich, Yu.D. Pankratiev, ibid, 32 (1986) 387.
- G.Ya.Popova, A.A. Davydov, I.I.Zakharov, T.V. Andrushkevich, Kinet.Katal., 23 (1982) 692.
- G.Ya.Popova, T.V.Andrushkevich, V.D.Meshchyeryakov, A.A.Davydov, Kinet.Katal., 31 (1990) 408.
- E.M.Erenburg, T.V.Andrushkevich, V.N. Bibin, Kinet.Katal., 20 (1979) 680.

OXIDATIVE HYDROXYLATION USING DINITROGEN MONOXIDE: A POSSIBLE ROUTE FOR ORGANIC SYNTHESIS OVER ZEOLITES

G.I. Panov, A.S. Kharitonov, V.I. Sobolev

Appl.Catal. A: General, 98 (1993) 1-20.

The use of zeolites as catalysts for selective oxidation reactions has been reviewed. Particular attention has been paid to recent studies of a gasphase oxidative hydroxylation of aromatics by dinitrogen monoxide (N₂O). The best results were obtained for the oxidation of benzene to phenol over Fe-containing ZSM-5 zeolites. It proceeds with nearly 100% selectivity at 25-30% benzene conversion. Further progress in this promising direction, i.e. direct hydroxylation of aromatics, can provide new efficient technologies in organic synthesis. Peculiarities of dinitrogen monoxide as an oxidant and the reaction mechanism are discussed.

ON THE ORIGIN OF HIGH EFFICIENCY OF ZSM-5 ZEOLITES IN OXIDATIVE HYDROXYLATION OF AROMATICS WITH $\rm N_2O$

G.I. Panov, V.I. Sobolev, A.S. Kharitonov, E.A. Paukshtis

Catalysis in Organic Reactions, Marcel Dekker, Inc., N.-Y., (1994) 525-530.

Oxidation of benzene with α -oxygen form produced by N₂O decomposition over FeZSM-5 zeolite surface has been studied using IR spectroscopy and chromatography. The reaction has been shown to proceed at room temperature producing phenol with a nearly stoichiometric yield. This explains the unique catalytic properties of pentasil-type zeolites in a one-step hydroxylation of aromatics by N₂O.

SILYLATION EFFECT ON THE CATALYTIC PROPERTIES OF FeZSM-11 IN BENZENE OXIDATION TO PHENOL

L.V. Piryutko, O.O. Parenago^{*}, E.V. Lunina^{*} (Moscow State Univer., Moscow, Russia), A.S. Kharitonov, L.G. Okkel, G.I. Panov

React.Kinet.Catal.Lett., 52(2), 275-283(1994).

The outer surface of the FeZSM-11 zeolite was selectively silylated without affecting the inner system of its channels. SiO_2 deposition suppressed both the acidity and catalytic activity of the outer surface in mesitylene isomerization. Neither zeolite activity, nor its stability in benzene oxidation to phenol by N₂O have changed upon silylation. This fact gives evidence that the latter reaction proceeds primarily within the zeolite channels.

FORMATION OF Zn-Co CATALYSTS OF A SPINEL STRUCTURE

G.G. Volkova, T.M. Yurieva, G.N. Kustova, L.M. Plyasova, G.V. Kharlamov, G.S. Litvak, V.F. Anufrienko

Zh. Prikl. Khim., 67 (1994) 779-784.

Genesis of Zn-Co oxide catalysts has been studied using XRD, TA, IR and UV-VIS-DR methods. If Co : Zn = 2:1, a defect spinel, consisting of OH⁻ and (H₃O)⁺ groups at 100-650°C, is formed. This spinel is a solid solution of two valent zinc cations in cobalt-zinc cobaltite. At 700°C, impurity groups are removed, Zn-Co spinel decomposes to ZnO and a spinel containing less zinc cations. We failed to obtain the stochiometric spinel $ZnCo_2O_4$ of a "normal" cation distribution over crystallographic positions by a coprecipitation and subsequent calcination.

THE CHARACTER OF THE INTERACTION BETWEEN HYDROGEN AND COPPER-CONTAINING OXIDE CATALYSTS. II. REACTIONS OF COPPER CHROMITE, REDUCED BY HYDROGEN, AND COPPER-ZINC OXIDE WITH ACETONE AND CARBON MONOXIDE

O.V. Makarova, T.M.Yurieva, L.M. Plyasova, T.A. Krieger, V.I. Zaikovskii

Kinet.Katal., 35 (3), 371-375 (1994).

In situ high-temperature X-ray diffraction and electron microscope studies are used to show that acetone and CO are hydrogenated by adsorbed hydrogen in the absence of hydrogen in the gas phase. The process is accompanied by copper ions ionization and relaxation to regular positions in the oxide structure. We discuss the mechanisms of catalytic methanol synthesis and catalytic hydrogenation of acetone to isopropanol.

THE STATE OF COPPER-CONTAINING CATALYSTS FOR METHANOL SYNTHESIS IN THE REACTION MEDIUM

T.M. Yurieva, L.M. Plyasova, T.A. Krieger, V.I. Zaikovskii, O.V. Makarova, T.P. Minyukova

React. Kinet. Catal. Lett., 51 (2), 495-500 (1993).

Hydrogen interaction with solid solutions of the composition $Cu_{0.08}Zn_{0.02}O^*$ and $Cu_{0.15}Al_{0.10}Zn_{0.75}O^*$ was studied. It is shown that at catalytic temperatures, the surface of anion-modified zinc oxide contains epitaxially bonded metal copper particles. The reversibility of this phenomenon during the hydrogen removal indicates the formation of a complex system consisting of the oxide stabilized by protons and epitaxially bonded with oxide metal copper particles during the hydrogen removal.

NANOMETER SIZE COPPER PARTICLES IN COPPER CHROMITE CATALYSTS

T.M.Yurieva, L.M.Plyasova, O.V.Makarova, T.A.Krieger, V.I.Zaikovskii

6th Intern. Symp. on Scientific Bases for the Preparation of Heterogeneous Catalysts, Louvain-Ia-Neuve, Belgium. Proceed., 2 (1994) 127-131.

It is hardly possible to obtain copper in the atomic state on the surface of an oxide catalyst. So, a challenging task to obtain a metallic copper with large surface area becomes of crucial importance.

It is known that high dispersed copper can be formed on the surface via reduction of coppercontaining oxides. We have shown by *in situ* investigation that the nature of hydrogen interaction with copper chromite essentially depends on the method of reduction. The treatment of the sample, preheated to 450-500°C, by H₂ produces cupprous chromite, which decomposes to Cu° and α -Cr₂O₃ at higher temperatures. If the temperature of hydrogen medium is elevated slowly, there is a change in the nature of hydrogen interaction with copper chromite. Reduction at 450°C results in copper and chromia, in this case CuCrO₂ is not observed.

We have observed that at 150-350°C in hydrogen copper chromite contains nanometer size metallic copper particles epitaxially bonded to the spinel surface. This state of catalyst exhibits high activity in hydrogenation reactions [1]. These copper particles were studied in this work in detail.

REFERENCES

1. O.V.Makarova et al., Kinet.Katal., 34 (4), 683 (1993).

DIPOLE COUPLING OF CO (NO) ADSORBED ON IRON OXIDE SURFACE CENTERS: A TYPICAL FEATURE OF SURFACE ACTIVE SITES

S.F. Tikhov, V.A. Sadykov, G.N. Kryukova, V.A. Razdobarov

Mendeleev Commun.. 2 (1994) 69-71.

FTIR spectroscopy together with TEM and kinetic measurements were used to demonstrate that Fe^{2+} cluster defect centers exhibiting dipole coupling of adsorbed CO (NO) determine the iron oxide activity in CO oxidation.

CATALYTIC AND PHYSICO-CHEMICAL PROPERTIES OF La_{1.y}Sr_xCoO, PEROVSKITES

L.A. Isupova, V.A. Sadykov, V.P. Ivanov, A.A. Rar, S.V. Tsybulya, M.P. Andrianova, V.N. Kolomiichuk, A.N. Petrov*, O.F. Kononchuk* (Ural State University, Ekaterinburg, Russia)

React. Kinet. Catal. Lett., 53 (1994) 223-229.

Catalytic properties of strontium-substituted lanthanum cobaltites in the reaction of CO catalytic oxidation were compared with the data on the chemical composition of the surface and bulk defect structure. It was found that (i) the initial catalytic activity correlates with the cobalt concentration on the surface; (ii) surface composition differs from the bulk one; (iii) the steady state activity is proportional to the density of bulk extended defects. Under our experimental conditions, no role of point defects was noted.

MONOLITH PEROVSKITE CATALYSTS OF HONEYCOMB STRUCTURE FOR FUEL COMBUSTION

L.A. Isupova, V.A. Sadykov, L.P. Solovyeva, M.P. Andrianova, V.P. Ivanov, G.N. Kryukova, V.N. Kolomiichuk, E.G. Avvakumov*, I.A. Pauli*, O.V. Andryushkova*, V.A. Poluboyarov* (Institute of Solid State Chemistry SB RAS, Novosibirsk, Russia), A.Ya. Rozovskii**, V.F. Tretyakov** (Topchiev Institute of Petrochemical Synthesis, RAS, Moscow, Russia)

6th Intern. Symp. on Scientific Bases for the Preparation of Heterogeneous Catalysts, Louvain-la-Neuve, Belgium. Prepr., 2 (1994) 231-239.

We have developed a new method to synthsize disperse perovskites, using the mechanochemical activation of the solid starting compounds. The influence of defect structure of these compounds as well as the surface segregation on their catalytic properties is discussed. The basic stages of the monolith perovskite catalyst preparation are optimized. We have obtained monolith catalysts of various shape possessing high activity, thermal stability and resistance to catalytic poisons.

PEROVSKITE CATALYSTS: HIGH-SURFACE-AREA POWDER SYNTHESIS, MONOLITH SHAPING AND HIGH-TEMPERATURE APPLICATIONS

V.A. Sadykov, L.A. Isupova, S.F. Tikhov, O.N. Kimkhai

MRS Fall Meeting, Boston, USA. Proceed., (1994) 386.

Monolith perovskite catalysts of the honeycomb were designed for structure diverse hightemperature applications. The problems of powdered perovskite synthesis via efficient plasmochemical and mechanochemical methods as related to the real structure and reactivity of these compounds are discussed. Pilot testing in the reactions of fuel combustion, ammonia oxidation, methane conversion and sulphur dioxide reduction proved a high activity and stability of these catalysts.

THE STRUCTURAL FEATURES OF COBALT OXIDES: ⁵⁷Fe MOSSBAUER SPECTROSCOPY, TEM AND STATIC MAGNETIC SUSCEPTIBILITY MEASUREMENTS

V.L. Kuznetsov, V.A. Sadykov, V.A. Razdobarov, A.G. Klimenko

J.Solid State Chem., 104 (1993) 412-421.

⁵⁷Fe Mossbauer spectroscopy data obtained at 4.2-298 K, as well as TEM and magnetic measurements were used to study in details the real structure of cobalt oxides, CoO and Co₃O₄. In the Co_3O_4 samples synthesized at low temperatures the tracer is nonuniformly distributed. It exists in the form of Fe₂O₃ inclusions generating stacking faults as well as in the form of Fe^{3+} ions in the octahedral positions of the spinel matrix. An excess of oxygen in Co₃O₄ was found to generate cation vacancies in the octahedra. A two-phase CoO-Co₃O₄ system displays a dislocation network broadening the resonance lines and increasing the quadrupole splitting. For the monophase CoO an excess of oxygen produces the microclusters of Co₃O₄. A periodic array of shear type extended defects found in modified CoO was proposed to be generated by ordering of Fe impurities in some planes of the cubic structure.

ON THE NATURE OF THE ACTIVE COMPONENT IN SUPPORTED COPPER OXIDE CATALYSTS IN REACTIONS OF COMPLETE OXIDATION

L.P. Davydova, V.B. Fenelonov, V.A. Sadykov, L.M. Plyasova, V.F. Anufrienko

Kinet.Katal., 34 (1993) 99-103.

The catalytic properties of Cu-Al-O catalysts in the catalytic hydrogen oxidation by molecular oxygen are studied and compared with the data of XPD, ESR and CO chemisorption. The specific catalytic activity of samples was found to be close to that of bulk copper aluminate and by two orders of magnitude lower than that of copper oxide. The results analysis shows that the activity of supported catalysts correlates with the density of centers rather weakly retaining CO at room temperature and is assigned to three-dimensional clusters of copper ions on the support.

OXIDE ZIRCONIUM CONTAINING COMPOSITES. PREPARATION AND PHYSICO-CHEMICAL PROPERTIES

A.S. Ivanova, G.M. Alikina, L.P. Solovieva, V.P. Ivanov, G.N. Kustova, V.A. Sadykov

4th Europ. East-West Conf. and Exhibition on Materials and Processes, St.Petersb., Russia. Book of Abstracts, I (1993) A-8P, p.23.

The developement of such processes as conversion of natural gases, oxidative conversion of methane and reduction of nitrogen oxides makes us study and design new oxide systems that will retain their physical structure at high temperatures. Therefore, we have studied the relationships between phase composition, structural-strength characteristics, nature and content of initial components, fraction composition, and thermal treatment conditions in binary and triple oxide Zr containing systems at 700-1000°C.

Accounting for the peculiarities of diffusion during the solid-phase synthesis and sintering within the above temperature region, we established the optimal conditions for preparing composites with a definite phase composition. The specific surface area of these composites was by two orders of magnitude larger than that of individual Zr dioxide synthesized under the same conditions. EFFECT OF PREPARATION PROCEDURE, NATURE AND CONTENT OF R_2O_3 (R=Y, La, Ce) ON PHYSICO-CHEMICAL PROPERTIES OF R_2O_3 -Al₂O₃ COMPOSITIONS

A.S. Ivanova, E.M. Moroz, G.A. Polyakova

Kinet.Katal., 35 (1994) 786-790.

We have studied the physicochemical properties R_2O_3 -Al₂O₃ compositions (R=Y, La, Ce) of prepared by the precipitation or mixing of the corresponding components. Interaction between the components appear to decrease in a series $Y_2O_3-Al_2O_3 > La_2O_3-Al_2O_3 > Ce_2O_3-Al_2O_3$ (in the latter case there is no interaction at all). In going from precipitation to mixing, all other factors remain the same. Precipitated R_2O_3 -Al₂O₃ samples are highly disperse and thermally stable; the total specific surface of binary samples thus obtained is somewhat higher than that of the samples prepared by mixing. The R_2O_3 nature governs the porous structure of the samples under study. Yttrium- and lanthanum-aluminium samples are characterized by the polydisperse distribution of pore volumes. Cerium-aluminium compositions have fine pores.

EFFECT OF PREPARATION PROCEDURE ON THE PROPERTIES OF NICKEL-MAGNESIUM CATALYSTS FOR METHANE STEAM REFORMING

A.S. Ivanova, I.I. Bobrova, E.M. Moroz, V.Yu. Gavrilov, A.S. Kalinkin, V.A. Sobyanin

Kinet.Katal., 34 (1993) 758-761.

We have studied the physicochemical and catalytic properties of Ni-Mg catalysts for the methane steam reforming with regard to their preparation procedure. The solid solutions of MgO and NiO form independently of preparation procedure. Meanwhile, relationship between the solutions and their elemental cell parameters depends on the active component content and synthesis procedure. The samples obtained by mixing have a higher reduction degree than those obtained by coprecipitation. Metal nickel has the largest surface at 20-30 mass. % of Ni. Specific activity of Ni-Mg catalysts in methane steam reforming remains practically constant, 0.1 ± 0.03 sm³ m⁻² s⁻¹, regardless the synthesis procedure.

VANADIUM CATALYSTS AND DESULPHURI-ZATION OF SULPHUR COMPOUND-CONTAINING GASES THEREWITH

R.A. Buyanov, A.M. Tsybulevskii*, B.P. Zolotovskii, D.P. Klevtsov, V.I. Mourin* (VNIIGAS, Moscow, Russia)

> *US Patent,* № 5.396.076 (1994).

A novel polyfuctional catalyst for the Claus process has been developed. It is resistant to carbonization and sulphatation thus providing a high degree of COS and CS₂ hydrolysis. The catalyst has a unique protection, it converts oxygen with very high rates. The catalyst is covered by the patents of 18 countries. We also suggest how to use this polyfunctional catalyst.

REGULARITIES OF Pt PRECURSORS AND MODIFYING DOPES SORPTION DURING PREPARATION OF BIMETAL CATALYSTS SUPPORTED ON SPINELS

N.A. Pakhomov, R.A. Buyanov

6th Intern. Symp. on Scientific Bases for Preparation of Heterogeneous Catalysts, Louvain-la-Neuve, Belgium. Preprints, 3 (1994) 323-332.

We have studied how Pt precursors and modifying dopes in various ion sates sorb on spinels $(ZnAl_2O_4 \text{ and } MgAl_2O_4)$ and γ -Al₂O₃.

Chlorplatinate anion and additive cations are found to adsorb on support surface when deposited from single component or binary solutions, whose pH is considerably lower than that of support in its isoelectric point.

If the Pt anchoring proceeds via the ion exchange with support hydroxyls, cations deposit in the following ways:

1) via cation exchange of Cu^{2+} , Cd^{2+} and Sn^{2+} with Mg^{2+} or Zn^{2+} subsurface cations from the spinel structure, and that of In^{3+} with Al^{3+} subsurface cations.

2) via "surface precipitation". In this case, anion exchange of support OH-groups with a dissolved salt anion occurs. Then, as solution pH increases in the support pores, a modifying cation precipitates on the support surface as a hydroxide or a basic salt.

These data allow to predict experimentally a complex relationship between the components during their deposition from binary solutions and to choose purposefully the procedure of Pt and modifying additives deposition and to obtain bimetal catalysts of desired dispersity, active metal concentration and components ratio.

So, sorption from binary solutions appears to differ considerably for the elements that form (Pt-Sn system) or do not form complexes with Pt in the impregnating solution.

For the Pt-Sn complex anions, the sorption intensity is lower by an order of magnitude than for $[PtCl_6]^2$. This factor restricts the use of competitive Pt and Sn deposition from the solution of their complexes to produce highly dispersed catalysts on spinel supports.

If there is no interaction in the $[PtCl_6]^2$ impregnating solution, anion competes with sorption decreasing the Cu^{2+} , In^{3+} and Cd^{2+} sorption rate and / degree. Depending on the mechanism of anchoring to support surface, cations can either accelerate (Cu^{2+}) Pt sorption from diluted solutions or leave it unaffected (In^{3+} , Cd^{2+}). When Pt is deposited from the concentrated solutions, its sorption decreases as the additive content in solution increases.

LOW-WASTE PRODUCTION OF ALUMINA CATALYSTS FOR GAS SULPHUR RECOVERY

B.P. Zolotovskii, R.A. Buyanov, G.A. Bukhtiyarova, V.V. Demin*("Agrokhim" Ltd., Shchelkovo, Russia), A.M.Tsybulevskii** (VNIIGAS, Moscow, Russia)

2nd Intern. Exhibition-Seminar "Catalysis-94", St.Petersburg, Russia. Proc. of Seminar "Urgent Problems of the Catalysts Manufacturing and Large-Scale Application of Catalysis", Novosibirsk, Russia, (1994) 74-87.

A new technology for the Claus process alumina catalyst production has been developed, which unlike the traditional methods is low-waste. This technology on the technical alumina hydrate bases thermochemical activation (TCA) and its subsequent hydration. The conditions of alumina hydrate thermochemical activation that give a product with the elements of initial compound layered structure with 4-, 5- and 6-coordinated aluminium cations have been revealed. The TCA product is in a nonequilibrium metastable state and possesses extra energy and reactivity. We have considered the key points of formation of pseudoboehmite, which is one of the most important semi-products for alumina support and catalyst production. The low-waste technology has been introduced at "Agrokhim" Ltd (Shchelkovo). The catalytic activity of the Claus alumina catalyst (IC-27-22) produced by this technology is comparable to that of the best foreign samples (CR, S-100).

NEW CATALYSTS AND PROCESSES FOR ENVIRONMENTAL PROTECTION

Z.R. Ismagilov, R.A. Shkrabina, G.B. Barannik, M.A. Kerzhentsev

2nd Intern. Exhibition-Seminar "Catalysis-94", St.Petersburg, Russia. Proc. of Seminar "Urgent Problems of the Catalyst Manufacturing and Large-Scale Application of Catalysis", Novosibirsk, Russia, (1994) 54-64.

The present report reviews a series of studies on the design of new catalysts and catalytic processes to purify gas effluents and process liquid and solid wastes.

These are the main trends of our studies: design of catalysts, supports and processes for fluidized and moving catalyst bed reactors; design of catalysts and processes for the catalytic combustion of fuels and wastes; gas purification from hydrogen sulphide via the direct catalytic H_2S oxidation to sulphur; development of honeycomb monolith ceramic catalysts for gas purification.

Spherical Alumina Supports

We have studied what conditions of the hydrocarbon-ammonia formation of supports, amount and strength of acid-peptizer; pseudoboehmite hydroxide properties allow to produce a highly strong spherical γ -Al₂O₃. For alumina spheres 1-3 mm in diameter, the average mechanical strength is 20-25 MPa. Supports and catalysts of such mechanical strength work very efficiently in the fluidized and moving catalyst bed reactors. However, if we use γ -Al₂O₃ as a support, we must find some environmentally safe technology for its production. We have designed an ingenious process for gibbsite amorphization in the fludized catalyst bed in a catalytic heat generator (CHG). The product of thermal decomposition (PTD) exhibits unique properties (primarily a very high reactivity), that provide its efficient processing to pseudoboehmite aluminium hydroxide.

The hydrocarbon-ammonia formation of pseudoboehmite hydroxide with its subsequent thermal treatment allows to obtain alumina carriers for catalysts operation in the moving and fluidized catalyst beds.

Modifying chemically alumina systems, we created a new generation of supports with a high thermal and mechanical stability. Thus, a specially designed method of Mg cations (2-4%) introduction increases the mechanical strength of Al_2O_3 spheres by 1.5-2 times at 550°C and by 4-5 times at 1200°C.

La, Ce and SiO_2 cation dopes hamper the phase transitions of the low-temperature forms of Al_2O_3

to corundum, and so stabilize the specific surface of supports.

New supports serve for the catalyst preparation when local heatings (up to 1100°C) at the intensive mechanical effects can happen.

Catalysts for Fuel Combustion in Fluidized Catalyst Bed

number of deep oxidation catalysts Α recommended for the catalytic combustion were studied during the fuel combustion in common reactors. Their catalytic performance as well as structural and mechanical properties change significantly under the influence of high temperatures and reaction medium, thus causing catalysts deactivation decomposition. and Therefore, we have stated the main principles how to select the catalyst for fuel combustion in the fluidized catalyst bed. These principles take into account how the catalyst components interact during the thermal treatment.

Using these principles and the data reflecting the interaction between the oxide complexes of transition metals and various alumina supports, we have designed a series of new catalysts for fuel combustion. These catalysts exhibit high thermal and mechanical stability, but differ in their catalytic performance. We used spherical active alumina of 0.4-1.0 mm, 1.0-1.6 mm, 1.4-2.0 mm and 2.0-3.0 mm fractions as supports for catalyst preparation.

Processes Based on the Catalytic Heat Generators

The CHG are very promising for neutralizing industrial wastes and sewages containing various organic admixtures.

The process is based on the complete oxidation of organic components in the fluidized catalyst bed at 650-750°C to produce environmentally harmless products, such as water, carbon dioxide and molecular nitrogen. This method is very promising for neutralizing wastes, containing organic admixtures, liquid organic wastes, including sulphur, nitrogen, chlorine containing compounds and for neutralizing concentrated gas effluents and sewage sediments.

Direct Selective Oxidation of Hydrogen Sulphide to Sulphur

It is very important to utilize hydrogen sulphide efficiently to make power production, oil&gas production and processing friendly to environment.

A direct selective catalytic oxidation (DSCO) of H_2S by oxygen seems to be very promising for the purpose.

Highly exothermal oxidative processes, performed in a fluidized bed of strong spherical catalysts (CHG), allow to expand the use of DSCO, since there are no restrictions towards H_2S concentration, and to solve the problems related to environmental protection against H_2S .

Honeycomb Monolith Supports and Catalysts

Honeycomb monolith catalysts of various shape are widely used for synthesis, purification of gas mixtures and incineration of effluent gases. These catalysts have a low pressure drop, provide a good heat and mass transfer and a high factor of the active mass utilization.

A series of syntheses and studies of honeycomb monolith supports and catalysts were performed at the Boreskov Institute of Catalysis. Oxide ceramic supports based on cordierite $(2Al_2O_3 \cdot 2MgO \cdot 5SiO_2)$, alumosilicates $(Al_2O_3; SiO_2)$, alumina and titania have been studied in detail. We have also studied morphology and genesis of the phase composition of monolith supports, their structural and mechanical properties as well as their thermal stability.

Basing on our results, we have formulated the main principles for the synthesis of monolith supports of various geometry with desired structure and mechanical properties.

PREPARATION OF LA_{1-x}Sr_xMnO₃ PEROVSKITE CATALYSTS SUPPORTED ON CERAMIC FOAM MATERIALS

Z.R.Ismagilov, O.Yu. Podyacheva, A.A. Ketov* (*Permskii State Univer., Perm, Russia), A. Bos**, H. Veringa;**(**ECN, Petten, the Netherlands)

Fall Meeting, Nov.27-Dec.2, 1994, Boston, USA. Material Research Society, v.386 (1994).

At present, a new way to treat the exaust gas of diesel engines is required for catalytic converters in cars. Mixed oxides such as perovskites are very promising catalysts for high temperatures. To operate such catalysts at high temperatures, it is necessary to deposit these oxide catalysts as an active layer on a top of a suitable support material of high thermal stability. Both ceramic and metal substrates can be suitable for this purpose. The supported perovskite oxides are also very promising catalysts for environmentally clean energy production.

The present work concerns the preparation of $La_{1-x}Sr_xMnO_3$ catalysts supported on ceramic foam materials. Mullite foams were used as supports.

In order to prepare the perovskite catalysts supported on ceramic foams a "polymer coating" technique was designed. This technique uses synthesized non-porous perovskite powders and a polymer as a binder. The non-porous perovskite catalysts are prepared via the co-precipitation of La, Sr and Mn acetylacetonates. The catalysts were analyzed with XRD, SEM and BET methods, the reducibility of supported and massive perovskite catalysts was studied by the TPR method. The activity of $La_{1-x}Sr_xMnO_3/(mullite foam)$ was measured in methane oxidation.

TIO₂ PHOTOCATALYTIC DESTRUCTION IN WATER OF VARIOUS AROMATIC POLLUTANTS CONTAINING N, P OR S HETEROATOMS

P. Pichat*, C. Guillard*, C. Maillard*, M.A. Kerzhentsev, J.M. Herrmann* (Ecole Centrale de Lion, BP163, Fcully Cedex, France)

1st European Congr. on Catal.- "EUROPACAT-1", Montpellier, France. Abstacts, 2 (1993) 709.

The photocatalytic degradation of four nitrogencontaining compounds (benzamide, N-phenylethanamide, nitrobenzene and pyridine) and of two organophosphorous insecticides (tetrachlorvinphos and phenitrothion) has been studied. The destruction of aromatic pollutants proceeds via the ring hydroxylation at positions determined by both usual orientation rules and adsorption modes. The aromatic and aliphatic intermediates of degradation were detected and identified. Nitrogen, sulphur or phosphorus are mineralised to form nitrate or ammonium (depending on the starting oxidation state of N) sulphate and phosphate ions.

OXIDATIVE COUPLING OF METHANE OVER Si-Mo-V OXIDE HONEYCOMB CATALYSTS

Z.R. Ismagilov, F. Parmaliana*, F. Frusteri*, D. Miceli* (Institute of CNR-Transformation & Storage of Energy, Messina, Italy), A.A. Kirchanov

> 2-nd Workshop Meeting on C₁-C₂ Hydrocarbon Converison, Krasnoyarsk, Russia. Abstracts, (1994) 65-67.

Honeycomb monolith catalysts possess a number of unique properties that are very attractive for the oxidative coupling of methane (OCM) allowing both fundamental studies of heterogeneous-homogeneous reactions and industrial process design.

Honeycomb catalysts were produced as extrudates (monolith diameter 9.8-9.9 mm, square channel size 1.05 mm, walls thichness 0.30 mm, length 1.05 mm). Catalysts comprise mainly SiO₂ modified by V_2O_5 , MoO₃ and binders. A continuous flow apparatus with a quartz tube reactor (ID=10 mm) was used. Gas was analyzed by

HP 5890 Å gas-chromatograph. The effects of reaction temperature, gas flow rate, honeycomb length, honeycomb position in the reactor, post-catalyst reaction volume, pore structure of monolith and $CH_4:O_2$ ratio on the catalysts activity and products distribution have been studied. The activity of honeycomb and crushed honeycomb catalysts have been compared with those of "bare" cordierite honeycomb and crushed honeycomb catalysts.

The present study shows that the conversionselectivity patterns of such Si-Mo-V oxide catalyst in OCM reaction might be considered very promising according to the reactivity index recently proposed by Maitra.

THERMOSTABILITY OF COPPER-CHROMIUM OXIDE CATALYSTS ON ALUMINA SUPPORT PROMOTED BY LANTHANUM AND CERIUM

R.A.Shkrabina, N.A.Koryabkina, O.A.Kirichenko, V.A.Ushakov, F.Kapteijn* (Delft University, the Nehterlands), Z.R. Ismagilov

6th Intern. Symp. on Scientific bases for the preparation of heterogeneous catalysts, Louvain-la-Neuve, Belgium. Proceed., (1994) 367-374.

The thermal stability of copper and chromium oxide catalytic system on Al_2O_3 promoted by lanthanium and cerium, calcined at 1273K, has been studied by X-Ray, SBET and mechanical strength measurements. Both lanthanium and cerium are found to suppress the mineralizing effect of active components. Lanthanium appears to be a more efficient inhibitor than cerium. The content of α - Al_2O_3 phase in non-promoted catalysts is twice higher than that in promoted ones. SBET of promoted catalysts is 2-10 time higher than that of pure catalysts, while the mechanical strength of catalysts grains is almost the same (20-40 MPa).

Basing on results obtained we have stated some requirements towards the stabilizing ion to be introduced into alumina:

i) the stabilizing ion should restrict the solubility of catalyst components possessing a pronounced mineralizing effect;

ii) the stabilizing ion should at high temperatures form a stable compound with alumina^{α} (thus inhibiting the α -Al₂O₃ formation).

NEW POSSIBILITIES OF CATALYSIS FOR TREATMENT OF HAZARDOUS WASTE FROM NUCLEAR MATERIAL PROCESSING PLANTS

Z.R. Ismagilov, A.C. Heywood*, M.G. Adamson* (Lawrence Livermore National Laboratory, Livermore, USA), M.A. Kerzhentsev.

> US-Russia Workshop on Environmental Catalysis, Wilmington, Delaware, the USA. Proceed., (1994) 51.

At nuclear material processing plants there are large quantities of accumulated mixed organic wastes of complex composition containing industrial oils, vacuum grease, used extractants and their solvents, and various hazardous organic compounds contaminated with U, Pu and their fission products.

At present the problem of environmentally safe destruction of these wastes is not yet solved satisfactorily. Ussually the wastes are kept in tanks which represent a threat to the environment because of their imflammability explosiveness, toxicity and radioactivity. The method of waste thermal incineration used in some cases can not be considered sufficiently safe because it produces toxic nitrogen oxides and other pollutants and generates sub-micron radioactive particles that may emit into the atmosphere with combustion off-gases.

We propose the environmentally safe technology to incineration organic wastes on catalysts and purify tail gases from acid components (oxides of phosphorus and sulphur and HC1) and radioactive dust. The key feature of the method is that it allows a complete oxidation of organic compounds in stochiometric mixtures with air at sufficiently low temperature (600-700°C) to prevent the thermal formation of NO_x. Special mechanically strong catalysts in a fluidized bed provide the efficient removal of reaction heat. The catalytic combustion of various wastes: organic liquid solvents, chemical industry wastes, nitrogen-containing compounds, used liquid scintillators, etc., was tested in bench and pilot-scale installations. The tests revealed that the waste incineration technology has the following advantages:

- it incinerates the wastes with high efficiency (over 99.9%);
- it suppresses pollutants formation (NO_x, CO, HC);
- does not need refractories (constituting secondary waste stream) and thus allows maintenance costs reduction.

X-RAY STUDY OF Ce DOPED Al₂O₃

V.A. Ushakov, E.M. Moroz, N.A. Koryabkina, R.A. Shkrabina

XVI Conference on Applied Crystallography, Gieszyn, Poland. Abstracts, (1994) 46.

At 1123-1323 K the low temperature forms (γ, η, χ) are known to transform to the high-temperature ones (δ, θ, ϖ) in alumina supports for catalysts. At higher temperatures the forms transform to α -Al₂O₃. Usually, support modification by various compounds decelerates the phase transitions and thus makes the transition forms more stable themally.

Here we report on the X-ray study of the phase composition of alumina modified by cerium ions under thermal treatment at 373-1573K. The thermal stability of alumina was shown to increase only at the low contents of cerium when their concentration attains 5 wt.% of CeO₂. The method of cerium introduction has no influence on the thermal stability of Al_2O_3 . Thus, cerium appears to be less efficient in stabilizing Al_2O_3 structure due to the different and not pronounced nature of its interaction with Al_2O_3 support.

PREPARATION OF CATION-SUBSTITUTED HEXAALUMINATES WITH LARGE SURFACE AREA USING MECHANICAL ACTIVATION METHODS

O.A. Kirichenko, O.A. Andrushkova*, V.A. Ushakov, V.A. Poluboyarov* (Institute of Solid State Chemistry SB RAS, Novosibirsk, Russia)

6th Intern. Symp. on Scientific bases for the preparation of heterogeneous catalysts, Louvain-la-Neuve, Belgium. Preprints, 3 (1994) 77-84.

In the present work cation-substituted barium hexaaluminates has been prepared using mechanical activation methods. The effect of precursors, milling regimes and calcination temperature on the synthesis has been investigated. A new method to prepare cation-substituted hexaaluminates with large surface area has been developed and optimum conditions for the mechanochemical synthesis of Mn and Fe loaded Ba hexaaluminates are viewed. STRUCTURE OF METAL-METAL OXIDE Pd-V₂O₅/Al₂O₃ CATALYST FOR COMPLETE OXIDATION OF HYDROCARBONS

M.Vasilieva*, E.M.Moroz, S.Dancheva*, V.A.Ushakov, A. Andreev* (Institute of Kinetics and Catalysis, Sofia, Bulgaria)

Appl. Catal. A, 112 (2), 141-148 (1994).

A Pd- V_2O_5/Al_2O_3 catalyst system was studied by means of X-ray diffraction, ESR methods and chemical analysis. Under the operation conditions of complete benzene oxidation, the following phases were registered:

 β -Na₂V₂O₅, θ -Al_{0.33}V₂O₅ and Al_{0.07}³⁺V_{0.07}⁵⁺V_{1.86}⁴⁺O₄. The efficient electrons delocalization between the cluster V⁴⁺ ions in these phases facilitates the electron transitions at the redox step of catalytic oxidation.

INVESTIGATION OF La AND Mg DOPED Al₂O₃

V.A. Ushakov, N.A. Koryabkina, R.A. Shkrabina

Intern. Conf. on Powder Diffraction and Crystal Chemistry, St. Petersburg, Russia. Abstracts, (1994) 127.

At 1123-1323K the low temperature forms (γ, η, χ) are known to transform to the hightemperature ones (δ, θ, x) in alumina support for catalysts. At higher temperatures the forms transform to α -Al₂O₃. Usually, support modification by various compounds decelerates the phase transitions and thus makes the transition forms more stable thermally.

Here we report on the X-ray study of the phase composition of alumina modified by the mixture of lanthanium and magnesium ions under thermal treatment at 373-1573K.

OZONE-CATALYTIC PURIFICATION OF VENTILLATION AND EXHAUST GASES FROM VOLATILE ORGANIC COMPOUNDS

V.A. Sazonov

lst Intern. Environm.Technology Business Action Conf., Moscow, Russia. Proc., (1994).

The method is based on complete oxidation of organics by ozone over a special catalyst designed at the Boreskov Institute of Catalysis. The method is especially suitable for the purification of lowconcentrated gas streams containing aromatic hydrocarbons (concentration of volatile organic compounds < 150 mg/m³). The purification degree >94% is obtained at 40-60°C (compare to conventional catalytic incineration at 300-400°C). The prototype apparatus for this process (OKA-3000) of 3000 m³/h capacity was designed and tested.

THE TYPE OF COKE DISTRIBUTION ON OXIDE AND METAL OXIDE CATALYSTS

V.B. Fenelonov, N.A. Prokudina, L.B. Avdeeva, L.G. Okkel, O.V. Goncharova

2nd Workshop Meeting on C₁-C₃ Hydrocarbon Conversion, Krasnoyarsk, Russia. Abstracts, (1994) 99.

Carbonized catalysts are very promising as supports and adsorbents.

Catalytic decomposition of C_1 - C_4 alkanes or other hydrocarbons over metals and oxides is used to produce carbon-mineral composites.

Adsorption methods were used to get some idea on the distribution and morphology of carboneous deposits. Calculation techniques for analysis of changes of surface area, pore volume, density, etc. are suggested according to the coke specific quantity distribution.

EFFECT OF PARENT TITANIUM OXIDE ON THE PHYSICO-CHEMICAL PROPERTIES OF Cu-Ti OXIDE CATALYSTS

O.V. Komova,	L.T. Tsykoza,	A.V. Simakov,
V.A. Ushakov,	V.A. Bolshov,	G.B. Barannik,
Z.R. Ismagilov		

React.Kinet.Catal.Lett., 52 (1994) 129-137.

The physico-chemical properties of Cu-Ti oxide catalysts have been studied. The effect of parent titanium dioxide properties (specific surface, preparation procedure) on the state of Cu ions over the anatase surfaces has been revealed.

Cu on TiO₂ surface in the analyzed system was shown to exist in two principal forms, CuO and the surface complex of Cu ions with titanium dioxide. Both the decrease of support specific surface and the increase of copper concentration in samples make the concentration of crystalline CuO[•]phases grow. CuO provides a drastic decrease of the catalyst specific surface. However, the state of copper ions on TiO₂ surface as well as the correlation between the CuO phase amount and the surface complexes formed between the copper ions and titanium dioxide appear to be specified not only by the surface area of parent anatase, but also by its chemical nature and amount of admixtures.

RELATIONSHIP BETWEEN THE SULPHUR DIOXIDE OXIDATION AND SELECTIVE CATALYTIC NO REDUCTION BY AMMONIA ON V_2O_5 -TiO₂ CATALYSTS DOPED WITH WO₃ AND Nb_2O_5

N.N. Sazonova, L.T. Tsykoza, A.V. Simakov, G.B. Barannik, Z.R. Ismagilov

React.Kinet.Catal.Lett., 52 (1994) 101-106.

The performance of V_2O_5 -TiO₂ catalysts doped by WO₃ and Nb₂O₅ in sulphur dioxide oxidation and in NO selective catalytic reduction (SCR) by ammonia has been studied.

At the tungsten addition to the catalyst the SCR activity rises and sulphur dioxide oxidation is suppressed in the presence of SO_2 .

Niobidium doped catalysts loose their catalytic activity during the sulphur dioxide oxidation as well. For the catalysts doped with niobidium, the sulphur dioxide conversion is 10%, while for niobidium-free catalysts it is 12%.

Thus, tungsten and niobidium added to V-Ti catalysts significantly suppress sulphur dioxide oxidation and increase catalysts activity in NO selective catalytic reduction by ammonia.

EFFECT OF RAW MATERIAL NATURE ON THE PROPERTIES OF V-W-TI-O CATALYSTS FOR EXHAUST GASES PURIFICATION FROM NITROGEN OXIDES

I.T. Tsykoza, V.F. Lyakhova, G.B. Barannik

Ist Int. Conf. on Process in Inorganic&Organometallic Chem., Polanica Zdroj, Poland. Abstracts, (1994) 98.

We have studied the physico-chemical properties and activity of mixed V-W-Ti-O catalysts at NO selective reduction with ammonia with regard to the chemical nature of initial V and W compounds and TiO_2 admixtures.

The data on NO conversion (a flow installation, T = 225°C, gas mixture content: 0.005 vol.% NO, 0.5 vol.% O_2 , 0.005 vol.% NH₃; 3 mL/s mixture feed rate, 0.4 g sample; 0.5-1.0 mm particle size) for V-Ti-O and W-Ti-O binary model systems and for V-W-Ti-O samples of various composition prepared from different TiO₂ (anatase) indicate that NH_4VO_3 , $VOSO_4$ and WO_3 are better than V_2O_5 and K_2WO_4 , respectively.

The activity of V-W-Ti-O catalysts appears to be markedly dependent of admixtures (S O_4^{2-} and Cl⁻-ions, etc.) formed at TiO₂ production. So, as Cl⁻-ions content increases, NO conversion linearly decreases. The samples containing SO₄ ions are usually more active than those with Cl⁻-ions. The NMR data permit to attribute this fact to the different nature and correlation of OH-groups on the TiO₂ surface causing a different distribution of active V and its environment.

Note that the raw material composition affects the extrudability of the catalyst mass, mechanical strength and thermal resistance of obtained catalysts. TiO_2 dispersity is of considerable importance here.

MONOLITH HONEYCOMB CATALYSTS ON MODIFIED ALUMINOSILICATE SUPPORTS

O.V. Korotkikh, G.B. Barannik, D.A. Arendarskii, V.A. Ushakov, R.A. Shkrabina

1st Intern. Conf. on Process in Inorg. and Organometal. Chem., Polanica Zdroj, Poland. Abstracts, (194) 68.

In the present paper we report our results on the preparation of honeycomb catalysts on various aluminosilicate supports modified by amorphous alumina powder, obtained via gibbsite thermal pulse decomposition at 670 K. Modification was carried out during the the initial extrusion mixture preparation. Catalysts were prepared via the support impregnation with a solution of salts or oxides of Co, Cu, Mg in chromic acid without preliminary washcoat deposition. Catalysts thus obtained were studied by various instrumental methods. The genesis of the phase composition of monolith honeycomb catalysts with respect to the treatment temperature has been elucidated. The catalysts activity was determined in the model reactions of complete oxidation of butane and CO and of nitrogen oxide reduction with ammonia.

SOME ASPECTS OF EXTRUSION PROCEDURE FOR MONOLITH SCR CATALYST BASED ON TiO₂

V.F. Lyakhova, G.B. Barannik, Z.R. Ismagilov

6th Intern. Symp. on Scientific Bases for the Preparation of Hetergeneous Catalysts, Louvain-la-Neuve, Belgium. Proceed., 2 (1994) 371-378.

Honeycomb monilith catalysts attract intensive interest due to a high porosity of the contact layer forming (50-80%) and to a large diameter (2-30 mm) of hydraulic channels.

The qualitative and quantitative composition of these catalysts used for the SCR of NO_x with ammonia is often determined by the purified gas composition. Oxide V-Ti compositions doped with MoO_3 or WO_3 are widely used. Mixing oxides with proper inorganic and organic plasticisers, one can produce catalyst compositions suitable for the extrusive formation of honeycomb monoliths. Inorganic plasticizers give required mechanical strength to monoliths, organic plasticizers provide a necessary rheology to the catalyst mass, thus making its extrusion successful.

Here we report our study on the effect of organic plasticizers on the honeycomb catalyst extrusion formation and on the catalytic properties of oxide compositions.

Several types of honeycomb monoliths with a square side of 24.75-150 mm were prepared. After thermal treatment, catalysts with a 15-90 m²/g specific surface area formed. The rheological properties of catalyst pastes were studied. In order to elucidate the effect of a plasticizer on the catalytic properties during the initial stage, the behaviour of catalyst pastes under heating has been studied. Organic additives appear to be susceptible to destruction under the thermal treatment of catalytic pastes.

The electron microscopy study has shown that the honeycomb catalysts prepared by different organic plasticizers have almost identical peculiarities and morphology remind the microstructure of TiO₂. Thus the catalyst morphology does not depend on the plasticizer nature and composition.

Our experimental data allow to choose a plasticizer for controlling the extrusion and catalytic properties of masses formed. Using the optimum combination we can produce highly active and rather strong SCR catalysts.

MODELING OF PERIODICALLY OPERATING PACKED-BED SO₂ OXIDATION REACTOR OF HIGH CONVERSION

P.L. Silveston^{*}, R.R. Hudgins^{*} (University of Waterloo, Canada), S.M. Bogdashev, N.V. Vernikovskaya and Yu.Sh. Matros

Chem.Eng.Sci., 49 (3). 335-341 (1994).

Kinetic and mechanistic studies extending over a decade have led researchers at the Institute of Catalysis to a kinetic as well as a reactor model for SO_2 oxidation capable of describing the rate of SO_2 oxidation at a high SO_2 conversion and transient operating conditions.

Using kinetic parameters and transport properties obtained for a Russian commercial catalyst, this model was applied to simulate the experiments of Briggs et.al., when the feed to a packed bed of an industrial, potassium-promoted, vanadia/silica catalyst was periodically switched from an SO₃-SO₂-O₂-N₂ mixture to air. These experiments displayed rapid temperature excursions on the switching and SO₂ conversions that approached the equilibrium limit. A good agreement of the simulation with the measurements of Briggs et.al. was obtained.

This result demonstrates that the model developed at the Institute of Catalysis is robust and will be widely applicable.

MATHEMATICAL MODELING OF SO2 OXIDATION REVERSE-PROCESS INCLUDING CRYSTALLIZATION OF ACTIVE COMPONENT OF LIQUID CATALYST

Yu.V. Malozyomov, G.A. Bunimovich, Yu.Sh. Matros, N.A. Chumakova and B.S. Bal'zhinimaev

Teor. Osn. Khim. Tekhnol., 28 (1), 34-42 (1994).

The dynamics of crystallization process of vanadium catalyst active component has been studied with a reverse flow reactor model with high frequency reversals. The low values of input temperature and SO₂ concentration are considered.

The changes of the catalyst crystal phase fraction appear to be very slow. For instance, the process lasts for up to several days. Certainly, crystallization rate greatly depends on the temperature. The typical duration of the crystal phase changes under the temperature of 80-200 °C is approximately equal to months and even years. At a high temperature (in the central part of the catalyst bed) the primary crystallization is limited by the critical size of crystallite able to start crystallization, because this size is comparable with the pore diameter. The maximum crystallization rate occurs under 340-380 $^{\rm o}$ C.

Provided for crystallization process for the reverse flow operation SO_2 conversion decreases within 1.5-2 % and the maximum bed temperature increases within 19-22 °C. The crystallization influence is especially pronounced, when the high temperature region reduces (at a lower height of catalyst bed and a smaller size of catalyst pellets).

COMPARATIVE ANALYSIS OF TWO TECHNOLOGICAL SCHEMES OF CATALYTIC PROCESS PERFORMANCE UNDER UNSTEADY-STATE REGIMES

Yu.Sh. Matros, A.S. Noskov, A.N. Zagoruiko and O.V. Goldman

Teor. Osn. Khim. Tekhnol., 28 (2), 139-144 (1994).

We compare two different schemes for unsteadystate catalytic processes in a reactor with three packed beds including one catalyst fixed bed and two beds of an inert material. In the first scheme the periodical gas flow reversals have been done simultaneously in all the beds while in the other case the gas flow direction has been changed periodically in the inert beds only.

We consider a single exothermic first order reaction which is typical for many catalytic processes of waste gases purification. Mathematical modeling shows that for a wide range of technological parameters the first scheme provides significantly more efficient heat recover than the second scheme.

NITROGEN OXIDE (I): THE SOURCES

A.S. Noskov and I.R. Abdulin

Chemistry in sustainable development, 1 (1993) 403-405.

The paper presents the calculation and exploration of easy nitric acid production plants. Nitrous oxide concentration in exhaust gas is 0.5-0.15 % vol, as a rule 1 % vol. The global emission of nitrous oxide is about 1,000,000 ton provided for the world production of nitric acid (35 Mt of 100 % HNO₃ in 1985).

The paper includes chemical equations, diagram of sources correlation and table with the data of exhaust gas content analysis.

NITROUS OXIDE: SOURCES AND PURIFICATION METHOD

A.S. Noskov, I.R. Abdulin, Yu.Sh. Matros, G.V. Vanin

2nd Tokyo Conf. on Advanced Catalytic Science and Technology - "TOCAT-2", Tokyo, Japan. Abstracts, (1994) 329-330.

The correlations between the general industrial sources of nitrous oxide emission into the atmosphere base on earlier matter and authors analysis.

Here we report on the nitrous oxide impurities depletion from the initial gas in the REVERSE pilot tests. Initial N₂O concentration was 0.1-2.5 % vol. Despite that the inlet gas had the temperature of 20-25 °C it heated up to 600-610 °C in the catalyst bed and nitrous oxide conversion attained 99.5 %. As a catalyst synthetic zeolite Fe-HZSM-5 was used.

REVERSE FLOW CATALYTIC TECHNOLOGY FOR CONTROL OF NITROGEN OXIDES AND AMMONIA IN WASTE GASES

L.N. Bobrova, A.S. Noskov, Yu.Sh. Matros and E.S. Borisova

2nd Tokyo Conf. on Advanced Catalytic Science and Technology - "TOCAT-2", Tokyo, Japan. Abstracts, (1994) 311-312.

N-containing impurities like NOx, NH₃, and so on, are involved in environment acidification.

The general-purpose control technology is a catalytic one. Additional heat-exchanger as well as energy consumption used for the treatment of low-temperature waste gases by the traditional technique can be excluded if unsteady - state method under REVERSE FLOW operation in the packed bed reactor is applied. Furthermore, the REVERSE technology for selective catalytic reduction of Nox by ammonia is more efficient than the common steady-state one, because both thermal and adsorptive properties of the catalyst bed are exploited.

The data of mathematical simulation, experimental tests and industrial operation experience of the process are presented.

MULTIPLICITY IN CATALYTIC REVERSE-PROCESS REACTORS

N.A. Chumakova and Yu.Sh. Matros

13th Intern. Symp. on Chemical Reaction Engineering, Baltimore, Maryland, USA, Abstracts. (1994) D3-3.

The recently developed theory of forced unsteady-state catalytic processes involves one of

the most studied and widely applied REVERSE-PROCESS. The principal feature of the latter is a periodical change of gas flow direction through the catalyst fixed bed into the opposite one. The problem of solution multiplicity under such forced conditions was put forward. So, it was necessary to study conditions providing a stable high temperature regime preferable for practice.

We use the model of relaxed steady-state regimes to study the multiplicity regions for a single irreversible first order reaction.

We compare two different approaches: a) as usual the gas filtering velocity trough the catalyst layer is given, and b) the pressure drop on the bed is a priori fixed, the change of the physical and chemical gas properties inside the bed is taken into account, the linear gas filtering velocity is to be found. The second approach seems to be very important for practice, because it allows to deal with a new one-dimensional description to estimate the consequences of actual penetration inhomogeneity in the different regions of catalyst bed.

MATHEMATICAL MODELING OF SULPHUR CONDENSATION AND EVAPORATION INSIDE THE CLAUS CATALYST PELLET

A.N. Zagoruiko and Yu.Sh. Matros

Teor.Osn.Khim.Tekhnol., 28(1), 1-5 (1994).

A mathematical model of process inside a catalyst pellet in which the interaction between hydrogen sulphide and sulphur dioxide (the Claus reaction) occurs simultaneously with sulphur condensation/evaporation is proposed. The rate of phase transfer is assumed to be proportional to the difference between the current sulphur vapors and the equilibrium sulphur concentration in the saturated vapor.

Numerical estimations demonstrate that at high values of proportionality coefficient solution does not depend on this value itself. Mathematical simulation shows that under different conditions there may exist three quite different regimes of sulphur condensation inside the Claus catalyst pellet: condensation may take place over the whole pellet volume, in its central part only and in the pores mouth. The questions how the liquid sulphur distribution along the pellet radius and the observed rate of Claus reaction depend on type of the regime are discussed.

÷

•

DEPARTMENT OF HYDROCARBON CONVERSION, OMSK

1

-

۰. •

SORBENTS MOULDED FROM LIGNITES, THEIR PROPERTIES

O.N. Baklanova, V.Yu. Davydova, V.K. Duplyakin, V.V. Shim, M.L. Shchipko*, M.V. Trenikhin (Insitute of Chemistry and Chemical Engineering SB RAS, Krasnoyarsk, Russia)

2nd Symp. on Problems of Catalysis and Coal Chemistry, Krasnoyarsk, Russia. Abstracts. (1994) 88.

We have designed a new technology for moulding sorbents based on the lignites of Kansk-Achinsk basin. It allows to obtain the sorbents with a 290-380 m²/g specific surface. Their total pore volume is 0.50-0.55 cm³/g and resistance attains 25-30 kg/cm². These sorbents can be used as inexpensive capacious sorbents for diverse applications, including environmental protection.

THE ROLE OF A STOICHIOMETRIC COMPONENTS IN THE MEDIUM OF REFORMING PROCESS

Yu.N. Kolomytsev, E.M. Chalganov, D.M. Radko, O.N. Semenova, A.S. Belyi

Ist Russia-Japan Symp. on Petroleum, Nature Gas and Petrochemistry, Yuzhno-Sakhalinsk. Russia. Proceed., (1993) 148-149.

Effect of chlorine concentration in a catalyst on coke deposition on platinum have been studied.

The data obtained indicate that chlorine acts as an inhibitor of coke deposition, and prevents coke deposition on the Pt atom, when its content approaches a certain level (0.7-0.8 mass.%). The results of catalyst investigations by several physico-chemical and absorption methods show that chlorine, hydrogen and sulphur can insert into the inner coordination sphere of ionic Pt forms, thus causing essential changes in the catalyst properties.

OXIDIZED PLATINUM SURFACE IN Pt/Al₂O₃ REFORMING CATALYSTS: IR STUDIES

M.D. Smolikov, A.V. Zaitsev*, N.M. Khabibislamova, A.S. Belyi, V.Yu. Borovkov*, V.K. Duplyakin, V.B. Kazanskii* (Zelinskii Inst. Org. Chem., Moscow, Russia)

React. Kinet. Catal. Lett., 53 (1994) 169-175.

The influence of haloid ions on the state of dispersed Pt in oxidized catalysts has been

investigated, adsorbed CO being used as a probe. Charged Pt complexes form on catalyst oxidation, that exhibit CO bands at 2130. 2150, 2165, 2170 and 2180 cm⁻¹. The composition of the complexes depends on the oxidation temperature and the nature of halide ions.

PLATINUM STATE IN Pt/γ-Al₂O₃ (Cl) REFORMING CATALYSTS

M.D. Smolikov, A.S. Belyi, D.I. Kiryanov, V.Yu. Borovkov*, A.V. Zaitsev*, V.K. Duplyakin, V.B. Kazanskii* (Zelinskii Inst. Org. Chem., Moscow, Russia)

React. Kinet. Catal. Lett., 53 (1994) 161-167.

Particular properties of metal (Pt^o) and electron deficient (Pt^{σ}) platinum have been investigated by chemisorption and IR methods. The data on the catalyst resistance to sintering in hydrogen and to oxidizing media are reported.

MICRODISTRIBUTION OF IONIC AND METALLIC PLATINUM FORMS IN Pt/Al₂O₃ HYDROCARBON CONVERSION CATALYSTS

I.E. Udras, D.I. Kiryanov, M.D. Smolikov, A.S. Belyi

4th European East-West Conf.&Exhibition on Materials and Processes, St.Petersburg, Russia. Abstracts, (1993) 25.

The pioneer data showing the distribution of ionic platinum form (Pt^{σ}) over different size pores in the structure of reforming catalysts are presented.

Under particular conditions oxygen is found to adsorb selectively on both metallic and ionic Pt forms. The data on oxygen adsorption (regarding the P/P_s water curve) inform about the microdistribution of both platinum forms. As sulphur is selectively introduced into coordination sphere of ionic Pt^{σ}, the latter loses its ability to chemisorb oxygen. In this case microdistribution curve characterizes metallic platinum only. The difference between the first and the second curves shows microdistribution of the ionic platinum form.

PROPERTIES OF IONIC PLATINUM FORMS MODIFIED BY SULPHUR IN Pt/Al₂O₃ CATALYSTS

D.I. Kiryanov, Yu.N. Kolomytsev, E.M. Chalganov, D.M. Radko, A.S. Belyi, V.K. Duplyakin

4th European East-West Conf.&Exhibition on Materials and Processes, St.Petersburg, Russia. Abstracts, (1993) 25.

Adsorption measurements. Sulphur interacts with both ionic (Pt^{σ}) and metallic platinum (Pt^{o}), when the catalyst is exposed to a 1.0% H₂S mixture in H₂. A further treatment in hydrogen at 500°C provides sulphur deletion from the metallic platinum. Pt^{σ} -S binding is fast under these conditions, S/Pt^{σ} being 1. Such a selective sulphurization of Pt^{σ} changes a H/Pt^{σ} adsorption stoichiometry from 2 to 1, and decreases the rate of hydrogen binding.

Catalytic properties. Selective sulphurization of Pt^{σ} shows that the rate constant of cyclohexane dehydrogenation increases, and the activation energy grows by 5-7 kcal/mol. Aromatization selectivity in *n*-heptane reforming increases due to the decrease of hydrogenolysis rate constant. The better selectivity stabilizes the sulphur-containing catalyst operation. Basing on the "ligand effect" we have interpreted the obtained data.

ADSORPTION AND CATALYTIC PROPERTIES OF IONIC PLATINUM IN REFORMING CATALYSTS

A.S. Belyi, D.I. Kiryanov, N.M. Ostrovskii, L.A. Ishchenko, M.D. Smolikov, V.K. Duplyakin

4th European East-West Conf.&Exhibition on Materials and Processes, St.Petersburg, Russia. Abstracts, (1993) 26.

It has been found that the turnover number of the cyclohexane dehydrogenation increases linearly, while the activation energy increases by 2-5 kcal/mol. The turnover number calculated at 500°C equals 780 and 1255 mol/Pt atom/s, for Pt° and Pt°, respectively. The data are confirmed by the presence of strongly bonded hydrogens on Pt° atoms. This leads to adsorption stoichiometry H/Pt° = 2 and low activity in the cyclohexane dehydrocyclization at 100-300°C. However, hydrogen mobility and ability of substitution sharply increase at T > 320°C thus providing a high activity of Pt° atoms. O₂ ADSORPTION AND (O₂-H₂) TITRATION ON ELECTRON DEFICIENT PLATINUM IN REFORMING CATALYSTS

A.S. Belyi, D.I. Kiryanov, M.D. Smolikov, E.V. Zatolokina, I.E. Udras, V.K. Duplyakin

React.Kinet.Catal.Lett., 53 (1993) 183-189.

Behavior of supported Pt in O₂ chemisorption and (O_2-H_2) titration has been studied. Pt/SiO₂, $Pt/\alpha - Al_2O_3$ and $Pt/\gamma - Al_2O_3$ catalysts are characterized by the ratio between the stoichiometric coefficients of oxygen adsorption (X), hydrogen adsorption (Y) and oxygen-hydrogen titration (Z): X:Y:Z = 1:1:1.5. The coefficients differ for Pt-Cl/y-Al₂O₃ reforming catalysts. This is explained by the presence of electron deficient platinum (Pt^o) with a coefficient ratio of X:Y:Z =0.5:2:1.5.

DEVELOPMENT OF THERMOSTABLE CATALYSTS FOR TREATMENT OF EXHAUST GASES

P.G. Tsyrulnikov

4th European East-West Conf.&Exhib. on Materials and Processes, St.Petersburg, Russia. Abstracts, 3 (193) 18.

15th Mendeleev Meeting on General and Applied Chemistrtry, Chemical Problems of Environment, Minsk, Belorussia. Proceed., 3 (1993) 364.

D.I. Kochubey, T.G. Starostina, P.G. Tsyrulnikov, K.I. Zamaraev[†]

Kinet.Katal., 34 (1993) 716-720.

Catalysts based on MnO_x -Al₂O₃ (1) and Pt(Pd)-Ln-Al₂O₃ (2) conserve their activity after prolonged heating to 1000°C (1) and up to 750-850°C (2).

For (1) catalysts, the thermal stability is associated with the formation of a disperse phase of Mn(III) oxide on the corundum surface at 900-1000°C. The latter is formed via γ -oxide transformation, accelerated by the Mn oxide additives. Meanwhile, the activity of the system may increase by an order of magnitude as compared with the low-temperature samples (500°C), depending on the catalyzed reaction of deep oxidation.

For (2) system, the thermal stability is determined by the formation of highly disperse oxide complexes of the added lanthanide (lanthanum, cerium, etc.) platinum (palladium) in the ionic form, as well as by alumina support. According to the EXAFS data, palladium active formations on the lanthanated aluminium oxide are chain structures [Pd-O] with a changed Pd-Pd distance, compared to the phase palladium oxide. A rather low activity of Pt(Pd) in these complexes can be compensated by their high dispersity and thermal stability in a series of deep oxidation processes held at high temperatures.

Using an oxide Al-Mn system, we have developed a preparation procedure for the IC-12-40 catalyst, which was performed at AS "KATALIZATOR" (Novosibirsk).

The catalyst is produced on a large scale.

MODERN FCC CATALYSTS

V.P. Doronin, T.P. Sorokina, V.P. Konovalova, V.I. Gordenko

2nd Intern. Exhibition-Seminar "Catalysis-94", St.Petersburg, Russia. Proceed. of Seminar "Urgent Problems of Catalysts Manufacturing and Large-Scale Application of Catalysis", Novosibirsk, Russia. 2 (1994) 177-178.

In the present paper we discuss the main principles of the design of oil cracking catalysts, with regard to the size of zeolite particles, their morphology, matrix pore sizes and relations between the matrix pore size and the zeolite particle diameter.

Using the principles of design, we have compared the catalytic properties of a very promising catalyst for cracking with a widely-used one.

CARBON MONOLITHS FOR ENVIRONMENTALLY SAFE GALVANIC PROCESSES

V.K. Duplyakiin, O.N. Baklanova, V.V. Shim, V.K. Varentsov

4th European East-West Conf.&Exhibition on Materials&Processes, St.Petersburg, Russia, Abstracts, (1993) 20.

We have isolated electrochemically the ions of heavy metals from diluted aqueous solutions with a flow electrolyzer, containing a carbon monolith cathode, 13 mm in diameter with 0.35 mm cells. If the solution circulates at 1.0-1.8 mL/min through the electrode (cathode), the copper ion concentration decreases from 100 to 50 mg/L during one washing water exchange in the catholyte. Moreover, the content of organic admixtures drops to 0. The latter is associated with the porous structure of the material, whose specific adsorption surface is $200-300 \text{ m}^2/\text{g}$.

NEW CARBON AND CARBON CONTAINING MATERIALS FOR CATALYSIS, MEDICINE AND ENVIRONMENT PROTECTION

O.N. Baklanova, V.Yu. Davydova, V.K. Duplyakin, M.L. Shchipko* (Ins. of Chemystry and Chemical Technology SB RAS, Krasnoyarsk, Russia)

4th European East-West Conf.&Exhibition on Materials and Processes, St.Petersburg, Russia. Abstracts, (1993) 21.

We have designed technology producing honeycomb carbon materials. The channel diameter is 0.5 mm, wall width is 0.3 mm, outer diameter is 10-50 mm. These materials have a porous structure with the following parameters: total pore volume 0.6-0.8 cm³/g, specific adsorption surface 200-400 m²/g, efficient pore radius 300-500 Å, strength 30-50 kg/cm².

Honeycomb carbon materials were tested as hemosorbents for blood purification. They appeared to be very efficient for the isolation of various poisons. After one pass of blood through the hemosorbent, the content of blue pus decreases by 28-53%. Moreover, the formed elements (such as thrombocytes) are less deformed, as compared to the granulated hemosorbents, since there is no turbulence as blood runs through the monolith channels.

GAS-PHASE COMPOSITION INFLUENCE ON CATALYSTS DURING FUEL DEAROMATIZATION

K.S. Gulyaev, N.M. Ostrovskii, A.N. Startsev

1st Russia-Japan Joint Symp. on Petroleum, Natural Gas and Petrochemistry, Yuzhno-Sakhalinsk, Russia. Proceed., (1993) 130-131.

The activity of sulphided Ni-Mo(W) catalysts during fuels dearomatization (HDA) has been examined to elucidate the active sites poisoning by sulphur-organic compounds (RS). We suggest a mechanism of a mutual transformation of active sites for HDS and HDA. We have studied the effect of temperature and RS-, H_2 concentrations on the transition regimes.

LUMPING ANALYSIS OF COMPLEX REACTION MECHANISMS. I. EQUILIBRIUM SYSTEMS

S.L. Lebedeva, N.M. Ostrovskii, S.I. Spivak

Kinet.Katal., 34 (1993) 171-175.

Here we consider the lumping analysis of complex reactions under equilibrium. For the firstorder reactions, the expressions for the equilibrium constants of the lumping system were directly derived through the equilibrium constants of original system. We propose the lumping analysis procedure for the higher order reactions. Some examples are presented.

CATALYTIC REACTIONS ACCOMPANIED BY CAPILLARY CONDENSATION. I. FORMULATION OF THE PROBLEM

N.M. Ostrovskii, N.M. Bukhavtsova, V.K. Duplyakin

React.Kinet.Catal.Lett., 53 (1994) 253-259.

Capillary condensation was found to accompany gas-phase catalytic reactions, in particular motor fuel hydrotreatment. Reaction conditions appear to differ significantly in large pores (filled with gas) and in small ones (filled with liquid). Regarding capillary condensation we explain the "strange" dependences observed in this study or described in the literature. We have simulated jet fuel dearomatization taking into account capillary condensation.

THE ROLE OF ELECTRON-DEFFICIENT PLATINUM IN THE MECHANISM OF PARAFFIN DEHYDROCYCLIZATION

N.M. Ostrovskii, Yu.K. Demanov, V.K. Duplyakin

lst Russia-Japan Joint Symp. on Petroleum, Natural Gas and Petrochemistry, Yuzhno-Sakhalinsk, Russia. Proceed., (1993) 175-176.

Pt°/SiO₂, Pt°/Al₂O₃ and (Pt°+Pt²⁺)/Al₂O₃ catalysts were tested. Hexane and heptane reactions as well as selective poisoning of active sites were examined by the pulse technique. The experimental data and calculation results allowedus to propose a reforming reaction network illustrating the role of Pt°, Pt²⁺ and acid active sites. We have established that Pt²⁺ is responsible for N₅→N₆ isomerization thus increasing the aromatization activity

KINETIC MODEL FOR COKE DEACTIVATION OF SUPPORTED PLATINUM-ALUMINA CATALYSTS

O.A. Reutova, N.M. Ostrovskii

Izv. Vuzov, ser. Khim. Tekhnol., 7 (1993) 64-71.

Kinetic model of deactivation by coking for polyfunctional platinum-containing reforming catalysts was proposed. It is based on a poisoning mechanism for each type of active sites: the active sites of Al_2O_3 support are coked according to the polylayer consecutive scheme; the active sites of electron deficient Pt^{2+} are coked according to the monolayer deposit with self-regeneration by H_2 ; the "metallic active sites (Pt^o) are deactivated according to "compensated break-up" mechanism.

[†] J.H.Block deceased July 23, 1995

V.M.Mastikhin deceased February 8, 1995

V.Yu.Mashkin deceased October 21, 1994

A.L. Vishnevskii deceased March 3, 1995

K.I.Zamaraev deceased June 26, 1996

ADVERTISEMENT PAGES

, · ·

INTERNATIONAL CENTER FOR CATALYST'S CHARACTERIZATION AND TESTING

INTRODUCTION

The International Center for Catalyst's Characterization and Testing was founded in 1992. In its work the Center uses the powerful potential of the Boreskov Institute of Catalysis of the Siberian Branch of the Russian Academy of Sciences, which is the biggest in the world specialized institute working in the field. The Institute carries out fundamental and applied studies practically in all fields of catalysis: structural and mechanistic characterization at the molecular level of various catalysts and catalytic reactions, chemistry of catalyst preparation, kinetic studies of catalysis, mathematical modeling and engineering of catalytic reactors and processes. development and commercialization of new industria l processes. catalysts and Sophisticated instruments for the in situ analytical control of catalyst state and reaction mixture composition, including the instruments for adsorption. kinetic. structural and spectral studies is available at the Institute. All this allows to obtain within a short time a unique combination of




Fig. 1. This is a vivid illustration of the worldwide recognition of the Institute activity.

data about the structure of active centers, detailed reaction kinetics and mechanism, and to use these data for a purposeful design of new catalysts and catalytic technologies.

INTERNATIONAL ADVISORY BOARD

The International Advisory Board of the Center consists of the following specialists of the world renown:

1. Zamaraev K.I.†	Boreskov Institute of Catalysis Chairman, Russia	
2. Bal'zhinimaev B.S.	Boreskov Institute of Catalysis	Russia
3. Bell A.T.	University of California	USA
4. Block J.H. †	Fritz-Haber Institute	Germany
5. Gryaznov V.M.	Peoples Friendship University	Russia
6. Lovink H.J.	Akzo Chemical International	the Netherlands
7. Moiseev I.I.	Kurnakov Institute of General	Russia
	and Inorganic Chemistry	

8. Parmon V.N.	Boreskov Institute of Catalysis	Russia
9. Rao C.N.R.	Indian Institute of Science	India
10. Somorjai G.A.	University of California	USA
11. Tamaru K.	University of Tokyo	Japan
12. Thomas J.M.	Royal Institute	UK
13. Van Santen R.A.	Eindhoven University	the Netherlands
14. Vedrine J.C.	Institute de Researches sur la Catalyse	France
15. Zhidomirov G.M.	Boreskov Institute of Catalysis	Russia

MANAGEMENT

Scientific supervisor of the Center is Academician Kirill I. Zamaraev[†]. Executive Director of the Center is Professor Bair S. Bal'zhinimaev.

ACTIVITY

These are the main directions of the Center's activity in 1994:

- Standardization and certification of the physico-chemical properties of catalysts and supports as well as of various measuring devices;
- Characterization of catalysts and supports by modern physical methods;
- Execution of particular bi- and multilateral projects with foreign partners in the field of catalysis.

RESULTS OF ACTIVITY

The developed standard techniques for measuring the porous structure, chemical and phase composition of disperse materials, as well as their strength properties were generalized and matched with the Russian State Standard demands and international standards. Thus, a new Testing Center appeared, which was successfully accredited by the Russian State Committee for Standardization, Metrology and Certification in the following domains:

- 1. Measurement of grain composition and bulk density.
- 2. Measurement of density and porosity.
- 3. Determination of chemical composition (mass fractions of moisture, metals, metal oxides, salts, ions, acid-insoluble sediments as well as of nitric-, oxygen- and carbon complexes).
- 4. Measurement of ash content and pH of water extracts.
- 5. Estimation of adsorption and dynamic activity.
- 6. Determination of permeability.
- 7. Determination of texture characteristics (specific surface, active specific surface, pore volume).
- 8. Measuring of mechanical strength (crushing and attrition strength).

Research-methodological works on the preparation of standard porous-structure samples used, in particular, for the pore size distribution measurings, are still in progress. Presently, the calibration technique of setups measuring the specific surface area with the corresponding standard samples is used by foreign companies (Sy-Lab, Micromeritics).

A new home device SORBTOMETR-3.1 intended for the measuring of total and partial surfaces of dispersed materials has been metrologically certified.




Fig. 2. The adsorber device of SORBTOMETR-3.1.

Particular scientific-research projects in the field of fundamental catalysis attract a lot of the Center's activity. Financial support of the International Association INTAS allowed to transform some traditional bilateral projects to multilateral one. Thus, the Leiden University (the Netherlands) and L'vov University (the Ukraine) has recently joined a conventional colloboration between the Institute of Catalysis and the Fritz - Haber Institute (Germany). In 1993 three projects were supported by INTAS:

Project 1. Heterogeneous Catalysis on the Atomic Scale: Oscillating Surface Reactions and Related Phenomena

Project coordinator:		
Professor J.H. Block [†]	Fritz-Haber Institute	Germany
Participants:		
Dr. V. Gorodetskii	Boreskov Institute of Catalysis	Novosibirsk, Russia
Dr. Yu. Sukorskii	L'vov University	the Ukraine
Professor V.K. Medvedev	Institute of Physics	the Ukraine
Dr. B. Nieuwenhuys	Leiden University	the Netherlands

Using the Field Ion Microscopy, the dynamic behaviour of hydrogen oxidation on a monocrystal Pt(100) and on a polycrystal platinum has been elucidated. On the latter, the reaction rate exhibits auto-oscillations as self-propagating autowaves, which are caused by dynamic interaction between various micro-faces. This fact is of prime importance for heterogeneous catalysis since it proves that the catalyst surface is not a superposition of catalytic properties of isolated faces. This experiment is nicely reproduced during numerical and simulation modeling of the system. Data are reported at the International conferences and published in some foreign journals.

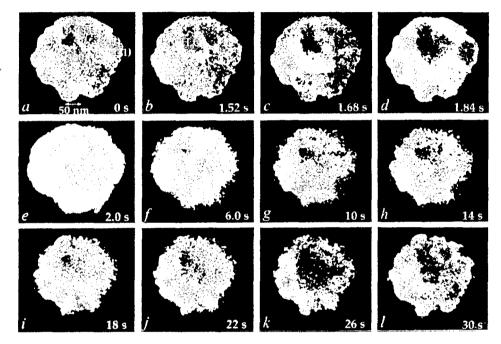


Fig. 3. Sequences of field ion microscopy (FIM) images from a Pt tip with 180 nm radius under constant conditions of catalytic oxidation of hydrogen.

Project 2. Pollution Control by Catalysis

Project coordinator:

Professor R. Fehrmann	Technical University of Denmark	Lyngby, Denmark
Participants:		
Professor B.S. Bal'zhinimaev	Boreskov Institute of Catalysis	Novosibirsk, Russia
Dr. S. Boghosian	Institute of Chemical Engineering & High Temperature Chemical Processes	Patras, Greece
Dr. G. Hatem	Universite de Provence	Marceille, France

The goal of this project is to elucidate the molecular structure of vanadium catalysts, serving SO₂ and NO_x utilization from wet waste gases, in order to improve the latter. This year, new data on the alloy structure of vanadium catalysts, containing Cs additives, were obtained. A phase diagram of a system KHSO₄-K₂S₂O₇, simulating the alloy wetting, was built. Alloy phase conversions providing the catalyst deactivation were simulated with the Monte Carlo method.

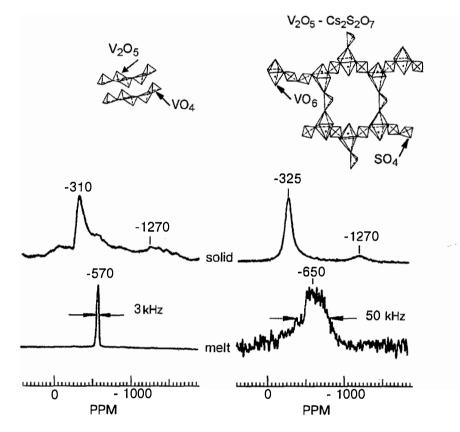


Fig. 4. Simulated structure of vanadium species present in V₂O₅-Cs₂S₂O₇ melts.

Project 3. The Partial Oxidation of Light Hydrocarbons in Electrochemical Devices under Mild Conditions

Institute of Energy Transformation&Accumulation	Messina, Italy
Boreskov Institute of Catalysis	Novosibirsk, Russia
University of Turin	Italy
Institute of Organic Chemistry	Moscow, Russia
Institute of Catalysis&Petrochemistry	Spain
	Transformation&Accumulation Boreskov Institute of Catalysis University of Turin Institute of Organic Chemistry

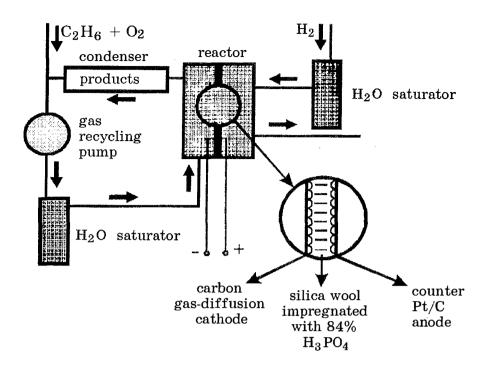


Fig. 5. Schematic diagram of the experimental set-up with gas electrochemical cell.

This project is focussed on the development of new technologies of lower paraffins selective oxidation in electrochemical devices of a fuel-cell type.

A 95% selectivity towards useful products (acetaldehyde, 65%; ethanol, 35%) can be obtained, when ethane is oxidized by molecular oxygen, previously activated via the cathode current flow through a carbon gasdiffusion electrode. The molecular oxygen activation appears to proceed through the hydrogen peroxide formation on the carbon cathode. Reaction is assumed to proceed via the radical chain mechanism.

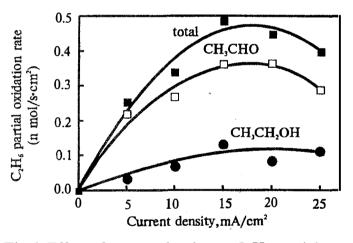


Fig.6. Effect of current density on C_2H_6 partial oxidation rate in gas electrochemical cell over carbon membrane (Teflon content 30 wt %. Nafion loading 20 wt %) at 343 K.

Additional financial supply of these projects by INTAS has enabled to intensify the scientific exchange, both short- and long term, thus to accelerate research studies. In the framework of this multilateral collaboration 7 visits have been done, 15 works with joint results were accepted for publication.

In 1994 five more projects were supported by INTAS:

1. Fundamental Studies of Electrochemical Promotion in Heterogeneous Catalysts

Project coordinator: Dr. S. Bebelis	University of Patras	Greece
<i>Participants:</i> Prof. V.A. Sobyanin Prof. W. Gopel Prof. R.M. Lambert	Boreskov Institute of Catalysis Universitat Tubingen University of Cambridge	Novosibirsk, Russia Tubingen, Germany UK

2. The Role of Peroxometal Complexes in Oxidations Related to Synthetically, Environmentally and Biologically Relevant Processes

<i>Project coordinator:</i> Prof. G. Modena	Universita'di Padova	Padova, Italy
Participants:		
Prof. K.I. Zamaraev [†]	Boreskov Institute of Catalysis	Novosibirsk, Russia
Prof. I.L. Moiseev	Kurnakov Institute of Inorganic&General Chemistry	Moscow, Russia
Prof. J. Muzart	Universite de Reims Champahne	Ardenne, France

3. Novel Membrane Materials for Environmental Protection Control

<i>Project coordinator:</i> Prof. F. Drioli	University of Calabria	Italy
<i>Participants:</i> Dr. O.M. Ilinitch	Boreskov Institute of Catalysis	Novosibirsk, Russia
Prof. N. Plate	Topchiev Institute of Petrochemical Synthesis	Moscow, Russia
Prof. V. Soldatov Prof. H. Strathmann	Institute of Physical Organic Chemistry University of Twente	Minsk, Belarus the Netherlands

4. Polysiloxanes: Promising Materials for the Preparation of new Absorbents, Catalysts and Metal-Extractants

Project coordinator:		
Dr. V. Parish	University of Manchester Institute of	Machester, UK
	Science&Technology	
Participants:		
Prof. N.N. Kundo	Boreskov Institute of Catalysis	Novosibirsk, Russia
Prof. Yu.L. Zub	Institute of Surface Chemistry	Kiev, the Ukraine
Prof. V.A. Kogan	Rostov State University	Rostov, Russia
Prof. U. Schubert	Technische Universitat	Wien, Austria

5. Optimization of Parameters Intervening under Construction of Ergonomic Reactor Efficient in the Degradation of Industrial Pollutants

<i>Project coordinator:</i> Dr. J. Kiwi	Institute of Chemical Physics	Losanna, Switzerland
<i>Participants:</i> Prof. E.N. Savinov Prof. D. Bonemann	Boreskov Institute of Catalysis Institute of Transformation of Solar Energy	Novosibirsk, Russia Gannover, Germany
Dr. S. Pulgarin Dr. V.V. Nikandrov Prof. V.N. Troitskii	Institute of Bioengineering Institute of Biochemistry Institute of New Chemical Problems	Losanna, Switzerland Moscow, Russia Chernogolovka, Russia

In 1994, traditional bilateral collaboration with several European institutions persisted. The most promising connections are with the Munich University (Germany), Royal Institution (UK), Institute of Transformation of Solar Energy (Italy), Universities of Bologna and Turin (Italy) and University of Zhirone (Spain). More than 30 publications are published and accepted for publication in home and foreign magazines. Commercial agreements for searching research works are concluded with companies of USA, Europe and South Korea.

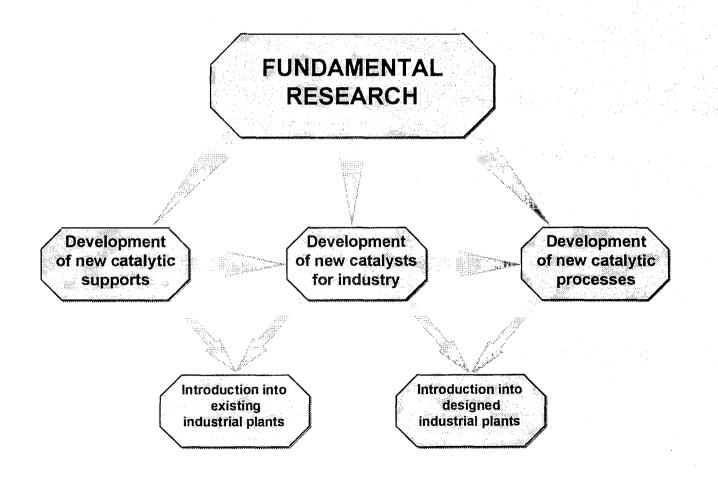


R&D activity areas

Fundamentals of homogeneous Automation of and heterogeneous catalytic catalysis and research catalysis by enzymes **Development** of new and Fundamentals of improvement of catalyst existing catalysts preparation and catalytic processes **Mathematical** modeling and Information chemical technologies engineering of in catalysis catalytic processes

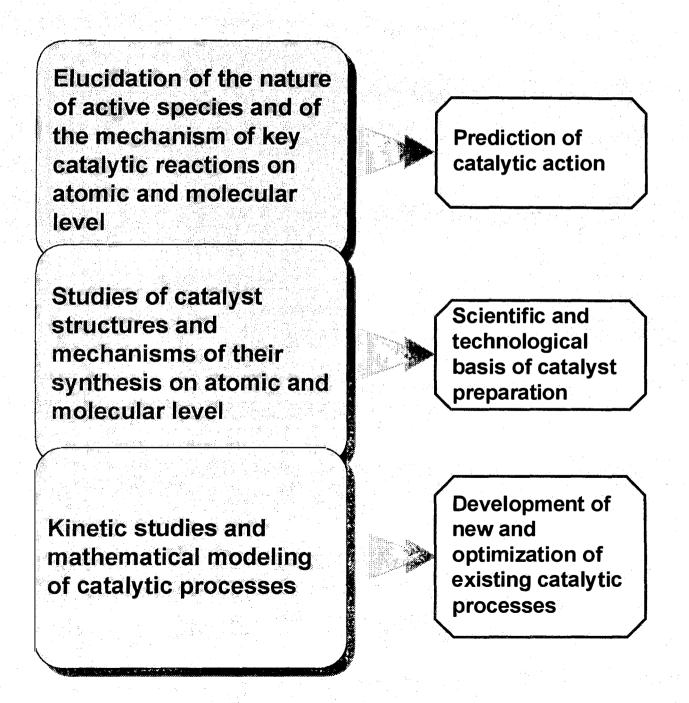


Strategy for new generation catalysts and catalytic processes





Strategy for fundamental research



91



R&D capabilities

Analytical (composition of catalysts and catalytic reaction products)

- Differential dissolution
- > Chromatography
- Superrapid chromatography
- Mass spectrometry

Adsorptive (specific surface area, pore structure, adsorption heat)

- > Porosimetry
- Calorimetry

Kinetic

- > Gradientless and integral differential reactors
- > Fast relaxation technique
- ➤ Stop flow technique

Physical

- X-Ray diffraction
- Electron microscopies
- ➤ EXAFS
- > X-Ray spectroscopy
- > VUV electron spectroscopy
- > UV-VIS electron spectroscopy
- Vibrational spectroscopies (IR and Raman)

- > NMR
- ESCA (XPS and UPS), Auger spectroscopy
- ➤ LEED
- ➤ HREELS
- > Ionic Cyclotron Resonance
- > Radiochemical methods
- > Flash photolysis and radiolysis
- > X-Ray tomography

≻ ESP



New catalyst supports

- A systematic set of alumina supports prepared through the same technology
- Catalyst supports of very high mechanical strength for fluidized and moving catalyst beds
- Ceramic and carbon monoliths
- Mechanically strong carbon supports with adjustable porous structure
- Mechanically strong supports for immobilization of enzymes
- > Aerogels

New industrial catalysts

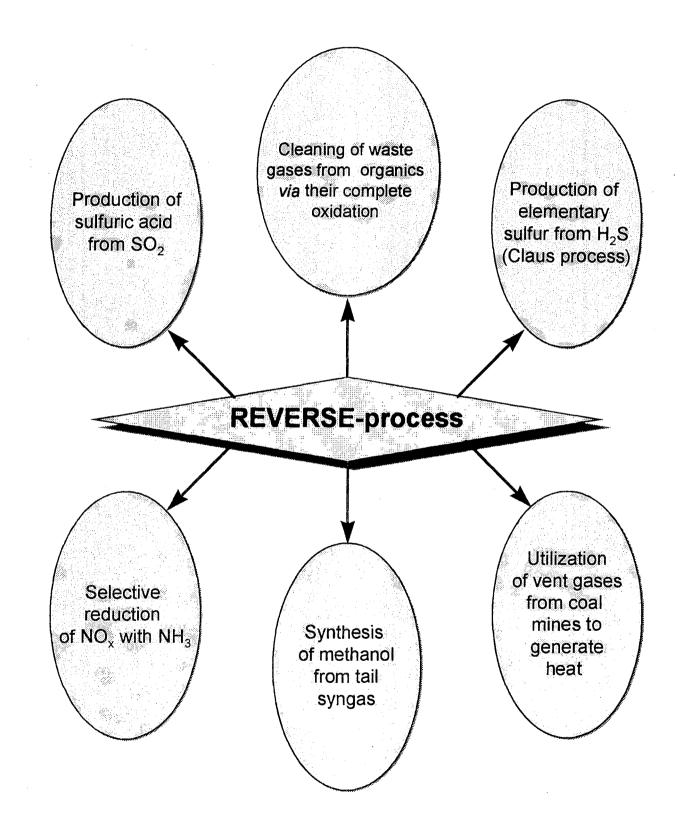
- Catalysts for inorganic synthesis
- Catalysts for organic and fine synthesis
- > Catalysts for olefin polymerization
- Catalysts for oil processing
- Catalysts for treatment of gaseous and liquid wastes of industries, energetics, transport, etc.
- Catalysts for treatment of technological gases
- ➤ High silica zeolites



New catalytic technologies owned by BIC

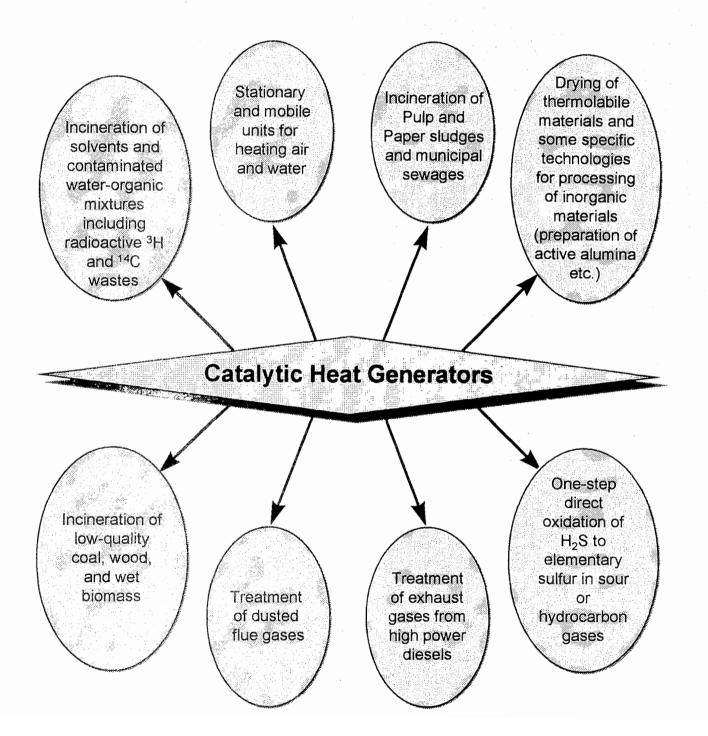
- A family of new unsteady-state technologies in catalysis -"Reverse- process"
- A family of technologies based on combustion in a fluidized catalyst bed ("Catalytic Heat Generators")
- Catalytic combustion using honeycomb and mat catalysts
- "Chemical Heat Accumulators"
- Processing of oil, natural gas and coal
- > Large-scale inorganic synthesis
- > Catalytic technologies for environmental protection
- > Production of food, medicines and biopreparations:
 - ✓ Direct gas-phase oxidation of β -picoline to nicotinic acid
 - ✓ Synthesis of vitamins K and E
 - \checkmark Synthesis of xylidine and other fine organics
- > Catalytic partial oxidation:
 - Oxidation of methanol in an adiabatic catalyst bed to produce formaldehyde
 - ✓ Direct oxidation of methanol to formic acid
 - ✓ Partial oxidation of aromatics with N₂O
- Purrification of hydrocarbon-containing gases from H₂S via its partial oxidation to sulphur





CO PAR

BORESKOV INSTITUTE OF CATALYSIS





R&D activities for ecology

Impurity	Contributor	BIC's technology
SO2	 Waste gases from metallurgy and chemical industry Natural gases Oil-refinery flue gases Effluents of power plants 	 REVERSE unsteady-state processing of sour gases to produce sulfuric acid**** Liquid-phase purification to produce sulfur commercially*** New catalysts for Claus process***** REVERSE-Claus process** Catalytic treatment of waste gases of Claus processes***
H₂S	 Flue gases of metallurgy and chemical industry Natural gases Oil-refinery flue gases Geothermal gases Offgases from wells 	 Liquid-phase purification to produce sulfur commercially*** New catalysts for Claus process**** Catalytic treatment of waste gases of Claus processes*** One-step cleaning of H₂S-containing gases in a fluidized catalyst bed
NO _x	 Technological and industrial flue gases Exhausts from internal combustion engines Flue gases of power plants 	 REVERSE unsteady-state cleaning**** Honeycomb and granular DeNOx catalysts*** Selective catalytic reduction with ammonia** Liquid-phase catalytic reduction**
As ₂ O ₃	Waste gases of sealteries	Liquid-phase treatment to produce arsenicum sulfide***
CO	 Technological and industrial flue gases Exhausts from internal combustion engines 	 REVERSE unsteady-state cleaning**** Cleaning in a fluidized catalyst bed*** Adsorptive and catalytic treatment*** Honeycomb and granular catalysts for converters***
organics	 Technological and industrial flue gases Products of incomplete combustion of organic fuels Wastewater (including municipal sewages) Sludges of water cleaning units 	 REVERSE unsteady-state cleaning**** Cleaning in a fixed catalyst bed**** Cleaning in a fluidized catalyst bed*** Catalytic gas heaters*** Mixing gaseous air heaters****

**** commercial scale; *** semi-works scale;

** pilot installation; * R&D

ļ

LEADING SCIENTISTS OF THE BORESKOV INSTITUTE OF CATALYSIS

ANDRUSHKEVICH Tamara Vitalievna, doctor of chemical sciences (1994)¹, Head of the Laboratory.

Tamara V. Andrushkevich studies successfully the regulations of catalytic effect of oxide systems on the partial oxidation of organic compounds. The mechanism and kinetics of oxidation and ammoxidation of propylene, acrolein, N-containing heterocycles belong to the sphere of her activities. She has established the redox mechanism for selective reactions. The principles of catalyst selection to oxidize acrolein to acrylic acid were developed on the assumption of the main role of the binding energy of surface intermediates. The role of acid-base and redox properties of the catalysts was recognized.

Tamara V. Andrushkevich contributes considerably to the design of commercial catalysts for the twostage propylene oxidation to acrylic acid and for propylene ammoxidation.

At present, she designs the processes of the heterogeneous-catalytic gas-phase oxidation of formaldehyde to formic acid and of β -picoline to nicotinic acid.

ANIKEEV Vladimir Il'ich, doctor of technical sciences (1992), senior researcher.

The research interests of Vladimir I. Anikeev include the mathematical simulation of multiphase processes, catalytic reactors and chemical-technological schemes, experimental kinetic studies of catalytic processes and catalyst activity; characterization of heat- and mass transfer, studies in the fields of nontraditional power engineering, as well as development of new energy resources and energy saving plants and technologies on the basis of thermochemical catalytic reactions, coal and biomass thermochemical conversion.

Vladimir I. Anikeev has initiated and developed a new scientific direction - an application of thermochemical catalytic processes in power engineering. He developed novel catalytic reactors/receivers of the concentrated solar flux and proposed new experimental and theoretical methods to analyze the efficiency of these reactors; guided the construction of pilot plants for energy conversion and transfer of energy based on the closed thermochemical cycles proposed new schemes of heat-recovery installations; designed soft ware to calculate and analyze exergy efficiency and to optimize numerous chemical catalytic processes and schemes.

ANUFRIENKO Vladimir Feodosievich, doctor of chemical sciences (1993), Head of the Research Group.

Vladimir F. Anufrienko is an expert in the ESR spectroscopy. He has revealed a covalent metal-ligand bond in a new family of chelate compounds of copper(II) and suggested a mechanism of a far distant delocalization of unpaired electron in the chelate complexes. Vladimir F. Anufrienko has registered the effect of ligand exchange on the ESR spectra of copper(II) complexes in solutions. He was the first to prove the equatorial forms of copper(II) complexes to form.

Vladimir F. Anufrienko revealed the effect of a concerted arrangement of copper ions and other paramagnetic ions caused by the Jahn-Teller cooperative effect in various oxide systems and oxide catalysts.

¹ Scientific degrees are specified according to the Russian classification, which correlates with the common one as follows: candidate of chemical sciences (or other sciences) - Ph. D.

doctor of chemical sciences (or other sciences) - D. Sc.

Professor (scientific title, provided by certificate) - University Professor

During 20 years of his research activity he described some important peculiarities of the ESR spectra of titanium catalysts for polymerization.

He is also known for his fundamental results concerning the ESR of carbons, cokes and carbon mesophase structures. These results were used to understand deactivation in methanol conversion over zeolite catalysts.

AVDEEVA Lyudmila Borisovna, candidate of chemical sciences (1977), Head of the Research Group.

Lyudmila B. Avdeeva has developed the technique for a nonoxidative catalytic conversion of methane (natural gas) to carbon and hydrogen.

She has developed the principles for obtaining coke-resistant metal catalysts and for producing a novel graphite-like carbon material - catalytic filamentous carbon (CFC).

BAL'ZHINIMAEV Bair Sadypovich, doctor of chemical sciences (1991), Executive Director of the International Centre for Catalyst Characterization and Testing.

Kinetics of heterogeneous catalytic reactions, reaction and chemical engineering belong to the sphere of his activities. His knowledge of kinetics and catalytic reaction mechanisms allows him to design and improve catalysts, catalytic processes and techniques of catalyst testing.

Bair S. Bal'zhinimaev has developed experimental procedures to characterize the kinetics of fast processes on heterogeneous catalysts. He studied the recently developed unsteady state kinetics of ethylene epoxidation, SCR of NO_x and SO_2 oxidation, as well as the oxidation of o-xylene to phthalic anhydride based on the detailed knowledge of active sites structure, and reaction mechanism.

BARANNIK Georgii Borisovich, candidate of chemical sciences (1977), Head of the Laboratory.

The domain of his research acitivity includes the effect of reaction medium on the heterogeneouscatalytic reaction mechanism, synthesis and study of oxide catalyst active component, processes and catalysts for environmental control.

Recently he became deeply involved in a new trend - chemical design and formation of structured heterogeneous catalysts - ceramic and composite monoliths.

Original monolith catalysts for DENOX process and complex purification of industrial waste gases have been developed on the basis of domestic raw materials. Studies of several new monolith supports and catalysts for some novel catalytic processes are in progress.

BOBROV Nikolai Nikolayevich, candidate of chemistry (1974), Head of the Laboratory.

Nikolai N. Bobrov is the expert in experimental kinetic methods applied for catalysis. His nowadays activity concerns the standardization of control over catalysts and supports; equipment for testing catalysts activity, overall and active surface of catalysts and supports. Nikolai N. Bobrov is also occupied by designing the express analyzers of gas and gas/vapor compositions, devices for reference gas mixtures preparation. His scientific activity concerns kinetics of oxidative conversion of methane and other hydrocarbons. He designs the education accessory software to investigate the formal kinetics of steady-state heterogeneous processes.

BUYANOV Roman Alekseevich, doctor of chemical sciences (1972), Professor (1976), Honoured Scientist of Russia, the Associate Member of the Russian Academy of Sciences, Lenin Prize Winner, Head of the Laboratory.

Professor Roman A. Buyanov developed a basis for building the theory of low-soluble hydroxides crystallization via the oriented growth and the theory of polynuclear hydroxo complexes formation and that of condensed systems of low-soluble hydroxides in mother liquors. Accounting for the NMR data, he has developed the theory of magnetic mechanism of ortho-para hydrogen conversion. He studied also the radical chain mechanism of catalytic pyrolysis. Thus, the role of the heterogeneous initiation, chains break and propagation over the catalyst surface has been elucidated.

Prof. Buyanov also investigated the mechanism of the carbide cycle in coke deposition and the stage mechanism of carbon oxidation in catalyst regeneration. He developed the scientific principles for the synthesis of carbon-mineral supports, adsorbents, catalysts and composites. Prof. Buyanov studied the reasons of catalyst deactivation and destruction and accomplished their first scientific classification. New mechanisms of activation were applied to prepare and process the catalysts. He made a significant contribution to the development of the general theory of catalysts preparation. He supervises various all-Russian conferences concerning the scientific principles of preparation and technologies of catalyst, and the problems of catalysts deactivation also. Many commercial catalysts have been obtained in his laboratory, among them are the catalysts for dehydrogenation and sulphur removal via the Claus method etc.

DAVYDOV Anatolii Aleksandrovich, doctor of chemical sciences (1990), Professor (1990), Head of Laboratory.

Using the IR spectroscopy, Prof. Anatolii A. Davydov studies the structure and properties of surface and surface complexes forming as simple and complex molecules adsorb on the oxide catalysts, and as reactions proceed on the surface of solids. He studies the mechanism of heterogeneous catalytic reactions by the IR spectroscopy analysis of surface intermediates.

DUPLYAKIN Valerii Kuzmich, doctor of chemical sciences (1990), Director of Omsk Department of the Boreskov Institute of Catalysis.

Valerii K. Duplyakin is an expert in the field of hydrocarbons catalytic conversion.

His research activities concern the design of oil-refining and petrochemical catalysts. He contributed magnificently to the chemistry and technology of the main stages of supported catalysts preparation; to molecular design of the catalyst active component for reforming and isomerization. He commercialized a series of reforming catalysts and new technologies for supported catalysts production.

He initiates the design of new materials based on carbon and complex oxides, which have unique properties. He suggested a new method of hydroxides production allowing to design complex oxides and catalysts at the atomic level.

FEDOTOV Martin Aleksandrovich, doctor of chemical sciences (1991), senior researcher.

Martin A. Fedotov is a top specialist in NMR application to studying the structural and catalytic properties of coordinated compounds of molybdenum, tungsten and metals of Pt group in solutions. He has studied a generation of hydroxides obtained from pure and mixed solutions of salts of aluminium and

transition elements of the 1st row. He also investigated the structure and catalytic properties of heteropoly molybdates in solutions and tungstates of various composition possessing transition metal ions, as well as the structure and catalytic properties of platinum metal complexes in solutions.

FENELONOV Vladimir Borisovich, doctor of chemical sciences (1986), Head of Laboratory.

In his research activities he studies and simulates the porous structure (texture) and adsorption properties of catalysts and adsorbents, mechanism of their structure formation at different synthesis stages, develops the methods of adsorption and mercury porosimetry to study the structure of porous solids.

Vladimir B. Fenelonov has developed the physico-chemical principles of texture generation for a set of standard catalysts and supports via successive technological stages of their synthesis; elucidated the surface-capillary and colloidal mechanisms of texture formation taking into account various geometry in the dispersed system. He also developed methods for interpreting the data of adsorption and mercury porosimetry.

At present he studies how the texture of porous carbon materials forms. His monograph "Porous Carbon" dedicated to this subject will be published in 1996.

GORODETSKII Vladimir Vladimirovich, candidate of chemical sciences (1974), senior researcher, Head of the Research Group.

The main object of his scientific interest is to understand fundamentally the mechanism of low temperature surface processes related to catalysis by platinum metals. Rate oscillations and related concentration wave propagation, the activity of different adsorption states of reactants (molecular or atomic) and induced-surface structural changes in the course of reactions are now the hot topics in model reaction studies (H₂+O₂, CO+O₂, NO+H₂, NH₃+O₂). The primary emphasis is to attack deeper the insights of catalytic processes at the atomic and molecular levels.

IONE Kazimira Gavrilovna, doctor of chemical sciences (1981), Professor (1988), Head of Laboratory, Director of Scientific Engineering Center "ZEOSIT".

Prof. Kazimira G. Ione focusses on developing scientific approaches to the synthesis and characterization of acid-base zeolite catalysts. She has magnificantly contributed to the creation of scientific basis of zeolite synthesis, design of zeolite catalysts and zeolite-based catalysis in the basic and fine organic syntheses.

Under her supervision her team has developed catalytic systems and process principles to produce unleaded high-octane-number gasolines from different hydrocarbon raw materials. Many reactions of basic and fine organic syntheses to produce alkyl aromatics, nitrogen containing compounds using environmentally friendly technologies were designed.

The industrial production of zeolite catalysts and commercial installations catalytically synthesizing motor fuels, designed and patented by Prof. Ione and co-workers, successufully operate now.

ISMAGILOV Zinfer Rishatovich, doctor of chemical sciences (1988), Professor (1990), Head of the Department of Environmental Catalysis.

Prof. Zinfer R. Ismagilov is a well-known specialist in the field of environmental catalysis. His scientific interests are focussed on the development of environmentally friendly technologies, catalytic methods of wastes utilization and environmental control. He has elucidated the mechanism of hydrogen oxidation on

oxides; the kinetics and mechanism of oxidation of organic substances and the mechanism of heterogeneoushomogeneous free radical reactions; designed new technologies to purify waste gases, utilize and recycle liquid and solid residues; developed new spherical alumina supports and catalysts for gas processing and petrochemistry.

Prof. Zinfer R. Ismagilov initiated the development of honeycomb monolith supports and catalysts, used for VOC control, purification of automotive exhausts, DENOX of tail gases from power plants. He supervized the organization of the first line producing monoliths in Russia.

He has invented and patented a new process of the direct catalytic oxidation of hydrogen sulphide to elementary sulphur both in fluidized bed and on a monolith catalyst.

Commercial production of a series of catalytic heaters and appliances was organized using the results of his persistant R&D activities in the field of catalytic combustion.

IVANOV Aleksei Alekseevich, candidate of chemical sciences (1964), Head of Laboratory.

Aleksei A. Ivanov contributed significantly to the studies of catalysts and processes to oxidize sulphur dioxide and aromatic compounds. He investigates the mechanism of catalyst action and catalysis under unsteady-state conditions.

Aleksei A. Ivanov has developed a physico-chemical and mathematical concept to control the effective nonstationary state of catalysts in catalytic oxidation.

He has developed the transition response techniques to study reactions and detailed mechanisms of a series of industrial catalytic processes such as sulphur dioxide oxidation, o-xylene oxidation to phthalic anhydride.

KERZHENTSEV Mikhail Anatolyevich, candidate of chemical sciences (1979), Head of the Research Group.

Mikhail A. Kerzhentsev is an expert in the catalytic combustion, oxidative heterogeneous catalysis using catalysis for environmental protection. His research activities include the study of kinetics of complete oxidation of various organic compounds over solid catalysts, fluidized bed catalytic combustion of organic compounds and wastes, development of catalysts and processes for the direct oxidation of hydrogen sulphide to elemental sulphur.

KHASIN Aleksandr Viktorovich, doctor of chemical sciences (1989), Head of the Research Group.

Aleksandr V. Khasin investigates the isotope exchange of oxygen and nitrogen, ammonia synthesis, reaction of nitric oxide with carbon monoxide, hydrogen and ethylene oxidation over metals. He gave a quantitative analysis of the kinetics of oxygen isotope exchange on silver and that of nitrogen on iron. He also determined the ratio between the rates of nitrogen isotope exchange and ammonia synthesis, which permitted to predict the synthesis rate using the isotope exchange data. He investigated the regulations and simulated quantitatively the catalytic ethylene oxidation on silver.

KIRILLOV Valerii Aleksandrovich, doctor of technical sciences (1986), Professor (1991), Head of the Laboratory.

Valerii A. Kirillov is engaged in the mathematical simulations of chemical reactors; studies on hydrodynamics of multiphase fluids, phenomena of heat and mass transfer upon chemical and phase conversions and application of catalysis to ecology and power engineering.

Prof. Kirillov has developed the theory of simultaneous processes of chemical and phase conversion on a porous grain and in the catalyst layer; suggested a set of technologies for the liquid phase catalytic purification of industrial gases from the sulphur compounds and nitrogen oxides; solved the problems of thermochemical conversion and storage of solar energy via the use of heterogeneous catalysis.

KOCHUBEY Dmitrii Ivanovich, doctor of physico-mathematical sciences (1994), Head of Laboratory.

Dmitrii I. Kochubey contributed a lot to the EXAFS studies of ultradispersed metal clusters, oxides and sulphide materials, and to scanning tunnel microscopy on surfaces.

Dmitriy I. Kochubey has developed the following EXAFS techniques: fluorescence, transmission, overall photocurrent, XEOL (in the International Siberian Centre of Synchrotron Radiation). He also directs the EXAFS studies at this Centre.

He has developed a technique for characterizing the phase composition of supported metal catalysts under unaerobic conditions and various operation modes.

KOZHEVNIKOV Ivan Vasilievich, doctor of chemical sciences (1983), Professor (1990), Head of the Research Group.

Prof. Ivan V. Kozhevnikov is a distinguished scientist known for his expertise in catalysis for organic synthesis. His research interests lie in the area of metal complex and acid catalysis in homogeneous and heterogeneous liquid-phase reactions. He contributed to the mechanistic studies of homogeneous catalysis by the Lewis acids. He also performed an extensive research on palladium catalyzed oxidation of organic compounds (olefins, alcohols, arenes, carbohydrates, etc.).

Prof. Ivan V. Kozhevnikov has made a significant contribution to the acid and oxidation catalysis by heteropolyacids; preparation and characterization of HPA catalysts. He studied the mechanisms of HPA catalytic performance, development novel catalytic methods for the synthesis of fine chemicals (stabilizers, medicines, vitamins (E, K, C, etc.). Some of his innovations were commercialized. In his recent studies he aimed at designing advanced solid acid catalysts based on HPA and related compounds incorporated in novel mesoporous M41S zeolites.

He is the author of more than 150 works, including 32 Russian Patents, 9 reviews and monograph "Catalysis by Acid and Bases".

Since 1993, he works as a visiting professor (joint program on catalysis by HPA and related systems) at the Delft University of Technnology, the Netherlands.

KRIVORUCHKO Oleg Petrovich, doctor of chemical sciences (1990), Head of Laboratory.

Oleg P. Krivoruchko develops theoretical principles of heterogeneous oxide catalysts preparation and related technologies.

He has also developed nontraditional methods for preparing supports and catalysts via thermochemical, mechanochemical and electron-beam activation of solids under conditions far from equilibrium.

He has discovered and studied experimentally the phenomenon of unusual liquid metal-carbon particles formation during the solid-phase interaction between Fe, Co, Ni and amorphous carbon at the temperatures by 500-900°C lower than the melting point of metals and their carbon eutectics. These particles constitute solutions that exhibit abnormally high saturation by carbon (to 50 at.%) and extremely high flowing into the carbon support. When moving, these metal-carbon particles catalyze the transformation of amorphous carbon to graphite.

KUNDO Nikolai Nikolaevich, doctor of chemical sciences (1991), Head of Laboratory.

Nikolai N. Kundo successfully develops catalytic processes in the gas phase and solutions for detoxicating wastes containing sulphur compounds, searches for catalysts resistant to sulphur compounds, and studies catalytic reaction mechanisms.

He has developed the processes for the liquid phase catalytic purification of gases from hydrogen sulphide, yielding elementary sulphur. He pioneered the use of catalysts based on cobalt phthalocyanines for this purpose. Test experiments provided a 95% yield of sulphur and practically complete gas purification from hydrogen sulphide. Heterogeneous catalysts on the basis of cobalt phthalocyanine allow to detoxicate wastes from hydrogen sulphide and mercaptanes.

Studies of H_2S+SO_2 reaction in aqueous solutions produced efficient catalysts for sulphur generation. The process of sulphur removal from the effluent gases containing sulphur dioxide was designed using the data obtained.

KUVSHINOV Gennadii Georgievich, doctor of technical sciences (1992), Head of the Research Group.

The field of his research activities unites the engineering of chemical, mechanical and thermal processes.

Gennadii G. Kuvshinov results come from the mathematical simulation and design of chemical reactors, hydrodynamics and heat- and mass transfer in dynamic dispersed systems (fluidized-, circulating-, moving, vibrant beds), as well as from catalysis application to ecology, power engineering and processing of new carbon materials.

KUZIN Nikolai Alekseevich, candidate of chemical sciences (1982), Head of the Research Group.

Nikolai A. Kuzin designs metal based catalysts, studies microkinetics of chemical reactions with phase transformations and develops chemical technologies related.

He is an expert in catalysis, especially in the design of catalysts for highly exothermal processes, and in macrokinetics theory and chemical technology.

He obtained key results when designing metal based catalysts for the liquid-phase decomposition of hydrogen peroxide and hydrazine. These catalysts are mechanically stable in the gasogeneration. Dr. Kuzin also studies macrokinetic regulations of such processes on the catalyst grain. His studies allowed him to elucidate the essence of physical chemical phenomena proceeding in the gas-phase catalytic decomposition of hydrogen peroxide and hydrazine and to give a mathematical description of these processes in a reactor.

Nikolai A. Kuzin has designed the methods to obtain catalytically active armoured metal membrane materials. These methods in turn allowed him to develop three ways of catalytic gas fuel combustion to produce heat. Such materials are used in catalytic devices (or heaters) allowing to burn the stoichiometric fuelair mixtures at 800-850°C producing no nitrogen oxides. Moreover, the heaters act as heat exchangers.

KUZNETSOV Vladimir L'vovich, candidate of chemical sciences (1978), Head of the Research Group. Director of Information Center of BIC SB RAS.

Vladimir L. Kuznetsov is the expert in synthesing and studying highly dispersed compounds. His scientific interests are focussed on the research and design of supported catalysts immobilizing metal complexes and clusters on the supports of different origin (oxides, carbon). He has also developed the method for transforming disperse diamond to curved graphitic structures (onion-like carbon, surface carbon nanotubes), methods for preparing ultra-disperse magnetic materials.

Vladimir L. Kuznetsov is the organizer and decision maker of the Information Center of BIC SB RAS, responsible for supporting of the databank on catalysis.

LIKHOLOBOV Vladimir Aleksandrovich, doctor of chemical sciences (1983), Professor (1985), Head of Laboratory, Head of the Chair "Catalysis and Adsorption" at the Novosibirsk State University.

Prof. Vladimir A. Likholobov is a well known specialist in the synthesis of heterogenized complexes of metals and application of these new materials for preparing catalysts, sorbents and compozites. He has developed fundamental and methodological approaches to the synthesis of anchored chemicals by the "tailor-made" method providing a wide spectra of chemical compositions and structures of the catalyst active sites and improving the "chemical accuracy" of the synthesis.

He contributed magnificently to the research of processes for activating dihydrogen, carbon monoxide, dioxygen, olefin molecules by transition metal ions, as well as of ligand rearrangements yielding the products of hydrogenation, oxidation and carbonylation of various organics.

Now he is desgning methods for synthesing the surface-functionalized carbon materials which are catalysts and sorbents of a new generation (they serve as key materials to produce dyes, biologically active substrates, fine organics).

MALAKHOV Vladislav Veniaminovich, doctor of chemical sciences (1988), Head of Laboratory.

Vladislav V. Malakhov contributed significantly to the development of such methods as atomic-emission spectroscopy with inductively related plasma; X-ray fluorescence spectroscopy; atomic-absorption spectrophotometry; local X-ray microanalysis; chemical methods of elemental and phase analysis; various chromatographic methods including gas-liquid, gas-adsorption, highly efficient liquid chromatography and supercritical fluid and ionic one; method of chromato-mass spectroscopy for identification of molecular content of samples. He has suggested the theory and methodology for concentrating the micro quantities of inorganic and organic chemicals; methods of elemental and molecular analysis of objects of varius genesis and application.

He has designed a new chemical method for the phase analysis - stoichiographic method for differentiated dissolving allowing to analyze solids of unknown phase composition not using the reference samples of individual phases.

Vladislav V. Malakhov has designed a new type of polycapillar chromatography columns accelerating the chromatographic separation of materials by several orders as compared to the conventional ones.

MASHKINA Anna Vasilievna, doctor of chemical sciences (1973), Professor (1988), Head of Laboratory.

Taking into account the chemical nature of the heterogeneous catalysis, Prof. Mashkina has established a general approach to predicting the catalytic action of materials with respect to sulphur compounds interactions. Her studies of chemical interactions between the reagents and the surface allowed to perform thermodynamically possible but previously unknown reactions and to select efficient catalysts for some particular processes in the inert media involving hydrogen, oxygen and hydrogen sulphide. She supervised the design of efficient catalysts and processes for synthesing alkane thiols, aliphatic- and cyclic sulphides and sulfoxides, sulfolane, thiophenes, methylthiazole. MASTIKHIN[†] Vyacheslav Matveevich, doctor of chemical sciences (1986), Professor (1994), senior researcher, Head of the Research Group.

Prof. Vyacheslav M. Mastikhin studied catalysts and catalytic reactions with radiospectroscopy methods, such as electron spin resonance (ESR) and nuclear magnetic resonance (NMR). At the initial stage of his work he studied with ESR the active component structure in almost all important catalysts. He was the first to investigate how vanadium catalysts for sulphur dioxide oxidation behaive *in situ* and obtained the data on the change of their phase composition as the gas mixture composition and temperature change. Then he turned his efforts towards the NMR spectroscopy. Using the high performance solid state NMR he has developed new approaches to study heterogeneous catalysts. In order to study the sites on heterogeneous catalysts surface, he has developed probes and rotors allowing NMR measurements in sealed tubes rotated at magic angle, and was the first in the field. His work initiated similar studies abroad and helped in their development. To study the catalyst performance *in situ*, he designed probes allowing to analyze at high temperatures (up to 650°C) in reacting gases media. Approaches designed by Prof. V.Mastikhin helped to obtain unique results important for catalysis fundamentals and application. These results help to create new efficient catalysts and to understand the mechanisms of catalytic reactions.

MATVEEV Klavdii Ivanovich, doctor of chemical sciences (1970), Professor (1982), Head of the Research Group.

Prof. Klavdii I. Matveev magnificently contributed to the design and studies of homogeneous catalysts for oxidation in the basic and fine organic syntheses. He pioneered in the homogeneous catalysis with heteropolyacids, which resulted in the production of more than 25 catalysts for various reactions of organic synthesis. He is the author of 48 patents in USSR and 2 patents in 6 European countries.

Nowadays he is predominantly engaged with catalytic synthesis of vitamins K and E.

MOROZ Ella Mikhailovna, doctor of chemical sciences (1989), senior researcher.

X-ray diffraction of highly-dispersed systems is the main field of her research work. Using this method Ella M. Moroz studies the structural and substructural properties of catalysts and supports.

With the up-to-date experimental and numerical methods she has developed X-ray methods to study the multicomponent highly-dispersed materials. The methods are based on the integral analysis of the X-ray intensity curves. Method of radial atomic distribution (RAD) was used to study the phase composition, structure and size of the crystallites of multicomponent catalysts. The criterion of RAD curves reliability was found. The harmonic analysis of diffraction peaks profile was used to identify the crystal dimensions and parameters of crystal distribution and microdistortion. For the first time X-ray analysis was used to determine the structure of low temperature alumina which is of key importance for supported catalysts. Ella M. Moroz characterized the mechanism of interaction between these compounds and promoters.

Ella M. Moroz has studied the structural and substructural characteristics of a series of monometallic supported catalysts Me/(Al₂O₃, C, SiO₂, spinels). (Me = Pt, Ir, Pd, Re, Ni) and bimetallic catalysts of Pt-Me type (Me = Sn, Re, Ru, Ir, Ce, etc.) prepared via various procedures.

NOSKOV Aleksander Stepanovich, doctor of technical sciences (1993), Head of the Chemical Engineering Department.

The main fields of his scientific interests are the mathematical modeling of catalytic fixed bed reactors and forced unsteady-state catalytic processes, development and commercialization of catalytic processes used to protect the environment from wastes containing VOC, SO₂ and NO_x.

At present his interests are focussed on the use of the catalyst surface unsteady state in catalytic processes. He supervises the design and commercialization of new catalytic processes for gas purification under unsteady-state regimes.

PANOV Gennadii Ivanovich, doctor of chemical sciences (1985), Head of Laboratory.

Dr. Gennadii I. Panov studies the mechanism of molecules activation on solid surfaces and its manifestation in heterogeneous catalysis. Using the isotope techniques for the mechanistic studies, he has revealed some general regularities in the activation of diatomic molecules (N_2, O_2, H_2) .

His recent activity relates to the oxidation catalysis over zeolites and searching for new routes in the oxidation organic synthesis.

He and his colleagues has discovered an efficient way for the direct hydroxylation of benzene and other aromatics with nitrous oxide N_2O . This way uses a biomimetic strategy using on a remarkable ability of Fe-complexes stabilized in the zeolite matrix to produce reactive oxygen species similar to the active oxygen in enzyme monooxygenases.

PARMON Valentin Nikolaevich, Corresponding Member of the Russian Academy of Sciences (1991), doctor of chemical sciences (1984), Professor (1991), Head of Laboratory.

Prof. Valentin N. Parmon has developed and studied a large amount of catalysts and photocatalysts for dihydrogen production from water, thermocatalytic systems and devices for the direct conversion of concentrated solar energy and ionizing radiation energy, a new family of materials for chemical accumulation of low-potential heat, systems for CO_2 fixation under mild conditions.

Prof. Parmon carried out the fundamental study on the design of catalysts for water conversion to dioxygen and elucidated the mechanism of this action, unusual adsorption and catalytic properties of high-temperature superconductors, gas phase electrocatalytic reactions of CO_2 reaction and oxidation of light hydrocarbons under mild conditions.

Among his recent works one should mention papers concerning a possible impact of photocatalysis over tropospheric aerosols on the global chemistry of the Earth atmosphere, conceptual basis of application of renewable and nontraditional energetics in Siberia, the role of chemistry and catalysis in the sustainable development of future energetics as well as design of new catalysts and catalytic technologies for the biomass conversion to valuable fuels.

PAUKSHTIS Eugenii Aleksandrovich, doctor of chemical sciences (1992), senior researcher.

Eugenii A. Paukshtis uses the quantitative IR spectroscopy to study the surface of catalysts. He has evaluated the methods for acidity measurements regarding thermodynamic scales. He suggested to use the proton affinity scale to measure the acid sites strength. Now he is working in the field of zeolite surface properties estimation.

He has studied the acidity of different types of zeolites including HY, H Mordenite, H-erionite, *beta*-zeolites, H-ZSM-5. Studying the catalytic reaction mechanisms, he and his co-workers suggested that carbenium ion in aliphatic compounds behaves as a "transition state". He has established a relationship between the catalytic activity and PA (proton affinity) of acid sites.

Now he also works in the field of fluorescence analysis of dispersed metal (Ag) on supports.

PLYASOVA Ludmila Mikhailovna, doctor of chemical sciences (1993), Head of Laboratory.

The domain of her scientific interests encompasses X-ray diffraction for studying polycrystal materials, their development with regard to catalyst peculiarities. Among these methods is the high-temperature X-ray diffraction analysis in controlled media (*in situ* X-ray diffraction analysis); methods studying how the complex oxide catalyst structure forms during all stages of catalyst preparation and operation; methods studying the crystal-chemical peculiarities of complex oxides exhibiting catalytic properties.

Ludmila M. Plyasova has studied how the phase composition and structure of a number of Mo-, Fe-, Cu-containing oxide systems form. Data on the phase transformation, crystal-chemical nature of phases, their thermal stability, reaction medium effect on the phase composition and structure of the phases forming help to understand the mechanism of the catalyst active state formation and to control the catalyst properties.

ROMANNIKOV Vyacheslav Nikolaevich, candidate of chemical sciences (1978), Head of the Research Group.

Vyacheslav N. Romannikov is occupied with zeolite synthesis, study of mechanisms of reactions catalyzed by zeolites and with the design of zeolite containing catalysts.

He has developed the principles of zeolite acidity regulation using chemical modification. The corresponding catalytic system has been elaborated for the highly-selective alkylation of aromatics.

RYNDIN Yurii Alekseevich, candidate of chemical sciences (1977), Head of Laboratory.

Yurii A. Ryndin is engaged in catalysis by the anchored metal complexes. He studies the nature of active sites of supported oxide and metal catalysts via a purposeful synthesis of molecular models of sites resulting from organometallic precursors.

SADYKOV Vladislav Aleksandrovich, candidate of chemical sciences (1978), Head of Laboratory.

Vladislav A. Sadykov studies environmental molecular catalysis, detailed mechanisms of heterogeneous catalytic oxidation and NO reduction, defects of oxide catalyst structures, new routes of catalyst preparation (plasmochemical, hydrothermal, mechanochemical treatments), supported noble metal catalysts promoted by oxides.

He studies the nature of bulk and surface defects of transition metal oxides and their role in the oxidation catalysis; elucidates the mechanisms of the low-temperature CO oxidation on oxides and supported catalysts. He has elaborated a set of cheap, highly active and thermostable catalysts for environmental control using wastless technologies.

SAVCHENKO Valerii Ivanovich, doctor of chemical sciences (1985), Professor (1988), Head of Laboratory.

Using up-to-date physical methods for surface studies, i.e. LEED, Auger and photoelectron spectroscopy, mass-spectrometry and mathematical modeling of catalytic processes, Prof. Valerii I. Savchenko deals with the

atomic structure and electronic properties of single crystal and powdered catalysts; studies the kinetics of adsorption and catalytic reactions, mechanisms of chemisorption and catalysis on metals.

He has established the correlation between the energy and kinetics of adsorption and oxidative catalysis, as well as between the surface structure of metal catalysts and its reconstruction under the influence of the reaction media.

Mathematical modeling methods (differential equations integration, homotopy and Monte Carlo) allowed him to show that during CO oxidation on heterophase systems there may appear super-additive activity at the kinetic conjugation of surface different patches, caused by the surface diffusion (spillover) of CO molecules adsorbed.

SAVINOV Evgenii Nikolaevich, doctor of chemical sciences (1994), Assistant Professor of Physical Chemistry at the Novosibirsk State University (1981).

His research activities concern particulate photoelectro-chemistry, photochemistry, photocatalytic transformations of organic compounds as well as the synthesis and characterization of ultrasmall semiconductor particles. He is also engaged in the heterogeneous photocatalysis, solar- and environmental chemistry. He is the author of more than 70 publications and 5 patents.

SEMIKOLENOV Vladimir Aleksandrovich, doctor of chemical sciences (1994), senior researcher, Head of the Research Group.

Valdimir A. Semikolenov focuses his research activities on the development of new porous carbongraphite materials, design and study of metal complex and highly disperse metal catalysts of platinum group supported on carbon, and on the design of new catalytic processes for fine organic synthesis.

Here are the key results of his studies. (i) He has developed and obtained a new family of porous carbon materials, whose size and volume of pores, chemical composition and microcrystal surface structure can be varied within a wide range. (ii) He also developed new methods for preparing supported palladium particles of various geometry and size. He suggested the way, how to control the active metal distribution over the carbon support grain. The data obtained helped to create a series of commercial catalysts "palladium on carbon". (iii) A set of new processes to obtain valuable organic semiproducts, used to synthesize medicines, herbicides, food-stuffs, dyes, to separate isotopes and to produce thermally stable polymers, was designed.

SIMONOV Aleksandr Dmitrievich, candidate of chemical sciences (1979), Head of Laboratory.

Aleksandr D. Simonov studies the catalytic combustion and processing of solid fuels. At present he pays a particular attention to the processes of catalytic utilization of solid organic waste and vegetable feedstocks; design of technology and equipment for bringing these processes to practice and technology commercialization. He is the author and co-author of more than 70 scientific publications.

SOBYANIN Vladimir Aleksandrovich, doctor of chemical sciences (1991), Head of Laboratory, Dean of the Natural Sciences Department at the Novosibirsk State University.

Vladimir A. Sobyanin is active in the surface science, adsorption and catalysis by metals, solid state electrochemistry and electrocatalysis.

Using EELS, FEM, AES and TDS techniques, he has carried out the detailed study of the mechanisms of oxygen isotope exchange, hydrogen oxidation and ammonia decomposition on metals.

He is engaged in the development of fuel cell systems with solid H^+ - and O^2 -conducting electrolytes to perform various catalytic reactions, methane conversion to valuable chemicals in particular.

SOLOVIEVA Lidiya Pavlovna, doctor of geology-minerological sciences (1991), senior researcher.

Lidiya P. Solovieva uses X-ray diffraction based on monocrystal data to study inorganic compounds, designs mathematical basis for X-ray diffraction calculations.

At present she studies polycrystal structures, develops precise investigation techniques using the synchrotron radiation. She has also established the program systems to solve structural problems using monoand polycrystal diffraction data. For monocrystal data, she has interpreted the structures of more than 30 minerals and their synthetic analogues. A series of polycrystal materials were structurally interpreted with the Rietweld method as well.

STARTSEV Anatolii Nikolaevich, candidate of chemical sciences (1977), Head of the Research Group.

The field of his scientific interest includes the detailed mechanism and active component structure of sulphide HDS catalysts; anchored metal complexes; synthesis and characterization of metal complexes of Mo, W, Re, Ni and Co; design of supported catalysts; catalysts and unsteady-state process for dearomatization of oil fractions; carbon supported catalysts for hydrodemetallization of heavy crude oils; catalysts for bio-oils upgrading.

Anatolii N. Startsev has promoted the concerted mechanism of hydrodesulphurization catalysis, proposed the unsteady-state process of dearomatization, developed a new approach to synthesizing supported bimetallic catalysts via the "surface assembling" of direct precursor of the HDS catalyst active component.

STOYANOV Eugenii Stepanovich, doctor of chemical sciences (1991), senior researcher.

His research interests comprise studying the composition and structure of all-type complexes and associates formed in solutions, their solvation and hydration, intermolecular interactions, and the problems related to the very strong H-bonds formation.

Eugenii S. Stoyanov uses various spectroscopic techniques, namely IR, Raman and NMR, in his studies.

TALSI Eugenii Pavlovich, doctor of chemical sciences (1991), senior researcher.

Eugenii P. Talsi is occupied with the NMR and ESR *in situ* studies of key intermediates of homogeneous catalytic oxidation and oxidative coupling. Two types of palladium superoxide complexes with different modes of $O_2^{\bar{\bullet}}$ coordination to palladium (σ or π) were found. Superoxide complexes (σ -mode) appear to oxidize quantitatively ethylene to ethylene oxide.

Using ⁹⁵Mo, ⁵¹V, ⁵⁹Co, ¹⁷O, ¹H NMR spectroscopy and EPR technique, metal complexes formed in catalytic oxidation of alkanes by organic hydroperoxides and hydrogen peroxide were characterized. Alylperoxo and peroxo complexes of Mo, V, Co and Ti were detected and studied *in situ*.

Peroxotitanium(IV) complex $Ti(O_2)(OEt)_2(EtOH)_2$ was characterized in the reaction of $Ti(OEt)_4$ with 95% HOOH. The complex can selectively epoxidize cyclohexene and hydroxylate phenol. New low-spin peroxoiron(III) complexes Fe(bpy)_2(OOH)Py, Fe(phen)_2(OOH)Py, active towards cyclohexane, were found in the Gif-type catalytic systems. Using ⁵⁹Co. ¹³C and ¹H NMR it has been shown that the so-called cobalt(III) acetate is a mixture of two types of oxo-centered trinuclear cations $[Co_3O(OAc)_6(AcOH)_3]^+$ and $[Co_3O(OAc)_5(OH)(AcOH)_3]^+$.

TOLSTIKOV Aleksandr Genrikhovich, doctor of chemical sciences (1993), Winner of Leninskiy Komsomol Prize (1986), Winner of Russia State Prize (1993), expert in the fine organic synthesis.

His research interest is the enantiospecific synthesis of low-molecular bioregulators such as prostaglandins, leukotrienes, ferromones and allomones of insects, pyretroids, glycosphingolipides, alkaloids of urea type.

Recently he designed available methods to synthesize chirale biologically active complexes and their semiproducts using the principles of asymmetric homogeneous catalysis by metal complexes.

VENIAMINOV Sergei Alekseevich, candidate of chemical sciences (1963), Head of Research Group.

Sergei A. Veniaminov studies the mechanism of a set of model and industrially important catalytic reactions over oxide catalysts based on molybdenum and antimony. He uses a complex of kinetic methods including steady state kinetics, pulse microcatalytic method, temperature programmed surface reaction (TPSR), temperature programmed desorption (TPD), the method of gas-phase titration of oxygen and other surface complexes. To study the kinetics and mechanism of individual stages, he used the pulse microcatalytic method simultaneously measuring the surface oxygen binding energy with a calorimetric method *in situ* and ESR *in situ*.

This data on the kinetics of individual stages allowed to develop a technique to calculate steady-state and dynamic regimes for the oxidation reactions proceeding via the redox mechanism.

YERMAKOVA Anna, doctor of technical sciences (1986), leading researcher.

Anna Yermakova is an expert in mathematical modeling of chemical processes and apparatuses. She has developed fundamental and experimental approaches to mass-transfer studies in three-phase systems (gas-liquid-solid), and to modeling macrokinetic complex chemical reactions. She has established a new set of numerical methods to identify and analyze the kinetic models adapted for IBM PC. She developed a mathematical model of a new complex liquid-phase catalytic purification of process gases from the admixtures of sulphur dioxide, nitrogen oxides, arsenic oxides. Now she is occupied designing new simulation computer models mimicing the engineering schemes of chemical processes, including the Fischer-Tropsch process performed in a slurry reactor.

YUDANOV Valerii Fedorovich, doctor of chemical sciences (1992), Head of Laboratory.

The main field of his scientific interest is the application of Electron Spin Resonance to chemical problems. He carried out thorough studies of the mechanism of modulation phenomena in Electron Spin Echo and investigated the structure of trapped electrons, H-atoms and other paramagnetic species in disordered vitrous systems.

At present he studies the mechanism of free radical processes in zeolites, rheology of dispersed systems, electrokinetics measurements and the theory of dissipative structures.

YURIEVA Tamara Mikhailovna, doctor of chemical sciences (1984), Professor (1990), Head of Laboratory.

Prof. Tamara M. Yurieva is an expert in heterogeneous catalysis with oxides, she studies the mechanism of the oxide catalytic action in redox reactions. Prof. T. Yurieva has studied the peculiarities of oxides genesis and dependence of their catalytic properties on the structure of environment of metal ions determined experimentally. In accordance with a developed low-temperature catalyst preparation method Prof. T. Yurieva has designed a set of catalysts for various processes - alcohol dehydrogenation, synthesis of methanol

and C_2 - C_6 alcohols, alkylation of amines, fine purification of hydrocarbons from CO, low temperature and one-stage steam conversion of CO.

ZAGORUIKO Andrei Nikolaevich, candidate of technical sciences (1991), Head of Laboratory.

Andrei N. Zagoruiko is an expert in mathematical modeling and development of catalytic processes in a packed catalyst bed, performed under forced unsteady state conditions. The field of his research interest includes unsteady and steady-state kinetics of catalytic reactions, influence of the state of catalyst surface on the catalyst activity, mathematical modeling of unsteady state processes in the packed catalyst bed, software design to simulate the processes. His applied interests are elemental sulphur production from hydrogen sulphide, removal of volatile organic compounds (VOC) from waste gases by catalytic reverse-process and adsorption-catalytic methods, oxidation of sulphur dioxide, deep oxidation and partial oxidation of organic compounds.

ZAKHAROV Vladimir Aleksandrovich, doctor of chemical sciences (1982), Professor 1988), Head of Laboratory.

Prof. Vladimir A. Zakharov studies the catalytic polymeriztion of olefins, synthesizes and studies solid catalysts of various types (supported organometallic systems, Ziegler supported catalysts, supported metallocene catalysts), investigates the kinetics and mechanism of catalytic polymerization.

He has studied the composition, structure and reactivity of surface transition metal species in polymerization catalysts and developed a set of new highly active supported catalysts to produce polypropylene, polyethylene and copolymers of ethylene with a olefins of controlled molecular structure and morphology.

ZAMARAEV Kirill Il'ich[†], Full Member of the Russian Academy of Sciences (1987), Member of the Academia European (1990), Foreign Fellow of the Indian National Science Academy (1990), doctor of chemical sciences (1972), Professor (1977), Director of the Boreskov Institute of Catalysis (1984), General Director of MNTK KATALIZATOR, Head of the Chair of Physical Chemistry at the Novosibirsk State University.

Prof. Kiril I. Zamaraev is a well-known specialist in the area of catalysis, kinetics of chemical reactions in condensed media, photochemistry and magnetic resonance spectroscopy.

He has carried out detailed studies on the mechanism of spin exchange between paramagnetic species in solutions. With direct experiments he has proved the possibility of electron transfer reactions in condensed media to occur at large distances via electron tunneling between the reacting particles. He has observed numerous reactions of this type involving trapped electrons, organic and inorganic ion radicals, metal complexes, excited molecules, electron donor and electron acceptor sites on solid surfaces, and carried out both experimental and theoretical studies of the kinetics of these reactions.

Prof. Kirill I. Zamaraev has characterized with various spectroscopic techniques, in particular with EPR, NMR and EXAFS, the structure of numerous homogeneous and heterogeneous catalysts and has elucidated the mechanism of their action by observing reaction intermediates. Prof. Zamaraev has carried out extensive work in the areas of photochemistry, photocatalysis and solar-to-chemical energy conversion. He has developed efficient thermocatalytic convertors based on reversible endothermic chemical reactions.

ZHDANOV Vladimir Petrovich. doctor of physical and mathematical sciences (1988), Professor (1988), senior researcher.

The main field of his scientific interest is the theory of elementary rate processes on solid surface. Prof. Vladimir P. Zhdanov has studied in detail vibrational relaxation of adsorbed particles via the excitation of phonons and electron-hole pairs; dynamics of surface diffusion; adsorption and desorption including nonequilibrium and nonadiabatic effects; the influence of lateral interactions between adsorbed particles and adsorbate-induced changes in the surface on the kinetics of surface diffusion, adsorption, desorption and elementary chemical reactions.

ZHIDOMIROV Georgii Mikhailovich, doctor of physical and mathematical sciences (1975), Professor (1986), Full Member of the Russian Academy of Natural Sciences (1992), Member of the Board of Directors of the International Society for Theoretical Chemical Physics, Head of Laboratory.

Prof. Georgii M. Zhidomirov develops the theoretical basis of quantum chemistry, elaborates and modifies semiempirical quantum chemical methods of calculations, performs quantum chemical studies using spectroscopic parameters (NMR, ESR, IR, electron spectroscopy, XPS, UPS, XANES, EXAFS), theory of magnetic resonance (NMR, ESR) form lines, theory of electron spin echo phenomena, theoretical surface sciences and molecular theory of heterogeneous and metal complex catalysis.

He is systematically engaged in analyzing how magnetic resonance parameters (isotopic and anisotropic hyperfine coupling constants, g tensors and etc.) depend on the structure peculiarities of paramagnetic centers (free radicals, transition metal compounds), in elaborating semiempirical approaches to the quantum chemical studies of chemisorption and catalysis (MINDO/3-HB, CNDO-S2, NDDO/MC), and widely uses the cluster approximation to study the electronic structure and reactivity of active site on oxides (zeolites, Al₂O₃, SiO₂, MgO, ZnO and oxides modified by enclosed transition elements).

ZOLOTARSKII II'ya Aleksandrovich, Head of Laboratory.

He deals with the mathematical modeling of catalytic processes, from the kinetic models simulation to flow-sheeting evaluation with an intent to design new catalytic processes and to improve the efficiency of the existing plants.

ZOLOTOVSKII Boris Petrovich, doctor of chemical sciences (1993), Head of Laboratory.

Boris P. Zolotovskii designs new alumina adsorbents and catalyst supports. In particular, he studies the catalysts for gaseous sulphur recover (the Claus processes). He supervised the design and commercialization of microspherical and spherical alumina supports and catalysts, including the catalysts for the Claus process; the design of a unique titanium oxide catalyst for the Claus process.

SCIENTIFIC PUBLICATION (November 1993 – 1994)

- 1 Alekseev O.S., (Beutel T.), Paukshtis E.A., Ryndin Yu.A., Likholobov V.A., (Knozinger H.). FTIR Studies of CO Chemisorption and Reactivity on Rh/SiO₂ Catalyst Promoted by Niobium Oxide. J. Molec. Catal., 92 (2), 217-233 (1994).
- 2 Alekseev V.A., (Ashurly Z.I., Narusbek E.A., Ikryannikov N.P.), Aristov Yu.I., Parmon V.N. Module Solar Catalytic Power Installation of 10-20 kW Capacity. 7th Intern. Symp. on Solar Thermal Concentrating Technologies, Moscow, Russia. Abstracts, (1994) 248-251.
- 3 Alkayeva E.M., Andrushkevich T.V., Zenkovets G.A., Makarenko M.G. Nicotinic Acid Production. 2nd Intern. Exhibition-Seminar "Catalysis-94", St.Petersburg. Proc. of Seminar "Urgent Problems of the Catalysts Manufacturing and the large-scale Application of Catalysis", Novosibirsk, 2 (1994) 205-206, (in Russian).
- 4 Alkayeva E.M., Andrushkevich T.V., Ovsitser O.Yu., (Sokolovskii V.D.). The Influence of Bulk Oxygen Diffusion on the Kinetics of Partial Oxidation Reactions over Molybdenum-Containing Catalysts. 2nd Workshop Meeting on C₁-C₃ Hydrocarbon Conversion, Krasnoyarsk, Russia. Abstracts, (1994) 92-94.
- 5 Altynnikov A.A., Kalinkina O.V., Anufrienko V.F., Shubin A.A., (Vossel S.V., Zakharov V.V.), Balgakov N.N. ESR Study of Ordered Ti(III) Clusters in Frozen Solutions. React. Kinet. Catal. Lett., 52 (2), 261-267 (1994).
- 6 Altynnikov A.A., Zenkovets G.A., Anufrienko V.F. Peculiarities of ESR Spectra of V-Ti Oxide Systems. React. Kinet. Catal. Lett., 52 (1), 59-63 (1994).
- 7 Andreev D.V., Makarshin L.L., Parmon V.N. Peculiarities of Adsorption of Oxygen Molecules and Argon on the Superconducting Adsorbent. Sverkhprovodimost: Fiz., Khim., Tekh., 7 (5), 884-888 (1994), (in Russian).
- 8 Andrushkevich T.V. Hcterogeneous Oxidation of Acrolein to Acrylic Acid: from Mechanism to the Process. Khim. Prom-st, 4 (1994) 216-225, (in Russian).
- 9 Andrushkevich T.V., Bondareva V.M., Maksimovskaya R.I., Popova G.Ya., Plyasova L.M., Litvak G.S., Ziborov A.V. Thermolysis of Heteropolyacid H₃PMo₁₂O₄₀ and Catalytic Properties of the Thermal Decomposition Products in Oxidation of Acrolein to Acrylic Acid. Studies in Surface Science and Catalysis. New Development in Selective Oxidation, 82 (1994) 837-845.
- 10 Andrushkevich T.V., Bondareva V.M., Popova G.Ya., Pankratiev Yu.D. Redox Mechanism of Acrolein Oxidation over the Product of Molybdophosphoric Heteropolyacid Thermolysis: PM012O38.5. React. Kinet. Catal. Lett., 52 (1), 73-80 (1994).
- 11 Arbuznikov A.V., (Sheludyakova L.A.). Quantum-Chemical Study of Cyanoguanozine Tautoiners. 11th Russian Conf. on Quantum Chemistry, Limanchik, Russia. Abstracts, (1994), (in Russian).
- 12 (Arice A.S., Antonucci V., Candiano G., Morana A., Giordano N.), Simonov P.A., (Antonucci P.L.). Surface Acid-Base Characterization of Pt/C Catalysts for the Electrochemical Oxidation of Methanol. Material Ingineering, 5 (1), 81-101 (1994).
- 13 Aristov Yu.I., Parmon V.N., (Cacciola G., Giordano N.). High-Temperature Chemical Heat Pump Based on Reversible Catalytic Reactions of Cyclohexane Dehydrogenation - Benzene Hydrogenation. Comparison of the Potentialities of Different Flow Diagrams. Intern. Journ. Energy Research, 17 (1993) 293-303.

- 14 Aristov Yu.I., Tanashev Yu.Yu., Prokopiev S.I., Gordeeva L.G., Parmon V.N. ICAR Process (Immediate Catalytic Accumulation of Ionizing Radiation Energy) as a New Promising Approach to the Development of Cheminuclear Power Plants. Intern. Journ. Hydrogen Energy, 18 (1), 45-62 (1993).
- 15 Avdeev V.I., Zhdanov V.P. Phonone Mechanism of Oscillating Relaxation of Adsorbed Molecules. Poverkhnost.: Fiz. Khim. Mechanism, 2 (1994) 5-1, (in Russian).
- 16 Avdeev V.I., Zhidomirov G.M. Theoretical Analysis of Methane Decomposition over Ni (100) Surface. Kinet. Katal., 35 (2), 225-231 (1994), (in Russian).
- 17 Avdeeva L.B., Goncharova O.V., Kuvshinov G.G., Duplyakin V.K., Likholobov V.A., Mogilnykh Yu.I., Parmon V.N. Natural Gas Utilization Based on Hydrocarbon Decomposition to Hydrogen and Carbon Materials of Fibrous Structure. Russia-Japan Joint Symp. on Petroleum, Natural Gas and Petrochemistry, Yuzhno-Sakhalinsk, Russia. Abstracts, (1993) 157.
- 18 Avdeeva L.B., Goncharova O.V., Kuvshinov G.G., Fenelonov V.B., Likholobov V.A. New Approach to the Process of (C₁-C₄) Hydrocarbons Decomposition in the Presence of Nickel-Alumina Catalysts. 2nd Workshop Meeting on C₁-C₃ Hydrocarbon Conversion, Krasnoyarsk, Russia. Abstracts, (1994) 113-114.
- 19 Avdeeva L.B., Goncharova O.V., Moroz E.M., Fenelonov V.B. Structure and Texture of KVU New Class of Carbon Sorbents. 4th Intern. Symp. on Adsorption and Liquid Chromatography of Macromolecules, Omsk, Russia. Proc., (1994) 34-35, (in Russian).
- 20 Baklanova O.N., Davydova V.Yu., Duplyakin V.K., Shim V.V., (Shchipko M.L., Trenikhin M.V.). Moulded Sorbents obtained from Coals and their Properties. 2nd Symp. on Problems of Catalysis in Coal Chemistry, Krasnoyarsk, Russia. Proc., (1994) 88, (in Russian).
- 21 Baklanova O.N., Davydova V.Yu., Duplyakin V.K., (Shchipko M.L.). New Carbon and Carbon Containing Materials for Catalysis, Medicines and Environment. 4th European East-West Conf. & Exhibition on Materials and Process, St.Petersburg, Russia. Abstracts, (1993) 21.
- 22 (Batyan E.Yu., Branitskii G.A.), Bogdanchikova N.E., Dulin M.N. State of Silver in Alumina Silicate Ceramics Subjected to Reduction and Oxidative Treatments. Zh. Fiz. Khim., 68 (3), 448-451 (1994), (in Russian).
- 23 Bavykin D.V., Martyanov I.N., Savinov E.N., Parmon V.N. Preparation of CdS Colloids with the Desired Particle Size. 10th Intern. Conf. on Photochemical Conversion and Storage of Solar Energy - "IPS-10", Interlaken, Switzerland. Abstracts, (1994) 147-150.
- 24 Bedilo A.F., Volodin A.M., Zenkovets G.A., Pimenova G.V. Formation of Radical Cations from Methylbenzenes on Sulphated Zirconia. 27th Intern. Congr. on Magnetic Resonance and Related Phenomena - "AMPERE", Kazan, Russia. Proc., (1994) 400-401.
- 25 Belousov N.S., Makarshin L.L., Parmon V.N. Nitroxyl Radical Adsorption on Superconducting Yttrium Ceramics Increases its Critical Current. Physica C, 217 (1, 2), 170-174 (1993), (in Russian).
- 26 Belyaev V.D., Sobyanin V.A., Marina O.A. Oxidative Conversion of Methane on Cu and Ag-Ni Electrodes at Artificial Unsteady-State Mode of the Soft Reactor Operation. New Aspects of Spillover Effect in Catalysis for Development of Highly Active Catalysts. Elsevier, Amsterdam (Stud. Surf. Sci. Catal., V.77), (1993) 213.

- 27 Belyi A.S., Kiryanov D.I., Smolikov M.D., Zatolokina E.V., Udras I.E. O₂-Adsorption and (O₂-H₂) Titration on Electron Dificit Platinum in Reforming Catalysts. React. Kinet. Catal. Lett., 53 (1), 183-190 (1994).
- 28 Belyi A.S., Kiryanov D.I., Ostrovskii N.M., Ischenko L.A., Smolikov M.D., Duplyakin V.K. Adsorption and Catalytic Properties of Ionic Platinum in the Reforming Catalysts. 4th European East-West Conf. & Exhibition on Materials and Process, St.Petersburg, Russia. Abstracts, (1993).
- 29 (Beutel T.), Moroz B.L., (Knozinger H.). Adsorption of Biacetil on Rh/SiO₂ Catalysts: An FTIR Study. Recl. Trav. Chim Pays-Bas., 113 (1994) 448-453.
- 30 (Block J.H., Ehsasi M.), Gorodetskii V.V., (Karpowicz A., Berdau M.). Direct Observation of Surface Mobility with Microscopic Techniques: Photoemission Electron an Field Electron Microscopy. New Aspects of Spillover Effect in Catalysis (Ed. T. Inui), Elsevier, (1993) 189-194.
- 31 (Block J.H., Ehsasi M.), Gorodetskii V.V. Dynamic Studies of Surface Reactions with Microscopic Techniques. Progress in Surf. Sci., 42 (1993) 143-169.
- 32 (Block J.H.), Gorodetskii V.V., (Drachsel W.). Direct Imaging of Catalytic Surface Reactions in the Field Ion Microscope: the Oxidation of Hydrogen on Platinum. Recl. des Trav. Chim. Pays-Bas, 113 (1994) 444-447.
- 33 Bobrov N.N., Poleshchuk L.S. A Gas Chromatographic Analysis. Patent RF № 2011989 (Russia). BI, 8 (1994), (in Russian).
- 34 Bobrova I.I., Bobrov N.N., Davydov A.A. Catalytic Methane Steam Reforming: Novel Results. 2nd Workshop Meeting on C₁-C₃ Hydrocarbon Conversion, Krasnoyarsk, Russia. Abstracts, (1994) 47-48.
- 35 Bobrova L.N., Noskov A.S., Matros Yu.Sh., Borisova E.S. Reverse-Flow Catalytic Technology for Control of Nitrogen Oxides and Ammonia in Waste Gases. 2nd Tokyo Conf. on Advanced Catal. Science & Technology - "TOCAT-2", Tokyo, Japan. Abstracts, (1994) 311-312.
- 36 Bogdanchikova N.E., (Dulin M.N.), Toktarev A.V., (Shevnina G.V.), Kolomiichuk V.N., Zaikovskii V.I., (Petranovskii V.P.). Stabilization of Silver Clusters in Zeolite Matrices. Zeolites and Related Microporous Materials: State of the Art. Stud. Surf. Sci. & Catal., Pt.B, Amsterdam, 84 (1994) 1064-1074.
- 37 Bogdanchikova N.E., Bulushev D.A., Pankratiev Yu.D., Khasin A.V. Adsorption and Catalytic Properties of Highly Dispersed Silver Catalysts. 10th Intern. Congr. on Catal., Budapest, Hungary. Proc., (1993) 1823-1826.
- 38 Bogdanov S.V., Moroz E.M., Korobov Yu.A. Explosion Method: Substructural Properties of Highly Disperse Diamonds. 16th Conf. on Applied Crystallography, Cieszyn, Polland. Abstracts, (1994) 64.
- 39 Bogdanov S.V., Moroz E.M., Korobov Yu.A. Substructural Properties of Highly Dispersed Diamonds. Ist Russian Conf. on Cluster Chemistry, St.Petersburg, Russia. Proc., (1994) 38.
- 40 Bolshov V.A., Toktarev A.V., Volodin A.M. Ion-Radical Mechanism of Benzene Low-Temperature Polycondensation on ZSM-5 Zeolites. Mendel. Commun., 6 (1994) 212-213.
- 41 Bolshov V.A., Volodin A.M., Zhidomirov G.M., Shubin A.A., Bedilo A.F. Radical Intermediates in the Photoinduced Formation of Benzene Cation-Radicals over H-ZSM-5 Zeolites. J. Phys. Chem., 98 (31), 7551-7554 (1994).

- 42 Bondareva V.M., Andrushkevich T.V., Pankratiev Yu.D. Binding Energy of Oxygen in P-Mo Heteropolyacid and Potassium Salt. React. Kinet. Catal. Lett., 49 (1), 103-110 (1993).
- 43 Bondareva V.M., Andrushkevich T.V., Maksimovskaya R.I., Plyasova L.M., Ziborov A.V., Litvak G.S., Detusheva L.G. Study on the Catalytic Properties and Phase Composition of products of Phosphorousmolybdenum HPA Thermal Decomposition. Kinet. Katal., 35 (1), 129-134 (1994), (in Russian).
- 44 Boronin A.I., Bukhtiyarov V.I., Kvon R.I., Prosvirin I.P., (Brezhnev V.N., Ostanin V,P., Tupikov V.S., Serikbaev I.E., Belyaev A.N.). Surface Acoustic Wave Resonance Spectroscopy (SAWRS) as a Novel Technique to Study Surface Phenomena. Conf. on Appl. of Surface & Interface Analysis, Catania, Italy. Proc., (1993) 419.
- 45 Boronin A.I., Kvon R.I., Prosvirin I.P., (Brezhnev V.N., Ostanin V.P., Serikbaev I.E., Tupikov, V.S., Belyaev A.N.). Surface Acoustic Wave Resonance Spectroscopy as a Novel Technique to Study Surface Phenomena. Surface and Interface Analysis, 22 (1994) 585-589.
- 46 Boronin A.I., Kvon R.I., Prosvirin I.P. High-Temperature States of Adsorbed Oxygen on Pt(100): Study by XPS and TDS. 14th European Conf. on Surface Science, Leipzig, Germany. Abstracts, (1994) 120.
- 47 (Bufetov N.S., Baryshev V.B., Valendik E.N.), Ivanov V.P., Koutzenogy K.P., Kochubey D.I. Composition of Aerosols Forming from Fires in the Taiga of the Northern Part of Krasnoyarsk Region. Intern. Aerosol Symp., Moscow, Russia. Proc., Atmospheric Aerosols, 1 (1994) 30-42, (in Russian).
- 48 Bukatov G.D., Goncharov V.S., Zakharov V.A. Number of Active Centers and Propagation Rate Constants by ¹⁴CO at Olefin Polymerization on Supported Ziegler-Natta Catalysts in the Presence of Hydrogen. Intern. Symp. on Synthetic, Structural and Industrial Aspects of Stereospecific Polymerization - "Stepol-94", Milan, Italy. Proc., (1994) 163.
- 49 Bukatov G.D., Goncharov V.S., Zakharov V.A., Dudchenko V.K., Sergeev S.A. Kinetic Peculiarities of Propylene Polymerization in the Presence of Hydrogen on Supported Titania-Magnia Catalysts. Kinet. Katal., 35 (3), 392-396 (1994), (in Russian).
- 50 Bukhtiyarov V.I., (Bashenko O.A.), Boronin A.I. The Application of ARXPS for Study of the Interaction of CO+O₂ Mixtures with Silver. Conf. on Applications of Surface & Interface Analysis, Catania. Italy. Proc., (1993) 197.
- 51 Bukhtiyarov V.I., (Kondratenko V.A.), Boronin A.I. Features of the Interaction of a CO+O₂ Mixture with Silver under High Pressure. Surf. Sci., 293 (1/2), 1836-1829 (1993).
- 52 Bukhtiyarov V.I., Boronin A.I., Savchenko V.I. Stages in the Modification of a Silver Surface for Catalysis of the Partial Oxidation of Ethylene. I. Action of Oxygen. J. Catal., 150 (2), 262-267 (1994).
- 53 Bukhtiyarov V.I., Boronin A.I., Prosvirin I.P., Savchenko V.I. Stages in the Modification of a Silver Surface for Catalysis of the Partial Oxidation of Ethylene. II. Action of the Reaction Medium. J. Catal., 150 (2), 268-273 (1994).
- 54 Burgina E.B., Baltakhinov V.P., Boldyreva E.V., Stoyanov E.S., Zhanpeisov N.U., Zhidomirov G.M. Effect of High Pressure on the Vibration Spectrum of Nitromethane Molecules: Changes in the Kinetics of the Vibrations as a Result of the Decrease of the Distance between the Molecules. J. Molec. Struct., 296 (1993) 53-59.

- 55 Burgina E.B., Baltakhinov V.P., Boldyreva E.V. Pressure Induced Frequency Shifts in the IR-Spectra of the Compounds with NO₂-Fragment: the Role of Kinematic and Dynamic Factors. 22nd European Congr. on Molecular Spectroscopy, Essen. Abstracts, (1994) 452.
- 56 Buyanov R.A., Molchanov V.V., Vasilieva N.A., Goidin V.V. The Correlation between Radical and Heterogeneous-Catalytic Reactions. Dokl. Akad. Nauk, 338 (6), 755-759 (1994), (in Russian).
- 57 Buyanov R.A., (Tsybulevskii A.M.), Zolotovskii B.P., (Klevtsov D.P., Mourin V.I.). Vanadium Catalysts and Desulphurization of Sulphur Compound-Containing Gases Therewith. US Patent № 5.396.076 (1994).
- 58 Buyevskaya O.V., (Baerns M.). Transient Studies on Oxygen Activation on a Sm₂O₃ in the Oxidative Coupling of Methane. Catal. Today, 21 (2-3), 301-308 (1994).
- 59 Buyevskaya O.V., (Roethaemel M., Zanthoff H.W., Baerns M.). Transient Studies on Reaction Steps in the Oxidative Coupling of Methane over Catalytic Surfaces of MgO and Sm₂O₃. J.Catal., 146 (2), 346-357 (1994).
- 60 Buyevskaya O.V., (Roethaemel M., Zanthoff H.W., Baerns M.). Transient Studies on the Role of Oxygen Activation in the Oxidative Coupling of Methane over Sm₂O₃, Sm₂O₃/MgO and MgO Catalytic Surfaces. J. Catal., 150 (1), 71-80 (1994).
- 61 Buyevskaya O.V., (Wolf D., Baerns M.). Rhodium-Catalyzed Partial Oxidation of Methane to CO and H₂. Transient Studies on its Mechanism. Catal. Lett., 29 (1, 2), 249-260 (1994).
- 62 Buyevskaya O.V., (Wolf D., Baerns M.). Surface Processes in the Catalytic Oxidative Coupling of Methane to Ethane. Recl. Trav. Chim. Pays-Bas, 113 (1994) 459-464.
- 63 Buyevskaya O.V., (Wolf D., Baerns M.). Rhodium-Catalyzed Partial Oxidation of Methane to CO and H₂. Transient Studies on it Mechanism. Catal. Lett., 29 (1994) 249-260.
- 64 Buyevskaya O.V., Sokolovskii V.D., Vanina M.P., Saputina N.F., Davydov A.A. C₂-Carbons Preparation Procedure from Metan. Patent RF № 2005708 (Russia), 1994. BI 1, (1994), (in Russian).
- 65 (Caciiola G., Restuccia G.), Aristov Yu.I., Parmon V.N. Influence of Hydrogen-Permeable Membranes on the Efficiency of the High-Temperature Chemical Heat Pump Based on Cyclohexane Dehydrogenation-Benzene Hydrogenation Reactions. Intern. Journ. Hydrogen Energy, 18 (1993) 673-680.
- 66 (Chakarov D.V., Osterlund L., Hellsing B.), Zhdanov V.P., (Kasemo B.). Photostimulated Desorption of Metal Adatoms: Potassium on Graphite. Surf. Sci., 311 (3), L724-L730 (1994).
- 67 Cherkashin G.Yu. Reduction of Concentration Profile of Elements in Subsurface Layers via Regularization Method. Poverkhnost, 10 (1993) 42, (in Russian).
- 68 Chernov S.V., Mytnichenko S.V., Ruzankin S.F., Chernov V.A., Nikitenko S.G. XANES and EXAFS Spectra for Checking the Geometry of NiMoO₄ Structure. Preprint of Inst. Nucl. Physics, Novosibirsk, Russia, 94-74 (1994), (in Russian).
- 69 Chernov S.V., Ruzankin S.F., Yakovlev A.L. Molybdenum XANES Spectra Modeling for Structures with Covalent Bonds. Preprint of Inst. Nucl. Physics, Novosibirsk, Russia, 94-74 (1994). (in Russian).

- 70 Chernykh G.V., Ismagilov Z.R., Shkrabina R.A., Kalinkin A.V. Synthesis and Study of Honeycomb Monolith Catalysts for Catalytic Combustion. 3rd Intern. Congr. on Catalysis & Automative Pollution Control, Brussels, Belgium. Preprints, 2 (P 26), 245-252 (1994).
- 71 Chesnokov V.V., Zaikovskii V.I., Buyanov R.A., Molchanov V.V., Plyasova L.M. Formation of Carbon Morphological Structures from Hydrocarbons over Nickel Containing Catalysts. Kinet. Katal., 35 (1), 146-151 (1994), (in Russian).
- 72 Chesnokov V.V., Zaikovskii V.I., Buyanov R.A., Molchanov V.V., Plyasova L.M. Morphology of Carbon from Methane on Nickel-Containing Catalysts. 2nd Workshop Meeting on C₁-C₃ Hydrocarbon Conversion, Krasnoyarsk, Russia. Abstracts, (1994) 56.
- 73 Chesnokov V.V., Zaikovskii V.I., Buyanov R.A. Formation of Filamentous Carbon Sorbents. 4th Intern. Symp. on Adsorption and Liquid Chromatography of Micromolecules, Omsk, Russia. Abstracts, (1994) 72-73, (in Russian).
- 74 Cholach A.R., (van Tol M.F.H., Nieuwenhuys B.E.). The Origin of the Spatiotemporal Oscillations Observed during the NO+H₂ Reaction on a Rh Tip. Surf. Sci., 320 (1994) 281-294.
- 75 Chumakova N.A., Matros Yu.Sh. Multiplicity in Catalytic Reverse-Process. 13th Int. Symp. on Chem. React. Engineering. Reaction Engineering: Science & Technology, Baltimore, Maryland, USA. Abstracts, (1994) D3-3.
- 76 Chuvilin A.L., Moroz B.L., Likholobov V.A. Origin of Agglomerates Observed in High Resolution Transmission Electron Microscopy (HRTEM) Micrographs of a Catalyst Containing Platinum (II) Complexes Anchored on Phosphinated SiO₂. Computer Simulation of HRTEM Images. J. Molec. Catal., 87 (1994) 231-242.
- 77 Danilyuk A.F., Gorodetskaya T.A., Kolomiichuk V.N., Kuznetsov V.L., Vorobyov A.I., Gusev V.A. Preparation and Properties of Silica Aerogel. 4th European East-West Conf. & Exhibition on Materials and Process, St.Petersburg, Russia. Abstracts, (1993) 143.
- 78 Davydov A.A. IR Spectroscopy: Study of Hydrocarbon Adsorption on Oxide Catalysts. XIX. The Orgin of Surface Sites and Propylene Adsorption on Bi-Mo Oxide Catalyst. Kinet. Katal., 35 (4), 608-611 (1994), (in Russian).
- 79 Davydov A.A. Mechanism of NO and NH₃ Interaction on Vanadium-Containing Catalysts: IR Spectroscopy Data. Izv. Akad. Nauk, ser. Khim., 2 (1994) 236-241, (in Russian).
- 80 Davydov A.A. Adsorption and Conversion of Propylene on Bi-Mo Oxide Catalyst: IR Spectroscopy. Zh. Fiz. Khim., 68 (11), 2049-2051 (1994), (in Russian).
- 81 Davydov A.A. Copper State in Cu/SiO₂ according to IR Spectra of Adsorbed Carbon Oxide. Zh. Fiz. Khim., 68 (11), 2045-2048 (1994), (in Russian).
- 82 Davydov A.A., (Shepotko M.L.), Budneva A.A. IR Spectroscopy Methods for Studying the Basic Sites of Oxide Surface. Analysis of IR spectra of CO₂ Adsorbed Molecule Zonde as a Method of Study. Kinet. Katal., 35 (2), 299-306 (1994), (in Russian).
- 83 Davydov A.A., (Shepotko M.L.), Budneva A.A., Buyevskaya O.V. Base Sites on Oxide Surface: their Effect on Catalytic Methane Coupling. 2nd Workshop Meeting on C₁-C₃ Hydrocarbon Conversion, Krasnoyarsk, Russia. Abstracts, (1994) 17-18.
- 84 Davydov A.A., (Sokolovskii V.D.). Influence of Acid-Base Properties of Oxide Surface on the Route of Methane Oxidation. 4th European Workshop on Methane Activation, Eindhoven, the Netherlands. Abstracts, (1994).

- 85 Davydova L.P., Yurieva T.M., (Itenberg I.Sh.), Minyukova T.P., Demeshkina M.P. Copper-Magnesium Catalyst for Cyclohexanone Dehydrogenation. 2nd Intern. Exhibition-Seminar "Catalysis-94", St.Petersburg. Proc. of Seminar "Urgent Problems of the Catalysts Manufacturing and the large-scale Application of Catalysis", Novosibirsk, Russia, 2 (1994) 149-150.
- 86 Demidov A.V., Danilova I.G., Davydov A.A. Oxidative Dehydrogenation of Light Paraffins to Olefins. 2nd Intern. Conf. on Petroleum Chemistry, Tomsk, Russia. Abstracts, (1994).
- 87 Demidov A.V., Danilova I.G., Ivanova A.S., Davydov A.A. Oxidative Dehydrogenation of Light Paraffins in the Presence of Sulphur Dioxide. Effect of Texture Properties of Catalysts. 2nd Tokyo Conf. on Advanced Catal. Science & Technology - "TOCAT-2", Tokyo, Japan. Abstracts. (1994) 209-210.
- 88 Demidov A.V., Danilova I.G., Ivanova A.S., Kalinkin A.V., Davydov A.A. Conversion of Light Paraffins to Olefinic Hydrocarbons. Russia-Japan Joint Symp. on Petroleum, Natarul Gas and Petrochemistry, Yuzhno-Sakhalinsk, Russia. Proc., (1993) 172.
- 89 Demidov A.V., Danilova I.G., Davydov A.A. Catalysts for Oxidative Dehydrogenation of Light Paraffins. 8th Ind. Workshop "Problems and Prospects of Development of the Tomsk Petroleum Chemical Combinat", Tomsk, Russia. Proc., (1994) 57.
- 90 Demidov A.V., Davydov A.A. Spectroscopic Evidence for the Formation of Carenium Ions on H-ZSM-5 Zeolites. Mater. Chem. Physics, 39 (1), 13-20 (1994), (in Russian).
- 91 (Don G.M.), Fedotov M.A., (Golovaneva I.F., Gladkaya A.Sh.). ³⁵Cl NMR Data on Complex Formation of Bioethylenediamin Complexes of Au(III) with a Chloride-Ion. Zh. Neorg. Khim., 39 (1), 135-137 (1994), (in Russian).
- 92 Doronin V.P., Sorokina T.P., (Konovalova V.P., Gordenko V.I.). Modern Catalysts for Raw Petrol Cracking. 2nd Intern. Exhibition-Seminar "Catalysis-94", St. Petersburg., Russia. Proc. of Seminar "Urgent Problems of the Catalysts Manufacturing and the large-scale Application of Catalysis", Novosibirsk, Russia, 1 (1994) 177-178.
- 93 (Drachsel W., Wesseling K.), Gorodetskii V.V., (Block J.H.). Changes of Surface Morphology of Pt-Field Emitters during Hydrogen Oxidation. 41st Intern. Field Emission Symp., Rouen, France. Abstracts, (1994) 1A-2.
- 94 (Drachsel W.), Gorodetskii V.V., (Block J.H.). Mass Separation of Image Gas Field Ions in the Field ion Microscope. Appl. Surf. Sci., 76/77 (1994) 70-72.
- 95 Duplyakin V.K. Environmental Catalysis for Production of Fuels. US-Russia Workshop on Environmental Catalysis, Wilmington, Delaware, USA. Proc., (1994) 11.
- 96 Efimov A.Yu., (Petranovskii V.P.), Fedotov M.A. The Role of Anime Tritanole in Zeolites Synthesis via the Charnel Method. Zh. Strukt. Khim., 34 (4), 67-70 (1993), (in Russian).
- 97 Efimova E.V., Lymar S.V., Parmon V.N. 1,4-bis(1,2,6-tripheny1-4-pyridyl)Benzene as a Novel Hydrophobic Electron Relay for Dihydrogen Evolution in Photocatalytic System on the Base of Lipid Vesicles. J. Photochem. Photobiol. A:, 83 (1994) 153-159.
- 98 Efremov D.K., Fenelonov V.B. Calculation of Pore Size from Adsorption Data. React. Kinet. Catal. Lett., 52 (2), 413-420 (1994).
- 99 (Ehwald H.), Shestov A.A., Muzykantov V.S. Ethylene Hydrogenation Mechanism on Ag/SiO₂ Catalysts Elucidated by Isotope Kinetics. Catal. Lett., 25 (1, 2), 149-155 (1994).

- 100 Elizarova G.L., Matvienko L.G., Pestunova O.P., Parmon V.N. Colloid-Co-Hydroxide Catalysts for Water Oxidation, Stabilized by Starch. Kinet. Katal., 35 (3), 326-367 (1994), (in Russian).
- 101 Elizarova G.L., Matvienko L.G., Parmon V.N. Catalytic Deactivation of Slightly Concentrated Aqueous Solutions of Dimethylhydrazine. 2nd All-Russia Conf. on Utilization of Propellent Components, Krasnoyarsk, Russia. Abstracts, (1994) 20-21, (in Russian).
- 102 (Eriksen K.M., Fehrmann R., Gaune-Escard M., Hatem G.), Lapina O.B., Mastikhin V.M. Conductivity, NMR, DTA Measurements and Phase Diagram of the K₂S₂O₇-KHSO₄ System. 9th Intern. Symp. on Molten Salts, San-Francisco, California, USA. Proc., (1994).
- 103 (Ernst N., Bozdech G.), Gorodetskii V.V., (Kreuzer H.-J., Wang R.L.C., Block J.H.) Oscillating Hydrogen-Water Reactions on a Platinum Field Emitter. Surf. Sci., 318 (1994) L1211-L1218.
- 104 (Ernst N., Bozdech G.), Gorodetskii V.V., (Kreuzer H.-J.). Field Ion Microscopy and Spectroscopy of Oscillating Surface Reaction on Platinum. 41st Intern. Field Emission Symp., Rouen, France. Abstracts, (1994) IA-I.
- 105 (Ernst N., Bozdech G.), Gorodetskii V., (Kreuzer H.-J., Block J.H.). Oscillating Reactions on a Platinum Field Emitter Tip. 14th European Conf. on Surface Science, Leipzig, Germany. Abstracts, (1994).
- 106 (Ernst N., Bozdech G.), Gorodetskii V., (Block J.H.). Fieldionen-Mikroskop und Spektroskopie Oszillierenden Oberflachen Reaktionen. Spring Meeting of the German Physical Society, Verhandl, Germany. Deut. Phys. Gesell., 5 (1994) 1454.
- 107 (Ernst N.), Gorodetskii V., (Drschsel W., Bozdech G., Block J.H.). Oscillation der H₂-Oxidation am Platin: Studien zu Reactionsmechanismen im Fieldionen-Mikroskop, Massen-und-Energie Spectrometer. 27en Jahrestreffen Deutcher Katalytiker, Berlin, Germany. Abstracts, (1994) 49.
- 108 (Fassihi M.), Zhdanov V.P., (Rinnemo M., Keck K.-E., Kasemo B.). A Theoretical and Experimental Study of Catalytic Ignition in the Hydrogen-Oxygen Reaction on Platinum. J. Catal., 141 (2), 438-452 (1993).
- 109 Fedoseev V.I., Aristov Yu.I., Parmon V.N. High-Temperature Catalytic Pyrolysis of Methane. 2nd Workshop Meeting on C₁-C₃ Hydrocarbon Conversion, Krasnoyarsk, Russia. Abstracts, (1994) 64-65.
- 110 Fedotov M.A., (Belyaev A.V.). Direct Observation of Inert Nitrous Complexes of Platinum Metals by 14, 15N NMR Method in Aqueous Solution. Koord. Khim., 20 (8-9), 613-615 (1994), (in Russian).
- 111 Fenelonov V.B. Porous Structure of Products of Topochemical Reactions. Kinet. Katal., 35 (5), 795-800 (1994), (in Russian).
- 112 Fenelonov V.B. Change of Texture upon Topochemical Transformation. React. Kinet. Catal. Lett., 52(2), 367-377 (1994).
- 113 Fenelonov V.B., Avdeeva L.B., Zheivot V.I., Okkel L.G., Goncharova O.V., Pimneva L.G. Texture and Adsorption Properties of Filamentous Carbon Obtained via Decomposition of Carbon-Containing Gases on Metal Catalysts. Kinet. Katal., 34 (3), 545-549 (1993), (in Russian).

- 114 Fenelonov V.B., Avdeeva L.B., Goncharova O.V., Okkel L.G., Simonov P.A., Derevyankin A.Yu., Likholobov V.A. Catalytic Filamentous Carbon as Adsorbent and Catalyst Support. 6th Intern. Symp. on Scientific Bases for the Preparation of Heterogeneous Catalysts, Louvain-la- Neuve, Franse. Preprint, 3 (1994) 43-50.
- 115 Fenelonov V.B., Okkel L.G. Comparative Analysis of Isotherms of Water Adsorption on Oxide. React. Kinet. Catal. Lett., 52 (2), 331-339 (1994).
- 116 Fenelonov V.B., Okkel L.G., Derevyankin A.Yu., Goncharova O.V., Zaikovskii V.I., Avdeeva L.B., Likholobov V.A. Texture and Adsorption Properties of Filamentous Carbon Obtained via Carbon-Containing Gases Decomposition on Metal Catalysts. 4th Intern. Symp. on Adsorption and Liquid Chromatography of Macromolecules, Omsk, Russia. Proc., (1994) 49-54, (in Russian).
- 117 Fenelonov V.B., Prokudina N.A., Avdeeva L.B., Okkel L.G., Goncharova O.V. The Type of Coke Distribution on Oxide and Metal-Oxide Catalysts. 2nd Workshop Meeting on C₁-C₃ Hydrocarbon Conversion, Krasnoyarsk, Russia. Abstracts, (1994) 99-100.
- 118 Filatov M.Yu., Elizarova G.L., Gerasimov O.V., Zhidomirov G.M., Parmon V.N. Quantum-Chemical Study of the Four-Electron Catalytic Oxidation of Water to Dioxygen in the Presence of Dinuclear Hydroxide Complexes of Co(III) and Iron(III): Intermediates of the Catalytic Cycle and their Relative Energies. J. Molec. Catal., 91 (1), 71-82 (1994).
- 119 Filatov M.Yu., Shalyaev K.V., Talsi E.P. Why Do not 7-Coordinated Diperoxo Molybdenum Complexes Oxidize Alkenes. A Theoretical Analysis. J. Molec. Catal., 87 (1), L5-L9 (1994).
- 120 (Frusteri F.), Savinov E.N., (Parmaliana A.), Savinova E.R., Parmon V.N., (Giordano N.). Partial Oxidation of Ethane by *in situ* Generated H,O,. Catal. Lett., 27 (3-4), 355-360 (1994).
- 121 Gavrilin V.N., Yermakov D.Yu., Tretyakov G.V., Shangina A.V. Heterogeneous-Catalytic Method Processing of Nonsymmetric Dimethylhydrosine (NDMH) to Environmentally Safe Products. Utilization of Propellant Component. 2nd Sci.-Eng. Conf., Krasnoyarsk, Russia. Proc., (1994) 65-66, (in Russian).
- 122 (Gavrilov K.V., Kutsovskii Yu.E.), Paukshtis E.A., Okunev A.G., Aristov Yu.I. Adsorption of Aliphatic Alcohols, Alkanoic Acids and Acetone on the Silica Surface: Chemical and Steric Factors of Monolayer Formation, Apparent Fractal Dimension. Molec. Cryst. Liquid Crystals, 248 (1994) 159-171.
- 123 Gavrilov V.Yu. Application of Oxygen Physical Adsorption for Measuring the Surface Values of Disperse and Porous Materials. Kinet. Katal., 35 (3), 435-436 (1994), (in Russian).
- 124 Goncharova S.N., Bal'zhinimaev B.S., Tsybulya S.V., Zaikovskii V.I., Danilyuk A.F. Synthesis of Silver Supported Catalysts with Narrow Particle Size Distribution. 6th Inter. Symp. on Scientific Bases for the Preparation of Heterogeneous Catalysts, Louvain-la-Neuve, Belgium. Prepr., 3 (1994) 141-148.
- 125 Gorodetskii V., (Block J.H., Drachsel W.). Isothermal Oscillations of the Hydrogen-Oxidation Reaction on Platinum, Investigations in the Field Electron and Field Ion Microscope. Appl. Surf. Sci., 76/77 (1994) 129-135.
- 126 Gorodetskii V., (Drachsel W., Block J.H.). The Role of Phase Transition hex↔1x1 of Pt(100) Plane of the Field Emitter at H₂+O₂ and CO+O₂ Oscillatory Reactions was Studied by FEM and FIM. 41st Intern. Field Emission Symp., Rouen, France. Abstracts, (1994) IA-5.
- 127 Gorodetskii V., (Drachsel W., Block J.H.). The Surface Specificity of the Oscillating CO-Oxidation Investigated with a Pt-Field-Ion Emitter. Appl. Surf. Sci., 76/77 (1994) 122-128.

- 128 Gorodetskii V., (Drachsel W., Block J.H.). Field Ion Microscopic Studies of the CO Oxidation on Platinum: Field Ion Imaging and Titartion Reactions. J. Chem. Phys., 100 (9), 5907-6914 (1994).
- 129 Gorodetskii V., (Drachsel W., Ehsasi M., Block J.H.). Field Ion Microscopic Studies of the CO Oxidation on Platinum: Bistability and Oscillations. J. Chem. Phys., 100 (8), 6915-6922 (1994).
- 130 Gorodetskii V., (Ernst N., Drachsel W., Block J.H.). Field Induced Oxygen Layer Formation from H₂O and its Titration with H₂ on a Pt Emitter. 41st Intern. Field Emission Symp., Rouen, France. Abstracts, (1994) 2-2.
- 131 Gorodetskii V., (Lauterbach J., Rotermund H.-H., Block J.H., Ertl G.). Coupling between Adjacent Crystal Planes in Heterogeneous Catalysis by Propagating Reaction-Diffusion Waves. Nature, 370 (1994) 276-279.
- 132 Gorodetskii V.V., (Block J.H., Drachsel W., Ehsasi M.). Oscillations in the Carbon Monoxide Oxidation on Platinum Surfaces Observed by Field-Electron Microscopy. Appl. Surf. Sci., 67 (1993) 198-205.
- 133 Gorodetskii V.V., (Drachsel W., Block J.H.). Imaging of the Oscillating CO-Oxidation on Pt-Surfaces with Field Ion Microscopy. Catal. Lett., 19 (1993) 223-231.
- 134 Gorodetskii V.V., Smirnov M.Yu., Cholach A. HREELS/TDS Identification of Intermediates in the Low-Temperature H₂+O₂, NO+H₂, NH₃+O₂ Reactions on Pt(III) Surface. New Frontiers in Catalysis (Eds. Guczi F., et al.), Elsevier Sci. Publ., (B), 1587-1590 (1993).
- 135 (Gruzdkov Yu.A.), Parmon V.N. Resonant Second Harmonic Generation Study of Rhodamine B Adsorbed onto Fused Silica. J. Chem. Soc. Faraday Trans., 89 (22), 4017-4026 (1993).
- 136 Gulyaev K.S., Ostrovskii N.M., Startsev A.N. Gas-Phase Composition Influence on Catalysts during Fuel Dearomatization. Russia-Japan Joint Symp. on Petroleum, Natural Gas and Petrochemestry, Yuzhno-Sakhalinsk, Russia. Proc., (1993) 130-131.
- 137 Gulyaev K.S., Ostrovskii N.M., Startsev A.N. Kinetics of Benzene Hydration on Ni-Mo-Sulphide Catalysts under Steady-State and Transition Regimes. Izv. Vuzov, ser. Khim. & Khim. Tekhnol., (7), 59-64 (1993), (in Russian).
- 138 (Hellsing B.), Zhdanov V.P. Photoinduced Substrate-Mediated Dissociation of O₂ on Pd(III): Evaluation of the Curvival Probability. Chem. Phys. Lett., 226 (1994) 331-336.
- 139 (Hernandez E., Kawano M.), Shubin A.A., (Freeman C.M., Catlov C.R.A., Thomas J.M.), Zamaraev K.I. Structural and Dynamical Properties of Hydrocarbons in Silicalite. 9th Intern. Zeolite Conf., Boston, USA. Proc., I (1993) 695-702.
- 140 Igumenova T.I., Parmon V.N. Photocatalysis on the Base of Q-Side Nanoparticles of Transition Metal Sulphides in the Inner Cavities of Lipid Vesicles for Vectorial Electron Transfer through the Bilayer Membrane. 10th Intern. Conf. on Photochememical Conversion & Storage of Solar Energy - "IPS-10", Interlaken, Switzerland. Abstracts, (1994) 169.
- 141 Ilinitch O.M. Membrane Methods for Industrial and Environment-Protecting Catalytic Technologies: Gas Separation and Membrane-Assisted Homogeneous Catalysis. US-Russia Workshop on Environmental Catalysts, Wilmington, Delaware, USA. Proc., (1994) 26.

- 142 Ilinitch O.M., Fenelonov V.B., Gavrilov V.Yu., Okkel L.G., Zamaraev K.I. Polyphenyleneoxides in Membrane Gas Separation, in Separation Technology. Elsevier (Ed. E.F.Vasant), (1994) 573-581.
- 143 Ilinitch O.M., Lapkin A.A. Supramolecular Structure and Free Volume of Polyphenyleneoxides as Gas Separating Membrane Materials. 6th Intern. Conf. Polymer Supported Reaction, Venice, Italy. Proc., (1994) 277-278.
- 144 Ilinitch O.M., Lapkin A.A., Terskikh V.V. Free Volume and Gas Transport in Polyphenyleneoxides. Intern. Symp. on Membranes and Membrane Processes, Hangzhou. Proc., (1994) 192-194.
- 145 Ilinitch O.M., Lapkin A.A., Vetchinova Yu.S. Membrane Gas Separation and Reverse Osmosis/Nanofiltration for Industrial and Environmental Catalysis. 7th Intern. Symp. on Synth. Membranes in Science & Industry, Lyon, France. Proc., (1994) 182-185.
- 146 Ilinitch O.M., Semin G.L., Vetchinova Yu.S., Zamaraev K.I. Reverse Osmosis for Separation of Reaction Solutions in Homogeneous Catalysis. J. Membrane Sci., 86 (1994) 37-45.
- 147 Ilinich O.M., Vetchinova Yu.S. Negative Retention upon RO/NF Separations of Reaction Solutions in Catalytic Liquid Phase Sulphide Detoxications. Intern. Symp. on Membranes and Membrane Processes, Hangzhou. Proc., (1994) 95-97.
- 148 Ilinich O.M., Zamaraev K.I. Separation of Ethylene and Ethane over Polyphenyleneoxides Membranes: Transient Increase of Selectivity. J. Membrane Sci., 82 (1993) 149-155.
- 149 Ione K.G. Environmentally Friendly Process for the Basic and Fine Organic Synthesis Based on Zeolite Catalysts. US-Russia Workshop on Environmental Catalysis, Wilmington, Delaware, USA. Proc., (1994) 13.
- 150 Ismagilov Z.R. Meeting Report: US Russia Workshop on Environmental Catalysis, Wilmington, DE, USA, 14-16 Jan. 1994. Appl. Catal.: B, 4 (1), N12-N15 (1994).
- 151 Ismagilov Z.R., (Heywood A.C., Adamson M.G.), Kerzhentsev M.A. New Posibilities of Catalysis for Treatment of Hazardous Mixed Wastes from Nuclear Materials Processing Plants. US-Russia Workshop on Environmental Catalysis, Wilmington, Delaware, USA. Proc., (1994) 51.
- 152 Ismagilov Z.R., (Parmaliana A., Frusteri F., Miceli D.), Kirchanov A.A. Oxidative Coupling of Methane over Si-Mo-V Oxide Honeycomb Catalysts. 2nd Workshop Meeting on C₁-C₃ Hydrocarbon Conversion, Krasnoyarsk, Russia. Abstracts, (1994) 65-67.
- 153 Ismagilov Z.R., Dobrynkin N.M., Khairulin S.R. Direct Catalytic Oxidation of Hydrogen Sulphide - New Process for Environmental Protection. US-Russia Workshop on Environmental Catalysis, Wilmington, Delaware, USA. Proc., (1994) 30.
- 154 Ismagilov Z.R., Dobrynkin N.M., Khairulin S.R., Ismagilov F.R. Russian Refiner Tests New One-Stage N₂S Removal Process. Oil & Gas J., 7 (1994) 81-82.
- 155 Ismagilov Z.R., Podyacheva O.Yu., Ketov A.A. Preparation of La_{1-x}Sr_xMnO₃ Perovskite Catalysts Supported on Ceramic Foam Materials. Fall Meeting, Nov. 27-Dec. 2, 1994, Boston, USA. Abstracts (Materials Research Society), 6, 5 (1994) 619.
- 156 Ismagilov Z.R., Shkrabina R.A., Koryabkina N.A. Synthesis of Mechanically Strong and Thermally Stable Spherical Alumina Catalyst Support for the Process of Methane Dimerization in a Fluidized Bed. 2nd Workshop Meeting on C₁-C₃ Hydrocarbon Conversion, Krasnoyarsk, Russia. Abstracts, (1994) 58-60.

- 157 Ismagilov Z.R., Shkrabina R.A., Barannik G.B., Kerzhentsev M.A. New Catalysts and Processes for the Environmental Protection. 2nd Intern. Exhibition-Seminar "Catalysis-94", St. Petersburg. Proc. of Seminar "Urgent Problems of Catalyst. Manufacturing and the large-scale Application of Catalysis", Novosibirsk, Russia, 1 (1994) 54-64, (in Russian).
- 158 Isupova L.A., Sadykov V.A., Ivanov V.P., Rar A.A., Tsybulya S.V., Andriyanova M.P., Kolomiichuk V.N., Petrov A.N., Kononchuk O.F. Catalytic and Physico-Chemical properties of La_{1-x}Sr_xCoO₃ Perovskites. React. Kinet. Catal. Lett., 53 (1), 223-230 (1994).
- 159 Isupova L.A., Sadykov V.A., Solovieva L.P., Andriyanova M.P., Ivanov V.P., Kryukova G.N., Kolomiichuk V.N., (Avvakumov E.G., Pauli I.A., Andrushkova O.V., Poluboyarov V.A., Rozovskii A.Ya., Tretyakov V.F.). Monolith Perovskite Catalysts of Honeycomb Structure for Fuel Combustion. 6th Intern. Symp. on Scientific Bases for the Preparation of Heterogeneous Catalysts, Louvain-la-Neuve, Belgium. Preprints, 2 (1994) 231-239.
- 160 (Ivankin I.A., Awakumov E.G., Komarova N.I.), Anufrienko V.F., (Berdov G.I.). Mechanical Activation of Initial Feedstock Mixture as a Method to Increase the Whiteness of Cement Clinker. Zh. Prikl. Khim., 66 (11), 2468-2472 (1993), (in Russian).
- 161 Ivanov V.P., Fenelonov V.B., Avdeeva L.B., Goncharova O.V. Studies of Surface Structure of CFC by SIMS. React. Kinet. Catal. Lett., 53 (1), 197-203 (1994).
- 162 Ivanov V.P., Fenelonov V.B., Avdeeva L.B., Goncharova O.V. Study of Surface Structure of Catalytic Carbon Filaments by Secondary Ion Mass-Spectroscopy. React. Kinet. Catal. Lett., 53 (1), 197-203 (1994).
- 163 Ivanov V.P., Kochubey D.I., (Kutzenogii K.P., Bufetov N.S.). Aerosol Investigation by the Method of Secondary Ion Mass Spectrometry. J. Ecol. Chem., 4 (1993) 235-239.
- 164 Ivanov V.P., Kochubey D.I., (Kutzenogii K.P., Bufetov N.S.). Aerosol Investigation by Secondary Ion Mass Spectrometry. Optics of Atmosphere and Ocean, 7 (8), 1082-1084 (1994), (in Russian).
- 165 Ivanova A.S., Morez E.M., Polyakova G.M. Effect of Production Procedure, Origin and Content of R₂O₃ (R=Y, La, Ce) on Physico-Chemical Properties of R₂O₃-Al₂O₃. Kinet. Katal., 35 (5), 786-790 (1994), (in Russian).
- 166 Ivanova A.S., Moroz E.M. Effect of Production Method, Nature of Active Component and Carrier on the Catalyst of Complete Oxidation: M-Ce-Zr-0 and M-Ce-Zr-O/Support (M=Cr, Fe, Co). Kinet. Katal., 35 (6), 1-4 (1994), (in Russian).
- 167 (Janssen N.M.H., Nieuwenhuys B.E., Ikai M., Tanaka K.), Cholach A.R. Oscillatory Behaviour of the NO+H₂ Reaction over Rh(533). Surf. Sci., 319 (1994) L29-L33.
- 168 (Kachurovskaya N.A., Shchegoleva L.N.), Plakhutin B.N. Structure and Stability of SiH₃O₂ Radical. Zh. Strukt. Khim., 35 (1), 25-30 (1994), (in Russian).
- 169 Kachurovskii Yu.A., Karnaukhov N.A., Tsyrulnikov P.G., Doronin V.P., Drozdov V.A. Method of Detoxication of Gas Effluents from Organic Compounds and CO, a Reactor for its Performance. Patent RF № 2 018 052 (Russia). BI,15 (1994), (in Russian).
- 170 Kalinkin A.V., Pashis A.V., Bogdanov S.V. An XPS Investigation of Rh-Ti Alloy. Conf. on Application of Surfase & Interface Analysis, Catania, Italy. Proc., (1993) 203.
- 171 Kalinkina O.V., Kryukova G.N. Preparation of Rutile and Anatase TiO₂ with High Surface Area. Spring MRS Meeting, San Fransisco, USA. Proc., (1994) 62.

- 172 Kapterev S.V., Pai Z.P., Kundo N.N. Influence of Nitric Ion on Nitric Oxide Reduction by Ammonium Sulfite in Aqueous Solutions. 11th Intern. Congr. on Chem. Engineering, Chem. Equipment Design & Automation, Praha, Czech. Republic. Proc., B (1993) 39.
- 173 Khanayev V.M., Kuzin N.A., Kuzmin V.A. Decomposition of Liquid Hydrazine in Reactor with Fixed Catalyst Bed: Modeling. European Symp. on Multiphase Reactors, Lyon, France. Proc., (1994) 131-134.
- 174 Kharitonov A.S., Aleksandrova T.N., Panov G.I., Sobolev V.I., Sheveleva G.A., Paukshtis E.A. Experimental Proves of Oxygen alfa-Form Participation in Benzene Oxidation to Phenol over Fe-ZSM-5 Zeolite. Kinet. Katal., 35 (2), 296-298 (1994), (in Russian).
- 175 Kharitonov A.S., Sheveleva G.A., Sobolev V.I., Panov G.I., Ione K.G. Production Procedure of Phenol and its Derivatives. Patent RF № 2010790 (Russia). BI, 7 (1994), (in Russian).
- 176 Khasin A.V., Simentsova I.I., Yurieva T.M. Interaction of Hydrogen with Copper Chromite Surface. React. Kinet. Catal. Lett., 52 (1), 113-118 (1994).
- 177 Kholdeeva O.A., Maksimov G.M., Grigoriev V.A., Fedotov M.A. Alkene Oxidation Catalyzed by Transition Metal Substituted Heteropolytungstates. 1st Intern. Conf. on Process in Inorganic and Organometallic Chemistry, Polanica Zdroj, Poland. Absracts, (1994) 67.
- 178 Kholdeeva O.A., Maksimov G.M., Fedotov M.A., Grigoriev V.A. Stilbene Epoxidation with *t-Butyl* Hydroperoxide and Hydrogen Peroxide Catalyzed by Transition Metal Substituted Heteropolytungstates. 9th Intern. Symp. on Homogeneous Catalysis, Jerusalem, Israel. Abstracts, (1994) 10-11.
- 179 Kholdeeva O.A., Maksimov G.M., Fedotov M.A., Grigoriev V.A. Stilbene Epoxidation with *t-Butyl* Hydroperoxide and Hydrogen Peroxide Catalyzed by Transition Metal Substituted Heteropolytungstates. React. Kinet. Catal. Lett., 53 (2), 331-338 (1994).
- 180 Kikhtenko A.V., Goncharov V.B., Momot K.I., Zamaraev K.I. Fourier Transform Ion Cyclotron Resonance Studies of Gas-Phase Reactions between Tungsten Ions and Hydrocarbons. Organometallics, 13 (6), 2536-2538 (1994).
- 181 Kikhtyanin O.V., Ione K.G., Snytnikova G.P., Malysheva L.V., Toktarev A.V., Paukshtis E.A., (Spichtinger R., Schuth F., Unger K.K.). Anthraquinones Formation on Zeolites with BETA Structure. Zeolite and Related Microporous Materials: State of the Art 1994 (Stud. Surf. Sci. & Catal., vol. 84, Pt C), Amsterdam, (1994) 1905-1912.
- 182 Kirichenko O.A. Mechanical Testing of Catalysts for Fuel Combustion. I. Thermomechanical Stability. React. Kinet. Catal. Lett., 51 (1), 183-188 (1993).
- 183 Kirichenko O.A. Mechanical Testing of Fuel Combustion Catalysts. II. Thermal Shock Resistance. React. Kinet. Catal. Lett., 51 (1), 197-202 (1993).
- 184 (Kirichenko O.A., Andrushkova O.V.), Ushakov V.A., (Poluboyarov V.A.). Preparation of Cation-Substituted Hexaaluminates with Large Surface Area Using Mechanical Activation Methods. 6th Intern. Symp. on Scientific Bases for the Preparation of Heterogeneous Catalysts, Louvain-la-Neuve, Belgium. Prepr., (1994) 77-84.
- 185 Kirillov V.A., Akimov D.A. Wetting Efficiency of the Catalyst Particle. European Symp. on Catal. in Multiphase Reactors, Lyon, France. Proc., (1994) 51-52.
- 186 Kirillov V.A., Khanayev V.M. Liquid Distribution in the Trickle Bed Reactor. European Symp. on Catal. in Multiphase Reactors, Lyon, France. Proc., (1994) 121-125.

- 187 Kirillov V.A., Suzin N.A., Kuzmin V.A., Kulikov A.V., Shigarov A.B. Deep Oxidation of Hydrogen and Hydrocarbon Gases on Catalytic Heat Releasing Elements. Khim. Prom., 5 (1994) 332-336, (in Russian).
- 188 Kirillov V.A., Pai Z.P., Yermakova A., Kundo N.N. Sulphur Recovery in Processing of Raw Hydrocarbons. Russia-Japan Joint Symp. on Petroleum, Natural Gas and Petrochemistry, Yuzhno-Sakhalinsk, Russia. Proc., (1993) 142-143.
- 189 Kirillov V.A., Stegasov A.N. Analysis of Processes Proceeding in a Fixed Catalyst Bed Reactors at a Concurrent Flow of Gas and Liquid. Khim Prom., 3 (1994) 175-182, (in Russian).
- 190 Kiryanov D.I., Kolomytsev Yu.N., Radko D.M., Chalganov E.M., Belyi A.S., Duplyakin V.K. Nature of Platinum Ion Forms Modification by Sulphur in Alumoplatinum Catalysts. 4th European East-West Conf. & Exhibition on Materials and Process, St.Petersburg, Russia. Abstracts, 1 (1993) 25, (in Russian).
- 191 Kiseleva L.I., Khairulina L.N., Mashkina A.V. Study of Catalytic Reaction of *n*-Dodecanol with Hydrogen Sulphide. React. Kinet. Catal. Lett., 53 (1), 73-78 (1994).
- 192 Klenov O.P., Noskov A.S., Zolotarskii I.A., Gogin L.L., Matros Yu.Sh. Unsteady-State Catalytic Heat Production from Methane-Air Exhauts of Coal Mines. 2nd Intern. Exhibition-Seminar "Catalysis-94", St. Petersburg. Proc. of the Seminar "Urgent Problems of Catalysts Manufacturing and the large-scale Application of Catalysis", Novosibirsk, Russia. Abstracts, 2 (1994) 208-209.
- 193 Klimov O.V., (Khomyakova E.A.), Startsev A.N. Use of Re(C₅H₇O₂)₃ in Preparation of Catalysts for Olefin Metathesis. Catal. Lett., 19 (2, 3), 189-195 (1993).
- 194 Kolomytsev Yu.N., Chalganov E.M., Radko D.M., Semenova O.N., Belyi A.S. The Role of Astoichiometrical Components in the Reaction Environment of Reforming Process. Russia-Japan Joint Symp. on Petroleum, Natural Gas and Petrochemistry, Yuzhno-Sakhalinsk, Russia. Proc., (1993) 148-149.
- 195 Kolomytsev Yu.N., Kiryanov D.I., Chalganov E.M., Radko D.M., Belyi A.S., Duplyakin V.K. Nature of Modification of Ionic Pt Forms Properties by Sulphur in Reforming Catalysts. Russia-Japan Joint Symp. on Petroleum, Natural Gas and Petrochemistry, Yuzhno-Sakhalinsk, Russia. Proc., (1993) 144.
- 196 Kolosova I.E., Talsi V.P., Shitova N.B., Savelieva G.G., Likholobov V.A. Acetylene Polymerization on Palladium-Tin Catalysts. Vysokomolek. Soedin.: A, 35 (8), 1231-1235 (1993), (in Russian).
- 197 (Komorek J., Romotowski T., Serwicka E.), Mastikhin V.M. ZSM-5 Zeolite Modified with Vanadyl Ions. Zeolites, 14 (1994) 629-634.
- 198 Komova O.V., Tsykoza L.T., Simakov A.V., Ushakov V.A., Bolshov V.A., Barannik G.B., Ismagilov Z.R. Effect of Parent Titanium Oxide on the Physico-Chemical Properties of Cu-Ti Oxide Catalysts. React. Kinet. Catal. Lett., 52 (1), 129-137 (1994).
- 199 Konovalova T.A., Volodin A.M., Reznikov V.A. Testing of Lewis Acid Site Concentration on Oxide Surfaces by Bifunctional Nitroxyl Radicals. 27th Intern. Congr. on Magnetic Resonance and Related Phenomena - "AMPERE", Kazan, Russia. Proc., (1994) 400-401.
- 200 Korolkov V.V., Doronin V.P., Startsev A.N., Klimov O.V., Turekhanova R.N., Duplyakin V.K. Hydrodemetallization of Vanadylporphyrins on Mo and Ni-Mo Sulphide Catalysts Supported on Sibunit. Kinet. Katal., 35 (1), 96-99 (1994), (in Russian).

- 201 Korotkikh O.V., Barannik G.B., Arendarskii D.A., Ushakov V.A., Shkrabina R.A. Monolithic Honeycomb Catalysts on Modified Aluminosilicate Supports. 1st Intern. Conf. on Process in Inorganic and Organometallic Chemistry, Polanica Zdroj, Poland. Abstracts, (1994) 68.
- 202 Kovalchuk V.I., Nogin Yu.N., (Chesnokov N.V.), Ryndin Yu.A., (Kuznetsov V.N.). State and Catalytic Properties of (Pd+Ln)/SiO₂ Obtained by Organometallic Complexes Anchoring on the Support Surface. Kinet. Katal., 35 (1), 110-115 (1994), (in Russian).
- 203 Kozhevnikov I.V. Heteropolyacids as Catalysts for Organic Reactions. 2nd Intern. Symp. on Acid-Base Catalysis, Sapporo, Japan. Elsevier, Amsterdam (Stud. Surf. Sci. & Catal., vol. 90), (1994) 21-34.
- 204 Kozhevnikov I.V., (Sinnema A., Jansen R.J.J., van Bekkum H.). ¹⁷O NMR Determination of Proton Sites in Solid Heteropolyacid H₃PW₁₂O₄₀. ³¹P, ²⁹Si and ¹⁷O NMR, FT-IR XRD Study of H₃PW₁₂O₄₀ and H₄SiW₁₂O₄₀ Supported on Carbon. Catal. Lett., 27 (1, 2), 187-197 (1994).
- 205 Kozhevnikov I.V., (Sinnema A., Jansen R.J.J., van Bekkum H.) ¹⁷O NMR Determination of Proton Sites in Solid Heteropolyacid H₃PW₁₂O₄₀. Mendel. Commun., 3 (1994) 92-93.
- 206 Kozhevnikov I.V., Timofeeva M.N., (Krysin A.P.). A Catalyst and Industrial Processes for *n*-Substituted Phenols Production. 2nd Intern. Exhibition-Seminar "Catalysis-94", St. Petersburg. Proc. of Seminar "Urgent Problems of Catalysts Manufacturing and the largescale Application of Catalysis", Novosibirsk, Russia, 2 (1994) 186-187.
- 207 (Kravchenko R.L.), Fedotov M.A., Maksimovskaya R.I., Kuznetsova L.I. Synthesis and State of Cr(III) Complexes with Lacunar Heteropolyanions $[PW_{11}O_{39}]^7$ and $[P_2W_{20}O_{70}]^{10}$ in Concentrated Solutions. Zh. Neorg. Khim., 39 (4), 629-634 (1994), (in Russian).
- 208 (Kravchenko V.S., Potapova O.G., Zhuravleva M.A., Razlevinskaya O.V.), Makarshin L.L., (Uskov Ye.M., Mazhara A.P.). Synthesis and Properties of Bismuth-Containing High-Tc Ceramics. Intern. Workshop on Superconductivity, Kyoto, Japan. Proc., (1994) 222-223.
- 209 Krivoruchko O.P., Tanashev Yu.Yu., Aristov Yu.I., Parmon V.N. A New Low-Waste and Energy-Saving Technology of Catalysts and Supports Manufacturing with the Electron Beam Activation of Oxygen-Containing Solid Compounds. 2nd Intern. Exhibition-Seminar "Catalysis-94", St. Petersburg. Proc. of Seminar "Urgent Problems of the Catalyst Manufacturing and the largescale Application of Catalysis", Novosibirsk, Russia, 1 (1994) 48-53.
- 210 (Krylova L.F., Dikanskaya L.D.), Fedotov M.A. Monohistedine Complexes of Platinum(II) and Palladium(II). Koord. Khim., 20 (10), 780-785 (1994), (in Russian).
- 211 (Krylova L.F., Dikanskaya L.D.), Fedotov M.A. Monocycle Complexes of Platinum(II) and Palladium(II) with Glicine Amino Acids. Koord. Khim., 20 (I), 57-59 (1994), (in Russian).
- 212 Kryukova G.N., Chuvilin A.L., Sadykov V.A. Surface Structure of Oxide Catalysts Microcrystals: High Resolution Electron Microscopy Study. Intern. Symp. on Atomic-Scale Imaging of Surface & Interfaces, Boston, USA. Pittsburgh (Mater. Res. Soc. Symp., vol. 295), 295 (1993) 179-183.
- 213 Kryukova G.N., Kalinkina O.V. Synthesis and Characterization of Vanadium Doped Rutile Nanoparticles. Spring MRS Meeting, San Fransisco, USA. Proc., (1994) 129.
- 214 Kupina N.A., Vostrikova L.A., Snytnikova G.P., Ione K.G. New Filtration Material for Water Purification. 2nd Intern. Exhibition-Seminar "Catalysis-94", St. Petersburg. Proc. of Seminar "Urgent Problems of the Catalysts Manufacturing and the large-scale Application of Catalysis", Novosibirsk, Russia, 2 (1994) 130-131.

- 215 Kuvshinov G.G., Avdeeva L.B., Goncharova O.V., Mogilnykh Yu.I. Peculiarities of the Process of Producing of Carbon Materials of Fibrous Structure and Hydrogen by Hydrocarbon Decomposition in Instatic Catalyst Bed Reactor. Intern. Meeting on Chemical Engineering and Biotechnology - "Achema-94", Frankfurt-am-Main, Germany. Proc., (1994) 2.
- 216 Kuznetsov V.I., Sadykov V.A., Razdobarov V.A., Klimenko A.G. The Structural Features of Cobalt Oxides: ⁵⁷Fe Mossbauer Spectroscopy, TEM and Static Magnetic Susceptibility Measurements. J. Solid State Chem., 104 (1993) 412-421.
- 217 Kuznetsov V.L., (Malkov I.Yu.), Chuvilin A.L., Moroz E.M., Kolomiichuk V.N., Shaikhutdinov Sh.K., Butenko Yu.V. Study of Explosion Conditions Influence on Structure Detonation Soots, Synthesis of Ultra Disperse Diamond and Onion-Like Carbon. 4th European East-West Conf. & Exhibition on Materials and Process, St.Petersburg, Russia. Abstracts, (1993) D5 - 2.
- 218 Kuznetsov V.L., (Malkov I.Yu.), Chuvilin A.L., Moroz E.M., Kolomiichuk V.N., Shaikhutdinov Sh.K., Butenko Yu.V. Effect of Explosion Conditions on the Structure of Detonation Soots: Ultradisperse Diamonds and Onion Carbon. Carbon, 32 (5), 873-882 (1994).
- 219 Kuznetsov V.L., (Malkov I.Yu.), Chuvilin A.L., Butenko Yu.V. Onion-Like Carbon from Ultra-disperse Diamond. Chem. Phys. Lett., 222 (1994) 343-348.
- 220 Kuznetsov V.L., Chuvilin A.L., Butenko Yu.V. Study of Onion-Like Carbon Formation from Ultra Disperse Diamond. Fall Meeting, Nov. 27-Dec. 2, 1994, Boston, USA. Abstracts (Materials Research Society), (1994) 563.
- 221 Kuznetsov V.L., Elizarova G.L., Matvienko L.G., Lantyukhova I.G., Kolomiichuk V.N., Zhdanov A.A., Shchegolikhina O.I. Polyhedral Silsesquioxanes as Precursors of Tailor-Made Heterogeneous Catalyst Centers. I. Water Oxidation. J. Organomet. Chem., 475 (1994) 65-72.
- 222 Kuznetsova L.I., Likholobov V.A., Detusheva L.G. Oxidation of Alcohols and Aldehydes by Potassium Chlorate in the Presence of Ruthenium Heteropoly Complexes. Kinet. Katal., 34 (6), 1017-1019 (1993), (in Russian).
- 223 Lapina O.B., Nosov A.V., Mastikhin V.M., Dubkov K.A., Mokrinskii V.V. Surface Complexes Formed in V₂O₅-TiO₂-SiO₂ Catalysts according to ⁵¹V and ¹H High-Resolution Solid-State NMR Data. J. Molec. Catal., 87 (1), 57-66 (1994).
- 224 Lapina O.B., Shubin A.A. ⁵¹V Chemical Shift Tensor Component Distribution in Glasses and Vanadia Supported Catalysts. Experimental Results and Numerical Simulation of MAS and Static Powder Spectra. 27th Intern. Congr. on Magnetic Resonance and Related Phenomena - "AMPERE", Kazan, Russia. Proc., (1994) 623-624.
- 225 Lavrenko S.P., Fenelonov V.B., Zaikovskii V.I., Semikolenov V.A. Preparation and Study of Texture of Porous Composite Carbon Supports. 4th Intern. Symp. on Adsorption and Liquid Chromatography of Macromolecules, Omsk, Russia. Proc., (1994) 64-65, (in Russian).
- 226 Lebedeva S.L., Ostrovskii N.M., Spivak S.I. Lumping Analysis of Complex Reaction Mechanisms. I. Equilibrium Systems. Kinet. Katal., 34 (1993) 71-175, (in Russian).
- 227 Likholobov V.A. Environmentally Friendly Detoxication of Chloroorganics. US-Russia Workshop on Environmental Catalysis, Wilmington, Delaware, USA. Proc., (1994) 54.

- 228 (Lugovskoi A.I.), Belyi A.S., (Loginov S.A.), Bubnov Yu.N., Duplyakin V.K. New Catalysts for Oil-Refining and Petrochemistry of SHC "Ryazan Oil-Refining Plant". 2nd Intern. Exhibition- Seminar "Catalysis-94", St. Petersburg. Proc. of Seminar "Urgent Problems of the Catalysts Manufacturing and the large-scale Application of Catalysis", Novosibirsk, Russia, 2 (1994) 138.
- 229 (Lutsevich L.V.), Elokhin V.I., (Yablonskii G.S.). Monte-Carlo Studies of Trigger Self-Oscillations in the Bimolecular Heterogeneous Catalytic Reaction. React. Kinet. Catal. Lett., 51 (2), 269-277 (1993).
- 230 Lyakhova V.F., Barannik G.B., Ismagilov Z.R. Some Aspects of Extrusion Procedure for Monolithic SCR Catalyst Based on TiO₂. 6th Intern. Symp. on Scientific Bases for the Preparation of Heterogeneous Catal.. Louvain-la-Neuve, Belgium. Prepr., (1994) 371-378.
- 231 Makarova M.A., (Williams C.), Zamaraev K.I. Mechanistic Study of *sec*-Butyl Alcohol Dehydration on Zeolite H-ZSM-5 and Amorphous Aluminosilicate. J. Chem. Soc. Faraday Trans., 90 (14), 2147-2153 (1994).
- 232 Makarova M.A., Paukshtis E.A., (Thomas J.M., Williams C.), Zamaraev K.I. Dehydration of *n*-Butanol on Zeolite H-ZSM-5 and Amorphous Aluminosilicate: Detailed Mechanistic Study and the Effect of Pore Confinement. J. Catal., 149 (1), 36-51 (1994).
- 233 Makarova O.V., Yurieva T.M., Plyasova L.M., Krieger T.A., Zaikovskii V.I. Nature of Hydrogen Interaction with Oxide Copper Containing Catalysts. Kinet. Katal., 35 (3), 406-411 (1994), (in Russian).
- 234 Makarova O.V., Yurieva T.M., Krieger T.A., Plyasova L.M. Problems of Cu-Cr Oxide Catalysts Activation. 2nd Intern. Exhibition-Seminar "Catalysis-94", St.Petersburg. Proc. of Seminar "Urgent Problems of Catalyst Manufacturing and the large-scale Application of Catalysis", Novosibirsk, Russia, 2 (1994) 142-143.
- 235 Maksimov G.M., Golovin A.V. Tetrahydrofurane Polymerization Catalyzed by Heteropolyacid H₃PW₁₂O₄₀ in the Presence of Alcohols. Vysokomolek. Soedin.: B, 36 (3), 499-502 (1994), (in Russian).
- 236 Maksimov G.M., Maksimovskaya R.I., Kozhevnikov I.V. Electrodialysis Applied to Heteropolyacid Syntheses. Zh. Neorg. Khim., 39 (4), 623-628 (1994), (in Russian).
- 237 Maksimovskaya R.I., Bondareva V.M. Composition of Products of 12-Molybdophosphorous HPA Thermolysis Determined by Aqua Leaching and ³¹P NMR Methods. Zh. Neorg. Khim., 39 (8), 1298-1306 (1994), (in Russian).
- 238 Malakhov V.V. Stoichiography and Chemical Analysis of Unknown-Composition Materials. Zh. Analit. Khim., 49 (4), 349-360 (1994), (in Russian).
- 239 Malakhov V.V., Vlasov A.A., Boldyreva N.N., Dovlitova L.S. Differential Dissolution: A New Standardless Instrumental Method of Phase Analysis for Heterogeneous Catalysts. 2nd Intern. Exhibition-Seminar "Catalysis-94", St.Petersburg. Proc. of Seminar "Urgent Problems of Catalysts Manufacturing and the large-scale Application of Catalysis", Novosibirsk, Russia, 2 (1994) 175-176.
- 240 Malakhov V.V., Vlasov A.A., Boldyreva N.N., Dovlitova L.S. Flow-Elemental and Phase Analysis of Solid Substances under Dynamic Regime. Symp. on Flow Analysis, Moscow, Russia. Abstract, (1994) 12-13, (in Russian).

- 241 Malkov I.Yu., Titov V.M., Kuznetsov V.L., Chuvilin A.L. Formation of Carbon Particles of Onion-Like Structure from Ultradisperse Diamond. Fiz. Gor. Vzryv., 30 (1), 130-132 (1994), (in Russian).
- 242 Malozyomov Yu.V., Bunimovich G.A., Zolotarskii I.A., Bibin V.N., Davydov A.A., Buyevskaya O.V. Discrimination of Kinetic Models of the Methane Oxidative Coupling Process and Modeling of Adiabatic Reactor. 2nd Workshop Meeting on C₁-C₃ Hydrocarbon Conversion, Krasnoyarsk, Russia. Abstracts, (1994) 57-58.
- 243 Malozyomov Yu.V., Bunimovich G.A., Matros Yu.Sh., Chumakova N.A., Bal'zhinimaev B.S. Mathematical Modeling of Reverse Process of Sulphur Dioxide Oxidation with Regard for Crystallization of the Catalyst Active Component Melt. Teorit. Osnovy Khim. Tekhnol., 28 (1), 34-42 (1994), (in Russian).
- 244 Marina O.A., Sobyanin V.A., Belyaev V.D., Parmon V.N. The Effect of Electrochemical Pumping of Oxygen on Catalytic Behaviour of Metal Electrodes at Methane Oxidation. New Aspects of Spillover Effect in Catalysis for Development of Highly Active Catalysts, Amsterdam: Elsevier (Stud. Surf. Sci. Catal., v. 77), (1993) 337.
- 245 Martyanov I.N., Savinov E.N., Parmon V.N. Photooxidation of Organic Compounds in TiO₂+H₂O₂ System: Some Regularities. 10th Intern. Conf. on Photochemical Conversion and Storage of Solar Energy "IPS-10", Interlaken, Switzerland. Abstracts, (1994) 145-146.
- 246 Martyanov I.N., Savinov E.N., Parmon V.N. Mechanism of the Photocatalytic Reduction of Methyl-Orange on the CdS Colloids under Stationary Illumination. 10th Intern. Conf. on Photochemical Conversion and Storage of Solar Energy - "IPS-10", Interlaken, Switzerland. Abstracts, (1994) 165-166.
- 247 Mashkin V.Yu. Kinetic Study of Dimethylsulphide and Methanethiol Synthesis. Appl. Catal.: A, 109 (1), 45-61 (1994).
- 248 Mashkina A.V., (Savostin Yu.A., Kladova N.V.). Catalysts for Methyl Mercaptane Production. 2nd Intern. Exhibition-Seminar "Catalysis-94", St. Petersburg. Proc. of Seminar "Urgent Problems of the Catalyst Manufacturing and the large-scale Application of Catalysis", Novosibirsk, Russia, 1 (1994) 89-90.
- 249 Mashkina A.V., Mastikhin V.M., Paukshtis E.A., Mashkin V.Yu., Nosov A.V., Desyatov I.V. Catalytic Synthesis of Thiolane from Tetrahydrofuran and H₂S. Appl. Catal.: A, 116 (1 2), 95-108 (1994).
- 250 Mashkina A.V., Yakovleva V.N., Sachaltueva L.G. Catalytic Decomposition of Dimethyl Disulphide. React. Kinet. Catal. Lett., 53 (2), 363-368 (1994).
- 251 Mastikhin V.M. Characterization of Surface Active Sites of Catalysts with High Resolution Solid State NMR^α. Colloid and Surfaces A: Physico-Chemical and Engineering Aspects, 78 (1993) 143-166.
- 252 Mastikhin V.M., Nosov A.V., (Terskikh V.V.), Zamaraev K.I., (Washs I.E.). ¹H MAS NMR Studies of Alumina-Supported Metal Oxide Catalysts. J. Phys. Chem., 98 (1994) 13621-13624.
- 253 Matros Yu.Sh. VOC Control via the Catalytic Reverse-Process. US-Russia Workshop on Environmental Catalysis, Wilmington, Delaware, USA. Proc., (1994) 55.
- 254 Matros Yu.Sh., Noskov A.S., Zagoruiko A.N., Goldman O.V. Comparative Analysis of Catalytic Process Scheme Performance under Unsteady-State Regime. Teorit. Osnovy Khim. Tekhnol., 28 (2), 139-144 (1994), (in Russian).

- 255 Matveev K.I., Zhizhina E.G., Odyakov V.F., Parmon V.N. 2-Methyl-1-Naphthol Oxidation to 2-Methyl-1,4-Naphthoquinone (Vitamin K₃) by Interphase Catalysis in the Presence of Vanadiummolybdophosphorous Heteropolyacids. Izv. RAN, ser.Khim.,7 (1994) 1208-1211, (in Russian).
- 256 (Menushenkov A.P., Ignatov A.Yu., Galkin S.G., Ivanov A.A., Elesin V.F., Rudnev I.A.), Chernov V.A., Kochubey D.I., Nikitenko S.G. Radiative Defects in HTSC Thin Films: EXAFS and XANES Study. Phys. Low-Dim. Struct., 3 (1994) 9-16.
- 257 Mikenas T.V., Zakharov V.A., Makhtarulin S.I. Supported Ti-Mg and V-Mg Catalysts for Olefins Polymerization with Various Content of Transition Metal. Intern. Symp. on Synthetic, Structural and Industrial Aspects of Stereospecific Polymerization "Stepol-94", Milan, Italy. Proc., (1994) 182.
- 258 Mikheeva E.P., Ruzankin S.F., Zhidomirov G.M. SCF MS Xa Calculation for the Core Level Coordination Behaviour of Low-Coordinated Oxygen Ions on the Surface of Magnesium Oxide. React. Kinet. Catal. Lett., 51 (2), 357-364 (1993).
- 259 Molchanov V.V., Goidin V.V. Mechanochemical Activation Use to Increase the Strength of Dehydrogenation Phosphate Catalyst. Khim. Prom., 12 (1993) 613-615, (in Russian).
- 260 Moroz B.L., Likholobov V.A. Origin of Agglomerates Observed in High Resolution Transmission Electron Microscopy Micrographs of a Catalyst Containing Platinum(II) Complexes Anchored on Phosphinated SiO₂. Computer Simulation of HRTEM Images. J. Molec. Catal., 87 (1994) 231-242.
- 261 Moroz B.L., Mudrakovskii I.L., Rogov V.A., Likholobov V.A. Olefin Hydroformylation Using Anchored Cobalt and Palladium-Cobalt Carbonyl Complexes: Study on the Origins ot Synergetic Behaviour. 9th Intern. Symp. on Homogeneous Catalysts, Jerusalem, Israel. Proc., (1994) 346-347.
- 262 Moroz E.M. The Use of Radial Electron Distribution Technique for Characterization of Supported Metallic Catalysts. 16th Conf. on Applyed Crystallography, Cieszyn, Poland. Abstracts, (1994) 23-24.
- 263 Moroz E.M. X-Ray Study of New Aluminium and Carbon Supports for Catalysts. 15th European Crystallographic Meeting, Dresden, Germany. Abstracts, (1994) 103.
- 264 Moroz E.M. X-Ray PPA Method for Structure Studies of Clusters and Highly Disperse Materials. 1st Russian Conf. on Cluster Chemistry, St. Petersburg, Russia. Proc., (1994) 11-12, (in Russian).
- 265 Moroz E.M., Bogdanov S.V., Simonov P.A. X-Ray Diffraction Studies of Structure and Substructure Pd/C Catalysts. 15th European Crystallographic Meeting, Drezden, Germany. Abstracts, (1994) 104.
- 266 (Motovilov K.Ya., Rastopshina L.V., Gusamova E.B.), Matveev K.I., Zhizhina E.G., Odyakov V.F. Recommendations on the Application of Vitamin K (Vicasol) in Poultry Breeding, which is Prepared via "Vikasib" Technology, Developed at the Boreskov Institute of Catalysis . Inst. Catal., Novosibirsk, Russia, (1994) 7 p., (in Russian).
- 267 Muzykantov V.S., Shestov A.A., (Ehwald H.). Mechanisms of Catalytic Activation of Methane and Ethylene on Magnesia Surface Elucidated by Isotopic Kinetics. 2nd Workshop Meeting on C₁-C₃ Hydrocarbon Conversion, Krasnoyarsk, Russia. Abstracts, (1994) 35-36.

- 268 Nogin Yu.N., (Chesnokov N.V., Kovalchuk V.I.). Organometallic Derived (Pd+Ln)/SiO₂ Catalysts for the Reactions of Synthesis Gas Conversion. Catal. Lett., 23 (1, 2), 79-86 (1994).
- 269 Noskov A.S. Theory and Practice of Catalytic Processes Performance under Unsteady-State Conditions. 4th Russian Conf. on Dynamics of Processes and Setups for Chemical Technology, Yaroslavl, Russia. Abstracts, 1 (1994) 15-17, (in Russian).
- 270 Noskov A.S., (Chumachenko V.A.). New Processes and Reactors for the Catalytic Purification of Industrial Gases. Russian Seminar on Ecological Examination of General Layoutsof Big Cities, Using Novosibirsk as an Example, Novosibirsk, Russia. Proc., 2 (1993) 168-191, (in Russian).
- 271 Noskov A.S., Abdulin I.R. Nitrogen Oxide (I): Sources of Discharge. Chemistry for Sustainable Development, 1 (3), 403-405 (1993), (in Russian).
- 272 Noskov A.S., Abdulin I.R., Matros Yu.Sh., Vanin G.V. Nitrogen Oxide: Sources and Purification Method. 2nd Tokyo Conf. on Advanced Catal. Science & Technology -"TOCAT-2", Tokyo, Japan. Proc., (1994) 329-330.
- 273 Noskov A.S., Bobrova L.N., Matros Yu.Sh. Control NO_x and the N-Containing by Reverse Flow Process. US-Russia Workshop on Environmental Catalysis, Wilmington, Delaware, USA. Proc., (1994) 41.
- 274 Nosova L.V., Kalinkin A.V., Paukshtis E.A., Talsi E.P., Ryndin Yu.A. State of Components in PdCu/Al₂O₃ Catalysts Obtained via Anchored Metal Complexes. React. Kinet. Catal. Lett., 53 (1), 139-146 (1994).
- 275 Nosova L.V., Zaikovskii V.I., Ryndin Yu.A. Catalytic Properties of PdCu/A1₂O₃ System Obtained via Anchored Metal Complexes. React. Kinet. Catal. Lett., 53 (1), 131-138 (1994).
- 276 Odyakov V.F., Matveev K.I. Preparation Procedure of Decavanadates of Alkaline and Alkaline-Earth Metals. Patent RF № 1549009 (Russia). BI, 1 (1994), (in Russian).
- 277 Ohlopkova L.B., Lisitsyn A.S., Kuznetsova N.I., Likholobov V.A. Structure Sensitivity of Fe(II) Oxidation on Palladium and Platinum Catalysts. React. Kinet. Catal. Lett., 52 (2), 385-392 (1994).
- 278 Okkel L.G., Fenelonov V.B. Study of Graun-Containing Polymers in Mesoporous Matrices. 4th Intern. Symp. on Adsorption and Liquid Chromatography of Macromolecules, Omsk, Russia. Proc., (1994) 38-43, (in Russian).
- 279 Okunev A.G., Gavrilov K.B., Paukshtis E.A., Aristov Yu.I. Apparent Fractal Dimension of Silica Gels: Chemical and Geometrical Factors. Fall Meeting, Nov. 27-Dec. 2, Boston, USA. Abstracts (Materials Research Soc.), (1994) 563.
- 280 Ostrovskii N.M. Mechanisms and Kinetics of Catalyst Deactivation. Izv. Vuzov, ser. Khim & Khim. Tekhn., 7 (1993) 47-59, (in Russian).
- 281 Ostrovskii N.M., Bukhavtseva N.M., Duplyakin V.K. Catalytic Reactions Accompanied by Capillary Condensation. I. Formulation of the Problems. React. Kinet. Catal. Lett., 53 (1), 253-259 (1994).
- 282 Ostrovskii N.M., Demanov Yu.K., Duplyakin V.K. The Role of Electron-Difficient Platinum in the Mechanism of Paraffin Dehydrocyclization. Russia-Japan Joint Symp. on Petroleum, Natural Gas and Petrochemistry, Yuzhno-Sakhalinsk, Russia. Proc., (1993) 175-176.

- 283 Pai Z.P. The Method of SO₂ and NO_x Removal from Waste Gases. 1st Intern. Conf. on Environ. Technology Business Action, Moscow, Russia. Proc., (1994) 384.
- 284 Pai Z.P., Kapterev S.V., Yermakova A., Kundo N.N. Reduction of Nitric Oxide in Aqueous Solutions Containing SO₂³⁻ and S₂O₃²⁻ Ions. 11th Intern. Congr. on Chem. Engineering, Chem. Equipment Design ang Automation, Praha, Czech. Republic. Proc., B (1993) 38.
- 285 Pai Z.P., Kundo N.N., Kirillov V.A. Chemical Properties of Liquid Phase Catalytic Process for Sulphur Removal . 11th Intern. Congr. on Chem. Engineering, Chem. Equipment Design and Automation, Praha, Czech. Republic. Proc., B (1993) 37.
- 286 Pai Z.P., Yermakova A., Kundo N.N., Kirillov V.A. Sulphur Production in the Processes of Purification and Conversion of Hydrocarbon Raw Materials. Chemistry for Sustainable Development, 2 (1994) 423-425.
- 287 Pai Z.P., Yermakova A., Kundo N.N., Kirillov V.A. Sulphur Production in the Processes of Purification and Conversion of Hydrocarbon Raw Materials. Russia-Japan Joint Symp. on Petroleum, Natural Gas and Petrochemistry, Yuzno-Sakhalinsk, Russia. Proc., (1993) 142-143.
- 288 Pak S., (Rozynek M.P., Lunsford J.H.). Conversion of Methyl Radicals to Methanol and Formaldehyde over Molybdenum Oxide Catalysts. J. Phys. Chem., 98 (45), 11786-11790 (1994).
- 289 Pakhomov N.A., Buyanov R.A. Regularities of Pt Precursors and Modifying Dopes Sorption during the Preparation of Bimetal Catalysts Supported on Spinels. 6th Intern. Symp. on Scientific Bases for the Preparation of Heterogeneous Catal., Louvain-la-Neuve, Belgium. Prepr., 3 (1994) 323-332.
- 290 Panchenko V.N., Zakharov V.A., Nesterov G.A., Yechevskaya L.G. Copolymerization of Ethylene and α-Olefins on Supported Catalysts Containing Alkyl and Hydride Complexes of Zr and Hf. Vysokomolek. Soedin., 36 (1), 5-9 (1994), (in Russian).
- 291 Pankratiev Yu.D., Turkov V.M., Bobrov N.N., Belitskii I.A., Seretkin Yu.V., Fursenko V.A. Development of Quantitative Estimation Procedure of Zeolites in Rocks according to Adsorption of Carbon Dioxide and Nitrogen. Development and Creation of a Laboratory Model Setup "Tseosorb-KK2". Report on "Zeolites of Russia", Institute of Catalisis, Novosibirsk, Russia, (1994) 90 p., (in Russian).
- 292 Panna O.V., Sobolev V.I., Panov G.I. Room Temperature Oxidation of Methane to Methanol on FeZSM-5 Zeolite Surface. 2nd Workshop Meeting on C₁-C₃ Hydrocarbon Conversion, Krasnoyarsk, Russia. Abstracts, (1994) 42-43.
- 293 Panov G.I. Wastes as Raw Materials: Potentiality of Nitrous Oxide as an Oxidant in Organic Synthesis. US-Russia Workshop on Environmental Catalysis, Wilmington. Delaware, USA. Proc., (1994) 34.
- 294 Panov G.I., Sobolev V.I., Kharitonov A.S., Paukshtis E.A. On the Origin of High Efficiency of ZSM-5 Zeolites in Oxidative Hydroxylation of Aromatics with N₂O. 15th Conf. on Catalysis of Organic Reactions, Phoenix (New York), USA. Papers, (1994) 525-530.
- 295 Parmon V.N. Nontraditional Power Generation in Siberia. EKO. 7 (1994) 152-169. (in Russian).
- 296 Parmon V.N. Photocatalytic and Electrocatalytic Conversion of C₁-C₃ Hydrocarbons. 2nd Workshop Meeting on C₁-C₃ Hydrocarbon Conversion. KrasnoyarsK. Russia. Abstracts. (1994) 109-110.

- 297 Parmon V.N. Russia's Catalyst Needs, Development and Deployment of New Technologies. 2nd Intern. Exhibition-Seminar "Catalysis-94", St. Petersburg. Proc. of Seminar "Urgent Problems of Catalysts Manufacturing and the large-scale Application of Catalysis", Novosibirsk, Russia, 2 (1994) 10-17.
- 298 Parmon V.N. Russia's Catalyst Needs, Development and Deployment of New Technologies. Worldwide Catalyst Industry Conf. - "CATACON-94", Philadelphia, USA. Proc., (1994) 10 p.
- 299 Parmon V.N. Catalysis and Catalytic Technologies in Biomass Utilization for Needs of Energetics. 8th European Conf. on Biomass for Energy, Environment, Agriculture and Industry, Vienne, Austria. Abstracts, (1994) 13B.
- 300 Parmon V.N., (Burdukov A.P., Belyaev L.S., Kler A.M., Koshelev A.A., Marchenko O.V., Tyurina E.A.). Low-Power Generation and Nontraditional Production and Sources of Power: their Role and Place in the Power Generation of Siberia in the Nearest Future and in Sight. Ros. Khim. Zh., 3 (1994) 34-39, (in Russian).
- 301 Parmon V.N., Gruzdkov Yu.A., (Burdukov A.P., Belyaev L.S., Kler A.M., Koshelev A.A., Suturikov O.B., Tyurina E.A.). Low-Power Generation and Nontraditional Production and Sources of Power: their Role and Place in the Power Generation of Siberia in the Nearest Future and in Sight. Ros. Khim. Zh., 3 (1994) 40-55, (in Russian).
- 302 Parmon V.N., Kildyashev S.F. Catalysis: Industry and New Generation. Nauka v Sibiri, 28 (1994) 10, (in Russian).
- 303 Parmon V.N., Levitskii E.A., Elokhina N,V., Zagoruiko A.N., Egiazaryan G.G. Heat-Accumulating Material. Patent RF № 2008776 (Russia). BI, 5 (1994), (in Russian).
- 304 Parmon V.N., Yurieva T.M. CO₂ Emission in Russia: Current Situation and Future. Renewable and Nontraditional Raws for the Energy Carriers Production. In "Round Table on Hydrogen Energy", Hambourg, Germany, (1994) 5 p.
- 305 Parmon V.N., Zamaraev K.I., Khramov M.I. Photocatalysis in the Troposphere and its Possible Impact on Global Chemistry of the Earth Atmosphere. US-Russia Workshop on Environmental Catalysis, Wilmington, Delaware, USA. Proc., (1994) 47.
- 306 Paukshtis E.A., Zakharov V.A., Makhtarulin S.I., Mikenas T.V., Vitus E.N. Investigation of Surface Acid Sites of Highlydisperse Magnesium Chloride and Titanium-Magnesium Catalysts for Ethylene Polymerization by IR Spectroscopy of Diffuse Reflectance. Kinet. Katal., 35 (6), 918-923 (1994), (in Russian).
- 307 Pelmenshchikov A.G., (Morosi G., Gamba A., Zecchina A., Bordiga S.), Paukshtis E.A. Mechanisms of Methanol Adsorption on Silicate and Silica: IR Spectra and *ab-initio* Calculations. J. Phys. Chem., 97 (46), 11979-11986 (1993).
- 308 Pelmenshchikov A.G., (Morosi G., Gamba A.). Quantum Chemical Interpretation of IR Data of Methanol Adsorption on Zeolites and Silica. 9th Intern. Zeolite Conf., Boston, USA. Proc., 1 (1993) 537-544.
- 309 Pelmenshchikov A.G., (van Santen R.A.). Water Adsorption on Zeolites: *Ab-Initio* Interpretation of IR Data. J. Phys. Chem., 97 (41), 10678-10680 (1993).
- 310 Pelmenshchikov A.G., (van Santen R.A., Janchen J., Meijer E.). CD₃CN as a Probe of Lewis and Bronsted Acidity of Zeolites. J. Phys. Chem., 97 (42), 11071-11074 (1993).

- 311 Pelmenshchikov A.G., (Santen R.A., van Wolput J.H.M.C., van Janchen J.). The IR Transmission Windows of Hydrogen Bonded Complexes in Zeolites: A New Interpretation of IR Data of Acetonitrile and Water Adsorption on Zeolite Bronsted Sites. Zeolites and Related Microporous Materials: State of the Art 1994 (Stud. Surf. Sci. and Catal., v. 84, Pt. C), Amsterdam, (1994) 2179-2186.
- 312 (Pestryakov A.N., Devochkin A.N.), Davydov A.A. Study of Atoms, Ions and Clusters of Supported Silver by the Method of Reflectance Electron Spectroscopy. 49th Intern. Symp. on Molec. Spectroscopy, Columbus, USA. Abstract, (1994) 85.
- 313 (Pestryakov A.N.), Davydov A.A. Active Sites of Silver Catalysts for Methanol Oxidation. Kinet. Katal., 35 (2), 279-281 (1994), (in Russian).
- 314 (Pestryakov A.N.), Davydov A.A., (Roznina M.I.). Modified Silver Catalysts for Methanole Oxidation to Formaldehyde. 2nd Intern. Exhibition-Seminar "Catalysis-94", St. Petersburg. Proc. of Seminar "Urgent Problems of Catalysts Manufacturing and the large-scale Application of Catalysis", Novosibirsk, Russia, 2 (1994) 151-152.
- 315 Pinaeva L.G., Lapina O.B., Mastikhin V.M., Nosov A.V., Bal'zhinimayev B.S. ¹H and ⁵¹V High-Resolution Solid State Nuclear Magnetic Resonance Studies of Supported V₂O₅/TiO₂ Catalysts. J. Molec. Catal., 88 (3), 311-324 (1994).
- 316 Piryutko L.V., (Parenago O.O., Lunina E.V.), Kharitonov A.S., Okkel L.G., Panov G.I. Silylation Effect on the Catalytic Properties of Fe-ZSM-11 in Benzene Oxidation to Phenol. React. Kinet. Catal. Lett., 52 (2), 275-283 (1994).
- 317 Plakhutin B.N., Arbuznikov A.V., (Trofimov A.V.). Coupling Coefficients for Systems with Two Open Electronic Shells. Transition-Metal Ions with p^m dⁿ Configuration. Intern. J. Quant. Chem., 45 (1993) 363-383.
- 318 Plaksin G.V., Moroz E.M., Zaikovskii V.I., Semikolenov V.A. Study of Graphitization of Carbon Support "Sibunit" of Various Texture. 4th Intern. Symp. on Adsorbtion and Liquid Chromatography of Macromolecules, Omsk, Russia. Abstract, (1994) 30-31, (in Russian).
- 319 Plaksin G.V., Semikolenov V.A. Porous Carbon Material. Patent RF № 2008969 (Russia). BI, 5 (1994), (in Russian).
- 320 Plyasova L.M., Yurieva T.M., Solovieva L.P., Krieger T.A., Makarova O.V. Structure and Phase Composition of Complex Cu-Containing Oxides in Hydrogen Medium from HT Data *in situ*. Intern. Conf. on Powder Diffraction and Crystal Chemistry, St. Petersburg, Russia. Abstracts, (1994) 79.
- 321 Popova G.Ya., Andrushkevich T.V. Study of Catalytic Properties and Phase Composition of the Products of Phosphoromolybdenum HPA Decomposition. II. Catalytic Properties in Acrolein Oxidation. Kinet. Katal., 35 (1), 135-138 (1994), (in Russian).
- 322 Popova G.Ya., Andrushkevich T.V., Bondareva V.M., Zakharov I.I. Mechanism of Oxygen Insertion in Products of Acrolein Oxidation on H₃PMo₁₂O₄₀ and K₃PMo₁₂O₄₀. Kinet. Katal., 35 (1), 91-95 (1994), (in Russian).
- 323 Prokopiev S.I., Aristov Yu.I., Parmon V.N. Direct Conversion of Chemical Energy into Mechanical Work: New Flow Diagram and Thermodynamic Analysis. Izv. RAN, ser. Energy, 69 (3), 346-351 (1994), (in Russian).
- 324 Prokopiev S.I., Aristov Yu.I., Parmon V.N. Production of Mechanical Work in the Gas-Turbine Unit, Using Fuels Capable of Reversible Exothermal Conversions with a Decrease in Mole Number. Izv. Akad. Nauk, ser. Energy, 3 (1994) 70-78. (in Russian).

- 325 Prudnikova O.Yu., Davydov A.A. Cataion State in Transition Metals on Catalyst Surface: IRS Study with Adsorbed Molecule-Tests (CO, NO). XI. Cu-Co-Al Catalysts. Kinet. Katal., 35 (2), 307-310 (1994), (in Russian).
- 326 Rar A., (Tatsuo Matsushima). Desorption and Dissociation of Oxygen Admolecules on a Stepped Platinum(533) Surface. Surf. Sci., 318 (1, 2), 89-96 (1994).
- 327 Reshetnikov S.I., Bal'zhinimayev B.S., Gayevoi V.P., Ivanov A.A. Mathematical Modeling of Reactions of Dioxide Sulphur Oxidation in a Reactor with a Fluidized Catalyst Bed Taking Account of a Catalyst Unsteady State. Khim. Prom., 12 (1993) 651-660, (in Russian).
- 328 Reutova O.A., Bukhavtseva N.M., Ostrovskii N.M., Duplyakin V.K. Selective Oil Evaporation from Porous Adsorbent in the Combined Processing of Oil and Coal. 2nd Intern. Conf. on Petroleum Chemistry, Tomsk, Russia. Abstracts, (1994).
- 329 Reutova O.A., Ostrovskii N.M. Kinetic Model for Coke Deactivation of Supported Platinum-Alumina Catalysts. Izv. Vuzov, ser. Khim. Tekhnol., 7 (1993) 64-71, (in Russian).
- 330 Romannikov V.N., lone K.G. The Peculiarities of the Ethylation of Toluene and Benzene on Modified Beta Zeolites. J. Catal., 146 (1), 211-217 (1994).
- 331 Romannikov V.N., Stepanov A.G., Luzgin M.V., Zamaraev K.I. Properties of Carbenium Ion of Octene-1 Adsorbed on Zeolite H-ZSM-5. Catal. Lett., 24 (3-4), 271-284 (1994).
- 332 Romannikov V.N., Stepanov A.G., Maryasov A.G., Zamaraev K.I. Study of Molecular Mobility in Catalytic Dehydration of Tretbutyl Alcohol on Zeolite ZSM-5 by Solid State NMR on Deuterium Nuclei. Magnetic Resonance in Chemistry, 32 (1994) 16-23.
- 333 Sadykov V.A., (Rozovskii A.Ya., Lunin V.V., Tretyakov V.F.). Methods of Waste Gases Cleaning. Russia-Japan Joint Symp. on Petroleum, Natural Gas and Petrochemistry, Yuzhno-Sakhalinsk, Russia. Proc., (1993) 139.
- 334 Sadykov V.A., (Rozovskii A.Ya., Lunin V.V., Matyshak V.A.). New Catalysts for Selective Reduction of NO by Hydrocarbons: Performance and Mechanism of Action. US-Russia Workshop on Environmental Catalysis, Wilmington, Delaware, USA. Proc., (1994) 20.
- 335 Sadykov V.A., Alikina G.M., Bunina R.V., Ivanova A.S., (Rozovskii A.Ya., Tretyakov V.F., Lunin V.V., Lunina E.V., Kharlamov A.N., Matyshak V.A.). New Catalysts for Selective Reduction of NO by Hydrocarbons in Oxygen Excess: Performance, Mechanism of Action and Preparation. 2nd Tokyo Conf. on Advanced Catalytic Science and Technology -"TOCAT-2", Tokyo, Japan. Proc., (1994) 315-316.
- 336 Sadykov V.A., Isupova L.A., Tikhov S.F., Kimkhai O.N. Perovskite Catalysts: High-Surface-Area Powders Synthesis, Monoliths Shaping and High-Temperature Application. Fall Meeting, Nov. 27-Dec. 2, Boston, USA. Proc. (Materials Res. Soc., v. 4.2), (1994) 615.
- 337 Salanov A.N., Savchenko V.I. Mechanisms of Oxygen Interaction with Rhodium. Conf. on Application of Surface and Interface Analysis, Catania, Italy. Proc., (1993) 243.
- 338 Salanov A.N., Savchenko V.I. Oxygen Interaction with Rhodium at Low Pressures. Surf. Sci., 296 (3), 393-399 (1993).
- 339 Salanov A.N., Savchenko V.I. Oxygen Adsorption on Rhodium at Low Pressures. Kinet. Katal., 34 (3), 540-544 (1993), (in Russian).
- 340 Salanov A.N., Savchenko V.I. Mechanism of Low-Temperature Oxidation of Rhodium. Kinet. Katal., 35 (5), 780-785 (1994), (in Russian).

- 341 Savchenko V.I. Thermal Desorption from Discretely Heterogeneous Surface with Account for Diffusion between Various Surface Regions. React. Kinet. Catal. Lett., 49 (2), 251-259 (1993).
- 342 Savchenko V.I. Thermal Desorption from Discrete Inhomogeneous Surface. Kinet. Katal., 35 (3), 349-354 (1994), (in Russian).
- 343 Savinov E.N., (Nagornyi V.E.), Parmon V.N. Effect of the Excess Charge of Colloidal Particles of Cadmium Sulphideon the Rate of Interphase Electron Transfer. Khim. Fiz., 13 (10), 56-65 (1994), (in Russian).
- 344 Savinov E.N., Martyanov I.N., Parmon V.N. Disperse Semiconductors as Photocatalysts for Water Purification. US-Russia Workshop on Environmental Catalysis, Wilmington, Delaware, USA. Proc., (1994) 49.
- 345 Savinova E.R., (Dolhofer K.). Double-Layer Effects in the Cathodic Reduction of Hydrogen Peroxide on Silver Electrodes. Intern. Conf. - "Electrochem-94", Edinburgh, England. Abstracts. (1994) 77.
- 346 Savinova E.R., Vorontsov A.V., Parmon V.N. Two Step Carbon Dioxide Reduction to C₂-C₄-Alcohols Using Carbon Gas-Diffusion Electrode. Intern. Conf. - "Electrochem-94", Edinburgh, England. Abstracts, (1994) 76.
- 347 Sazonov V.A. Ozone-Catalytic Purification of Ventilation and Exhaust Gases from Volatile Organic Compounds. 1st Intern. Environmental Technology Business Action Conf., Moscow, Russia. Proc., (1994) 378.
- 348 Sazonova N.N., Tsykoza L.T., Simakov A.V., Barannik G.B., Ismagilov Z.R. Relationship between Sulphur Dioxide Oxidation and Selective Catalytic no Reduction by Ammonia on V₂O₅-TiO₂ Catalysts Doped with WO₃ and Nb₂O₅. React. Kinet. Catal. Lett., 52 (1), 101-106 (1994).
- 349 (Schipko M.L.), Fenelonov V.B., (Shevtsov E.V.), Okkel L.G. Production of Supports from Catalysts of Coking and Sorbents from Brown Coal. React. Kinet. Catal. Lett., 53 (2), 303-307 (1994).
- 350 Semikolenov V.A., Lavrenko S.P., Zaikovskii V.I. Sintering of Pd Particles on the Surface of Carbon Supports in Hydrogen. React. Kinet. Catal. Lett., 51 (2), 507-517 (1993).
- 351 Semikolenov V.A., Lavrenko S.P., Zaikovskii V.I., Boronin A.I. Pd/C Catalyst. Deactivation and Behaviour of Supported Pd Particles upon Heating. React. Kinet. Catal. Lett., 51 (2), 517-524 (1993).
- 352 Semikolenov V.A., Lavrenko S.P., Zaikovskii V.I., Boronin A.I., Plaksin G.V. Peculiarities of Palladium Particles Sintering on Carbon Support Surface. Kinet. Katal., 35 (3), 437-443 (1994), (in Russian).
- 353 Semikolenov V.A., Lavrenko S.P., Zaikovskii V.I. Regularities of Supported Palladium Particles Formation in Pd/C Catalysts. Kinet. Katal., 35 (4), 622-625 (1994), (in Russian).
- 354 Semikolenov V.A., Plaksin G.V. Porous Carbon Material. Patent RF № 2008969 (Russia). BI, 5 (1994). (in Russian).
- 355 Semikolenova N.V., Nesterov G.A., Zakharov V.A. Ethylene Polymerization on Supported Catalysts Obtained via Intereaction of Benzil and Hydride Zirconium Complexes with Carbon Supports. Vysikomolek. Soedin.. 36 (6), 908-913 (1994), (in Russian).

- 356 Shaikhutdinov Sh.K., Kochubey D.I. Scanning Tunneling Microscopy Study of Porous Carbon Impregnated with Palladium Chloride. Catal. Lett., 28 (2-4), 343-350 (1994).
- 357 (Shepotko M.L.), Davydov A.A., Budneva A.A., Buyevskaya O.V. Base Sites on Oxide Surface: their Effect on Catalytic Methane Coupling. 4th European Workshop on Methane Activation, Eindhoven, the Netherlands. Proc., (1994).
- 358 (Shepotko M.L.), Davydov A.A., Budneva A.A. Cation State of Transition Metals on the Catalyst Surface: IR Study by Adsorbed Molecule-Zondes (CO, NO). Kinet. Katal., 35 (4), 612-615 (1994), (in Russian).
- 359 Sheveleva G.A., Kharitonov A.S., Panov G.I., Sobolev V.I., Razdobarova N.L., Paukshtis E.A. Benzene Oxidation to Phenol by Dinitrogen Monoxide on Fe-Containing Zeolites ZSM-5. Neftekhim., 34 (6), 530-536 (1994), (in Russian).
- 360 Shitova N.B., Alt L.Ya., Galchina Yu.Yu. Nucleation Control of Platinum (0) Carbonyl in the Interaction with Bases. 15th Workshop on Chemistry, Analysis and Technology of Platinum Metals, Moscow, Russia. Abstracts, (1993) 139.
- 361 Shkrabina R.A., Koryabkina N.A., Kirichenko O.A., Ushakov V.A., (Kapteijn F.), Ismagilov Z.R. Thermostability of Copper-Chromium Oxide Catalysts on Alumina Support Promoted by Lanthanum and Cerium. 6th Intern. Symp. on Scientific Bases for the Preparation of Heterogeneous Catalysts, Leuvain-la-Neuve, Belgium. Prepr., 3 (1994) 367-374.
- 362 Shmakov A.N. High Resolution Powder Diffraction in Siberian Synchrotron Radiation Center. 2nd European Powder Diffraction Conf., Enshede, the Netherlands, 1992. Proc., Aedermannsdorf, the Netherlands, (1993) 361-364.
- 363 Shmakov A.N., (Mytnichenko S.V.), Tsybulya S.V., Solovieva L.P., (Tolochko B.P.). A High Resolution Diffractometer for Structural Studies of Polycrystal Materials. J. Struc. Chem., 35 (2), 85-91 (1994), (in Russian).
- 364 Shokhireva T.Kh., Yurieva T.M., Demeshkina M.P., Shkuratova L.N., Skomorokhova N.G. New Preparation Procedure of the Oxide Catalysts for Methanol Oxidation to Formaldehyde. 2nd Intern. Exhibition-Seminar "Catalysis-94", St. Petersburg. Proc. of Seminar "Urgent Problems of Catalysts Manufacturing and the large-scale Application of Catalysis", Novosibirsk, Russia, 2 (1994) 173-174.
- 365 Shubin A.A., (Catlow C.R.A., Thomas J.M.), Zamaraev K.I. A Computational Study of the Adsorption of the Isomers of Butanol on Silicalite and H-ZSM-5. Royal Society of London from Sept. 8, Proc., ser. A Mathemathical and Physical Science, 446 (1928), 411-427 (1994).
- 366 Shubin A.A., Zhidomirov G.M. An Application of Expression for the Product of Three Spin S=1 Components to the Effective Simplification of Spin Dependent Operators. Analytical Solution for the Transition Probabilities and Bleaney Factors for the Spin-Hamiltonian of the General Form H = (S.D.S.)+(c.S.). 27 th Intern. Congr. on Magnetic Resonance and Related Phenomena "AMPERE", Kazan, Russia. Proc., (1994) 265-266.
- 367 (Silveston P.L., Hudgins R.R.), Bogdushev S.M., Vernikovskaya N.V., Matros Yu.Sh. Modeling of a Periodically Operating Packed-Bed SO₂ Oxidation Reactor of High Conversion. Chem. Eng. Sci., 49 (3), 335-341 (1994).
- 368 Simonov A.D., (Epifantseva E.I.), Yazykov N.A. Thermocatalytic Processing of Solid Sediments in Sewages. 2nd Symp. on Catalysis Problems in Coal Chemistry, Krasnoyarsk, Russia. Abstracts, (1994) 89, (in Russian).

140

- 369 Simonov A.D., Yazykov N.A., (Epifantseva E.I., Wolf I.V., Chernoberezhenskii Yu.M.). Thermocatalytic Processing of Sediments and Adsorption Coagulation Purification of Industrial Sewages. Chemistry for Sustainable Development, 1 (3), 331-335 (1993), (in Russian).
- 370 Simonov A.D., Yazykov N.A., Yushkov F.P. Comparison of Catalyst Activity upon Solid Fuel Burning. 2nd Symp. on Catalysis Problems in Coal Chemistry, Krasnoyarsk, Russia. Abstracts, (1994) 85, (in Russian).
- 371 Simonov P.A., Moroz E.M., Bogdanov S.V., Likholobov V.A. Structure of Clusters PdCl₂ Supported on Carbon Supports. 1st Russian Conf. on Cluster Chemistry, St.Petersburg. Russia. Abstracts, (1994) 48, (in Russian).
- 372 Simonov P.A., Moroz E.M., Chuvilin A.L., Kolomiichuk V.N., Boronin A.I., Likholobov V.A. Influence of an Interaction of PdCl₂ with Carbon Support on State and Catalytic Properties of Pd/C Catalysts. 6th Intern. Symp. on Scientific Bases for the Preparation of Heterogeneous Catalysts, Louvain-la-Neuve, Belgium. Prepr., (1994) 201-210.
- 373 Skomorokhov V.B., Zakharov V.A., Kirillov V.A., Sergeev S.A. Experimental Study and Mathematical Modeling of Ethylene Polymerization Kinetics on Supported Titanium-Magnesium Catalysts. Kinet. Katal., 35 (3), 464-471 (1994), (in Russian).
- 374 Smirnov M.Yu., Gorodetskii V.V. HREELS Study: Low-Temperature Reaction of NO with Isolated Carbon Atoms Adsorbed on Pt(III) Surface. Catal. Lett., 19 (1993) 233-238.
- 375 Smirnov M.Yu., Gorodetskii V.V., Cholach A.R., Zemlyanov D.Yu. Hydrogenation of Isolated Atoms and Small Clusters of Carbon on Pt(III) Surface: HREELS/TDS Studies. Surf. Sci., 315 (3), 362-375 (1994).
- 376 Smirnov M.Yu., Zemlyanov D.Yu., Gorodetskii V.V., (Block J.H.). The Reaction of Adsorbed NO with Hydrogen on Pt(100), Studied by TDS and HREELS. 27th Jahrestreffen Deutcher Katalitiker. Berlin, Germany. Proc., (1994) 107.
- 377 Smolikov M.D., (Zaitsev A.V.), Khabibislamova N.M., Belyi A.S., (Borovkov V.Yu.), Duplyakin Y.K., (KazanskiiV.B.). Oxidized Platinum Surface in Pt/A1₂O₃ Reforming Catalysts: IR Studies. React. Kinet. Catal. Lett., 53 (1), 169-176 (1994).
- 378 Smolikov M.D., Belyi A.S., Kiryanov D.I., (Borovkov V.Yu., Zaitsev A.V.), Duplyakin V.K., (Kazanskii V.B.). Platinum State in Pt/γ-Al₂O₃ (Cl) Reforming Catalysts. React. Kinet. Catal. Lett., 53 (1), 161-167 (1994).
- 379 Snytnikov V.N. Mathematical Modeling of Combustion Product Scattering to Space with their Compression into a Thin Stable Cover. Intern. Conf. on Space Protection of Earth, Sneghinsk, Russia. Abstracts, (1994) 22, (in Russian).
- 380 Snytnikov V.N., (Vorontsov S.S., Mironov S.G.), Noskov A.S. Prediction of Probable Discharges upon Combustion of Mixed Solid Fuel Based on Ammonium Perchlorate. Intern. Sci. Conf. on Conjugated Problems of Physical Mechanics and Environment. Tomsk, Russia. Abstracts, (1994) 145-146, (in Russian).
- 381 Snytnikov V.N., Noskov A.S., Bunina R.V., Simagina V.N., (Vorontsov S.S., Mironov S.G., Orishich A.M., Petrov A.P., Snytnikov V.N., Pashchenko S.E.). Utilization by Combustion of Solid Fuel Spaceships. 2nd All-Russia Conf. on Utilization of Propellent Components. Krasnoyarsk. Russia. Abstracts, (1994) 63-64, (in Russian).
- 382 (Sobalik Z., Markvart M.), Lapina O.B. Long-Term Stability of the V₂O₅/A1₂O₃ Catalyst for the Selective Reduction of Nitrogen Oxides. Catal. Lett.. 28 (1). 25-31 (1994).

- 383 Sobyanin V.A. In situ Electrochemical Promotion of Catalytic Activity: the Case of CH₄ and CO Oxidation on Metallic Electrodes. US-Russia Workshop on Environmental Catalysis, Wilmington, Delaware, USA. Proc., (1994) 51.
- 384 Sobyanin V.A., Belyaev V.D. On the Nature of Non-Faradaic Catalysis on Metal Electrodes. React. Kinet. Catal. Lett., 51 (2), 373-382 (1993).
- 385 (Spozhakina A.A., Kostova N.G.), Shokhireva T.Kh., Yurieva T.M. Effect of Sulphidation Conditions on Acidic and Catalytic Properties in Hydrodesulphurization of Thiophene of P-Mo HPA Supported on Silica. Kinet. Katal., 35 (6), 924-927 (1994), (in Russian).
- 386 Startsev A.N. Concerted Mechanism of C-S-Bond Hydrogenolysis by Sulphide HDS Catalysts. Russia-Japan Joint Symp. on Petroleum, Natural Gas and Petrochemistry, Yuzhno-Sakhalinsk, Russia. Proc., (1993) 118-119.
- 387 Startsev A.N. The Mechanism of Hydrogen and Thiophene Activation on Sulphide HDS Catalysts. Div. Petr. Chem. Symp. "ACS", Washington, USA. Proc., (1994).
- 388 Startsev A.N., Kalinkin A.V. Sulphide Catalysts Supported on Al₂O₃. III. XPS Data. Kinet. Katal., 35 (2), 292-295 (1994), (in Russian).
- 389 Startsev A.N., Klimov O.V., Shkuropat S.A., Fedotov M.A., Degtyarev S.P., Kochubey D.I. Synthesis, Properties and Structure of Binuclear Anionic "Mo(V) Hydroxide", [Mo₂O₄(OH)₄(H₂O)₂]²⁻. Polyhedron, 13 (3), 505-512 (1994).
- 390 Startsev A.N., Klimov O.V., Kalinkin A.V., Mastikhin V.M. Sulphide Catalysts Supported on Al₂O₃. V. Effect of P and F Dopes on the Activity of Sulphide Catalysts of Hydrodesulphurization. Kinet. Katal., 35 (4), 601-607 (1994), (in Russian).
- 391 Startsev A.N., Kochubey D.I. Sulphide Catalysts Supported on Al₂O₃. IV. Structure of a Single MoS₂ Package according to the Electron Neutrality Principle. Kinet. Katal., 35 (4), 591-600 (1994), (in Russian).
- 392 Startsev A.N., Shkuropat S.A., Bogdanets E.B. Sulphide Catalysts Supported on Al₂O₃. I. Synthesis and Catalytic Properties in the Thiophene Hydrogenolysis. Kinet. Katal., 35 (2), 282-287 (1994), (in Russsian).
- 393 Startsev A.N., Zaikovskii V.I. Sulphide Catalysts Supported on Al₂O₃. II. High Resolution Electron Microscopy Data. Kinet. Katal., 35 (2), 288-291 (1994), (in Russian).
- 394 Stepanov A.G. In situ NMR Identification of Intermediates and Reaction Products in Hydrocarbons and Alcohols Conversion on Zeolites. 2nd Workshop Meeting on C₁-C₃ Hydrocarbon Conversion, Krasnoyarsk, Russia. Abstracts, (1994) 89-90.
- 395 Stepanov A.G., Luzgin M.V., Romannikov V.N., Zamaraev K.I. Carbenium Ion Properties of Octene-1 Adsorbed on Zeolite H-ZSM-5. Catal. Lett., 24 (1994) 271-284.
- 396 Stepanov A.G., Maryasov A.G., Romannikov V.N., Zamaraev K.I. Deuterium Solid-State NMR Study of the Molecular Mobility and Dehydration of *tret*-Butyl Alcohol on Zeolite H-ZSM-5. Magnetic Resonance in Chemistry, 32 (1994) 16-23.
- 397 Stoyanov E.S. Structure of Polymer Molecules of Uranium di-2-Ethylhexylphosphate in C₆H₆ and CCl₄ Solutions: IR Spectroscopy Data. Zh. Strukt. Khim., 35 (6), 60-65 (1994), (in Russian).
- 398 Stoyanov E.S., Mikhailov V.A., Torgov V.G., Us T.V. Composition and Structure of Products of Uranium di-2-Ethylhexylphosphate Interaction with tri-Butylphosphate or di-H-Octylsulphoxide in Benzene Solutions. Zh. Strukt. Khim., 35 (6), 66-73 (1994), (in Russian).

- 399 (Stromnova T.A., Tikhonova N.Yu.), Kochubey D.I., (Moiseev I.I.). EXAFS Data on Metal Skeleton Izomerisation of Pd Clusters with Carbonyl and Carboxylate Ligands. Dokl. Akad. Nauk, 335 (5), 602-605 (1994), (in Russian).
- 400 Talsi E.P., Shalyaev K.V. ⁵¹V NMR and RPR Study of Mechanistic Details of Oxidation with VO(O₂)(Pic)(H₂O)₂. J. Molec. Catal., 92 (3), 245-255 (1994).
- 401 **Tapilin V.M.** Calculations of the Electronic Structure of Semi-Infinite Cu, Ag, Au, Ni, Pd, Pt and Ir(III) Crystals. Phys. Low-Dim. Struct., 3 (1994) 59-62.
- 402 Tapilin V.M. Self-Consistent Calculation of Surface Electron Structure of Transition and Noble Metals. Zh. Strukt. Khim., 35 (2), 127-129 (1994), (in Russian).
- 403 Tapilin V.M. Approximate Method of Self-Consistent Calculations of Crystal Surface Electron Structure. Ir(III) Surface. Zh. Strukt. Khim., 35 (1), 17-24 (1994), (in Russian).
- 404 Tapilin V.M., Zemlyanov D.Yu., Smirnov M.Yu., Gorodetskii V.V. Angle Resolved Photoemission Study and Calculation of the Electronic Structure of the Pt(111) Surface. Surf. Sci., 310 (1-3), 155-162 (1994).
- 405 Tapilin V.M., Zemlyanov D.Yu., Smirnov M.Yu., Gorodetskii V.V. Angle Resolved Photoemission Study and Calculation of the Electronic Structure of the Pt(III) Surface. 22nd All-Russian Conf. on Emission Electronics, Moscow, Russia. Abstracts, 3 (1994) 144-146, (in Russian).
- 406 Taraban E.A., Zolotovskii B.P., Efremova L.V., Buyanov R.A. Preparation Methods of Alumina Sorbents . 2nd Intern. Exhibition-Seminar "Catalysis-94", St. Petersburg. Proc. of Seminar "Urgent Problems of Catalysts Manufacturing and the large-scale Application of Catalysis", Novosibirsk, Russia, 2 (1994) 114-115, (in Russian).
- 407 Taskina S.Yu., Kirichenko O.A., Chermashentseva G.K. Oxidation of Methane, Butane and Carbon Monoxide on Al-Fe Oxide Catalysts. React. Kinet. Catal Lett., 49 (2), 235-240 (1993).
- 408 (Tatsuo Matsushima, Yuchi Ohno), Rar A. Reaction Sites for Carbon Monoxide Oxidation on a Stepped Platinum(112) Surface: A Spatial Distribution Study of Product Desorption. Surf. Sci., 293 (3), 145-151 (1993).
- 409 (Terskikh V.V.), Mudrakovskii I.L., Mastikhin V.M. ¹²⁹Xe Nuclear Magnetic Resonance Studies of Silica Gel Porous Structure: J. Chem. Soc. Faraday Trans., 89 (1993) 4239-4243.
- 410 (Thomas J.M.), Zamaraev K.I. In situ Studies of Heterogeneous Catalysis: Difractometric and Spectroscopic Approaches. Topics in Catalysis, 1 (1), 1-8 (1994).
- 411 Tikhov S.F., Sadykov V.A., Isupova L.A., Kimkhai O.N. Catalysts for High-Temperature Processes. 2nd Intern. Exhibition-Seminar "Catalysis-94", St. Petersburg. Proc. of Seminar "Urgent Problems of Catalysts Manufacturing and the large-scale Application of Catalysis", Novosibirsk, Russia, 2 (1994) 145-146, (in Russian).
- 412 Tikhov S.F., Sadykov V.A., Kryukova G.N., Razdobarov V.A. Dipole Coupling of CO (NO) Adsorbed on Iron Oxide Surface Centers: A Typical Feature of Surface Active Sites. Mendel. Commun., 2 (1994) 69-71.
- 413 Toktarev A.V., Malysheva L.V., Kikhtyanin O.V., lone K.G. Designing of Catalysts Based on Zeolite Beta for Conversion of Bulky Molecules. US-Russia Workshop on Environmental Catalysis, Wilmington, Delaware, USA. Proc., (1994) 38.

- 414 Troitskii S.Yu., Fedotov M.A., Likholobov V.A. Study of Products of Alkaline Hydrolysis [PdC14]². Izv. Akad. Nauk. ser. Khim., 4 (1993) 675-680, (in Russian).
- 415 (Tsodikov M.V., Kugel V.Ya., Maksimov Yu.V., Zhdanova T.N., Shlikhter A.E., Vinogradova T.S.), Kochubey D.I. Catalytic Activity of Fe-Al Oxides in Liquid-Phase Oxidation of Hexadekane and Cumene. Neftekhim., 34 (3), 202-214 (1994), (in Russian).
- 416 Tsybulya S.V., Cherepanova S.V., Ovchinnikov A.V., Solovieva L.P. Program System "Polycrystal" on the IBM/PC. Intern. Conf. on Powder Diffraction and Crystal Chemistry, St.Petersburg, Russia. Abstracts, (1994) 24.
- 417 Tsybulya S.V., Shmakov A.N. Application of Synchrotron Radiation for Real Structure Investigation of Polycrystalline Materials. Intern. Conf. on Powder Diffraction and Crystal Chemistry, St. Petersburg, Russia. Abstracts, (1994) 157.
- 418 Tsykoza L.T., Lyakhova V.F., Barannik G.B. Effect of Raw Materials Nature on the Properties of V-W-Ti-O Catalysts for Exhaust Gases Purification from Nitrogen Oxides. 1st Intern. Conf. on Process in Inorganic and Organometallic Chemistry, Polanica Zdroj, Poland. Abstracts. (1994) 98.
- 419 Udras I.E., Kiryanov D.I., Smolikov M.D., Belyi A.S. Microdistribution of Ionic and Metallic Platinum Forms in Pt/Al₂O₃ Hydrocarbon Conversion Catalysts. 4th European East-West Conf. & Exhibition on Materials and Process, St. Petersburg, Russia. Abstracts, (1993) 25.
- 420 Ushakov V.A., Koryabkina N.A., Shkrabina R.A. Investigation of La and Mg Dopped Al₂O₃ Intern. Conf. on Powder Diffraction and Crystal Chemistry, St. Petersburg, Russia. Abstracts, (1994) 127.
- 421 Ushakov V.A., Moroz E.M., Koryabkina N.A., Shkrabina R.A. X-Ray Study of Ce Dopped Al₂O₃. 16th Conf. on Applied Crystallography, Gieszyn, Poland. Abstracts, (1994) 64.
- 422 Vasilieva N.A., Buyanov R.A. Kinetics and Physical Models of a Catalytic Radical-Chain Hydrocarbon Pyrolysis. Russia-Japan Joint Symp. on Petroleum, Natural Gas and Petrochemistry, Yuzhno-Sakhalinsk, Russia. Proc., (1993) 127.
- 423 Vasilieva N.A., Buyanov R.A. Effect of Catalysis Area on the Choice of Catalyst Fraction and its Position in the Radical-Chain Reaction. Dokl. Akad. Nauk, 337 (5), 622-623 (1994), (in Russian).
- 424 (Vassileva M.), Moroz E.M., (Dancheva S.), Ushakov V.A., (Andreev A.). Structure of Metal-Metal Oxide Pd-V₂O₅/Al₂O₃ Catalyst for Complete Oxidation of Hydrocarbons. Appl. Catal., ser. A., 112 (2). 141-148 (1994).
- 425 Vishnevskii A.L., Molchanov V.V., Krieger T.A., Plyasova L.M. High-Temperature Camera-Reactor for *in situ* X-Ray Diffraction. Intern. Conf. on Powder Diffraction and Crystal Chemistry, St. Petersburg, Russia. Abstracts, (1994) 206.
- 426 Volkova G.G., Yurieva T.M. Direct Conversion of SYN-Gas to the Mixture of Alcohols. Russia-Japan Joint Symp. on Petroleum, Natural Gas and Petrochemistry, Yuzhno-Sakhalinsk, Russia. Proc., (1993) 142-143.
- 427 Volkova G.G., Yurieva T.M. Desigh of Catalysts for High Alcohols Synthesis from SYN-Gas. 2nd Intern. Exhibition-Seminar "Catalysis-94", St. Petersburg. Proc. of Seminar "Urgent Problems of Catalysts Manufacturing and the large-scale Application of Catalysis", Novosibirsk, Russia. (1994) 106-107. (in Russian).

- 428 Volkova G.G., Yurieva T.M., Kustova G.N., Plyasova L.M., Kharlamov G.V., Litvak G.S., Anufrienko V.F. Moulding of Zn-Co Oxide Catalysts of a Spinel Type Structure. Zh. Prikl. Khim., 67 (5), 779-784 (1994). (in Russian).
- 429 Volodin A.M. Study of Kinetic Characteristics of Molecular Oxygen Reaction with Anion-Radicals O- on MgO Surface. Kinet. Katal., 35 (5), 776-779 (1994), (in Russian).
- 430 Volodin A.M., Bolshov V.A., Konovalova T.A. Photostimulated Formation of Radicals on Oxide Surfaces. Molec. Eng., 4 (1994) 201-206.
- 431 Volodin A.M., Bolshov V.A., Panov G.I. On the Role of Surface α-Oxygen in the Formation of Cation-Radicals at Benzene Adsorption on ZSM-5 Zeolite. J. Phys. Chem., 98 (1994) 7548-7550.
- 432 (Vosel S.V.), Altynnikov A.A., (Tomas V.G.), Kalinin D.V., Anufrienko V.F. On the Nature of Paramagnetism Appearing in SiO₂-Al₂O₃-N₂-C System at High Temperature. J. Inorg. Chem., 39 (11), 1830-1834 (1994).
- 433 (Walter K.), Buyevskaya O.V., (Wolf D., Baerns M.). Rhodium-Catalyzed Partial Oxidation of Methane to CO and H₂. In situ DRIFTS Studies on Surface Intermediates. Catal. Lett.. 29 (1, 2), 261-270 (1994).
- 434 Yechevskaya L.G., Zakharov V.A. Study of Microstructure of Ethylene-Propylene Copolymers Obtained over Supported Catalysts of Different Composition. Intern. Symp. on Synthetic, Structural and Industrial Aspects of Stereospecific Polymerization - "Stepol-94", Milan, Italy. Proc., (1994) 165.
- 435 Yechevskaya L.G., Zakharov V.A., (Marathe S., Sehra J.C., Jog J.P., Sivaram S.). Thermal and X-Ray Investigations of Ethylene-α-Olefin Copolymers obtained with Highly Active Supported Ti-Mg and V-Mg Catalysts. Polymer Intern., 33 (1994) 111-114.
- 436 Yermakova A., Anikeev V.I., Bobrin A.S. Kinetics of Catalytic Oxidation of Methane. React. Kinet. Catal. Lett., 51 (2), 325-330 (1993).
- 437 Yermakova A., Anikeev V.I., Bobrin A.S. Kinetics of Catalytic Sulphur Dioxide Reduction. Reaction on a Large Grain. Kinet. Katal., 35 (3), 456-463 (1994), (in Russian).
- 438 Yermakova A., Pai Z.P., Ivanov E.A., (Fadeev S.I.). Mathematical Modeling of SOZH-KOKS Process. II. Steady-State Regimes of Chemisorption of Hydrogen Sulphide and Sulphur Dioxide by Ammonia-Phosphate Solution. Koks i Khim., 4 (1994) 19-26, (in Russian).
- 439 Yudanov I.V., Avdeev V.I., Zhidomirov G.M. Quantum Chemical Study of Titanium Silicate Structure. Phys. Low-Dim. Struct., 4-5 (1994) 43-46.
- 440 (Yurchenko E.N.), Boronin A.I., (Gaidei T.P.). Ir State in Catalysts Ir/Al₂O₃. Data of XPS Spectroscopy, Small Angle X-Ray Scattering and Electron Microscopy. Zh. Prikl. Khim., 67 (1), 14-20 (1994), (in Russian).
- 441 Yurieva T.M. A Catalyst for Methanol Synthesis: Preparation and Activation Problems. 2nd Intern. Exhibition-Seminar "Catalysis-94", St. Petersburg. Proc. of Seminar "Urgent Problems of Catalysts Manufacturing and the large-scale Application of Catalysis". Novosibirsk. Russia, 1 (1994) 18-21, (in Russian).
- 442 Yurieva T.M., Makarova O.V., Plyasova L.M., Krieger T.A., Zaikovskii V.I. Nanometer Size Copper Particles in Copper Chromite Catalysis. 6th Intern. Symp. on Scientific Bases for the Preparation of Heterogeneous Catalysts. Louvain-la-Neuve. Belgium. Prepr. 2 (1994) 127-131.

- 443 Yuricva T.M., Plyasova L.M., Krieger T.A., Zaikovskii V.I., Makarova O.V., Minyukova T.P. State of Copper-Containing Catalyst for Methanol Synthesis in the Reaction Medium. React. Kinet. Catal. Lett., 51 (2), 495-500 (1993).
- 444 (Zabolotny V.A.), Kreshchik D.V., Moroz E.M. Some Advanced Techniques for Radial Distribution Function: IBM PC Calculation. 3rd European Conf. on Powder Diffraction "EPDIC-3", Vienna, Austria, 1993. Aedermannsdorf, Austria, Proc., (1994) 205-210.
- 445 Zagoruiko A.N., Kostenko O.V. Mathematical Modeling of Unsteady-State Process of Deep Catalytic Oxidation of Organic Complexes with Account of Catalyst Adsorption Properties. 4th All-Russian Conf. on Process Dynamics and Chemical Technology Apparatuses, Yaroslavl, Russia. Abstracts, (1994) 154, (in Russian).
- 446 Zagoruiko A.N., Matros Yu.Sh. Mathematical Modeling of Sulphur Condensation and Evaporation in the Catalyst Grain during Klaus Reaction. Teorit. Osnovy Khim. Tekhnol., 28 (6), 633-637 (1994), (in Russian).
- 447 Zakharov I.I., (Kolbasina O.I., Semenyuk T.N.), Yudanov I.V., (Tyupalo N.F.), Zhidomirov G.M. Nonempirical Calculation of the Interaction between Aqua Complex Fe²⁺ and Molecular Ozone. J. Struc. Chem., 35 (2), 32-39 (1994), (in Russian).
- 448 Zakharov I.I., Zakharov V.A., Zhidomirov G.M. Nonempirical Calculation of Ethylene Addition through Metal-Hydrogen and Metal-Methyl Bonds in Hydride and Alkyl Complexes of Ti, Al and B. Kinet. Katal., 35 (I), 74-82 (1994), (in Russian).
- 449 Zakharov V.A. Study of the Surface Acidic Sites of MgCl₂ Supported Catalysts and Titanium Trichloride by IRS and ERS Methods. Intern. Symp. on Synthetic, Structural and Industrial Aspects of Sterespecific Polymerization "Stepol-94", Milan, Italy. Proc., (1994) 39.
- 450 Zamaraev K.I. Catalysis and New Technologies for Sustainable Development. Chemistry for Sustainable Development, 1 (1993) 133-145.
- 451 Zamaraev K.I. Catalysis Prospects: From Investigations on the Molecular Level to New Commercial Catalysts and Processes. Usp. Khim., 62 (11), 1051-1063 (1993), (in Russian).
- 452 Zamaraev K.I. IUPAC: Chemistry for Life. Khim. Zhizn, 1 (1994) 48-51 (in Russian).
- 453 Zamaraev K.I. Environmental Catalysis in Russia: Basic Research and Application. US-Russia Workshop on Environmental Catalysis, Wilmington, Delaware, USA. Proc., (1994) 9.
- 454 Zamaraev K.I. Chemistry in the Second Coordination Sphere of Metal Complexes. New J. Chem., 18 (1994) 3-18.
- 455 Zamaraev K.I., (Makarova M.A., Williams C., Thomas J.M.). Mechanistic Study of *Sec*butyl Alcohol Dehydration on Zeolite H-ZSM-5 and Amorphous Aluminosilicate. J. Chem. Soc. Faraday Trans., 90 (14), 2147-2153 (1994).
- 456 Zamaraev K.I., Khramov M.I., Parmon V.N. A Possible Impact of Heterogeneous Photocatalysis on the Global Chemistry of Earth Atmosphere. Catal. Rev. Sci.-Eng., 36 (4), 617-644 (1994).
- 457 Zemlyanov D.Yu., Smirnov M.Yu., Gorodetskii V.V. HREELS/TDS Study of Reaction between NO and Hydrogen on Pt(100) Surface. Conf. on Application of Surface and Interface Analysis. Catania, Italy. Proc., (1993) 216.
- 458 Zemlyanov D.Yu., Smirnov M.Yu. Study of NO Dissociation on the Unreconstructed and Reconstructed Pt(100) Surface by HREELS and TDS. Conf. on Quantum Physics and Reactivity Molecule. Base "Limanchik", Russia. Abstracts, (1994), (in Russian).

- 459 Zemlyanov D.Yu., Smirnov M.Yu. Study of the NO+H₂, NO+CO Reaction Mechanism on the (1xl) and (5x20) Pt(100) Surface by HREELS and TDS. Conf. on Quantum Physics and Reactivity Molecule, Base "Limanchik", Russia. Abstracts, (1994), (in Russian).
- 460 Zemlyanov D.Yu., Smirnov M.Yu., Gorodetskii V.V. Study of the NO Reduction by Deuterium and Carbon Monoxide on the Pt(100) Surface. 3rd Intern. Conf. on Catalysis and Automative Pollution Control, Brussels . Abstracts, (1994) 187-188.
- 461 Zemlyanov D.Yu., Smirnov M.Yu., Cholach A.R., Gorodetskii V.V. Study of the Reaction between Hydrogen and Nitric Oxide on Pt(100) Surface by HREELS and TDS. 22nd All-Russian Conf. on Emission Electronics, Moscow, Russia. Abstracts, (1994) 79-81, (in Russian).
- 462 Zemlyanov D.Yu., Smirnov M.Yu., Gorodetskii V.V. NO Adsorption on Reconstructed and Unreconstructed Pt(100) Surface at 300 K: TDS. React. Kinet. Catal. Lett., 53 (1), 87-95 (1994).
- 463 Zemlyanov D.Yu., Smirnov M.Yu., Gorodetskii V.V. HREELS/TDS Study of Reaction between NO and Hydrogen on Pt(100) Surface. Catal. Lett., 28 (2-4), 153-160 (1994).
- 464 Zemlyanov D.Yu., Smirnov M.Yu., Gorodetskii V.V. The NO Titration on the Pt(100) Surface: An Evidence for the Presence of the Reaction Zone. Phys. Low-Dim. Struct., 4-5 (1994) 89-94.
- 465 Zhanpeisov N.U., (Freitag A., Staemmler V.). *Ab initio* and MINDO/3 Quantum-Chemical Cluster Calculations for Carbon Monoxide Adsorbed on the Polar(0001) Surface of Zinc Oxide. Intern. Workshop on Electronic Structure Methods for Truly Large Systems: Moving the Frontiers in Quantum Chemistry, Braunlage (Harz), Germany. Abstracts, (1994) 12.
- 466 Zhanpeisov N.U., (Otsuka K.). Cluster Quantum Chemical Study of the Mechanism of Selective Oxidation of Ethane to Acetaldehyde on Boron-Phosphorous Mixed Oxide Catalysts. II. Influence of Additives. React. Kinet. Catal. Lett., 52 (1), 27-33 (1994).
- 467 Zhanpeisov N.U., Paukshtis E.A., Zhidomirov G.M., Zakharov V.A. Cluster Quantum-Chemical Study of the Interaction of Carbon Monoxide with Surface Acid Centers of Highly Dispersed Magnesium Chloride. Catal. Lett., 29 (1, 2), 209-215 (1994).
- 468 Zhanpeisov N.U., Zhidomirov G.M., (Baerns M:). Cluster Quantum-Chemical Study of Carbon Monoxide Molecule Interaction with Zinck Oxide Surface. Zh. Strukt. Khim., 35 (1), 12-16 (1994), (in Russian).
- 469 Zhanpeisov N.U., Zhidomirov G.M., (Baerns M.). Cluster Quantum-Chemical MINDO/3 Study of the Chemisorption of Methane on Lithium Promoted Magnesium Oxide Doped by Zinc Oxide. 2nd Workshop Meeting on C₁-C₃ Hydrocarbon Conversion, Krasnoyarsk, Russia. Abstracts, (1994) 55.
- 470 Zhanpeisov N.U., Zhidomirov G.M. Cluster Quantum Chemical MINDO/3 Study of CO Molecules Adsorptionon an Alumina, ZnO and MgCl₂. Post-Conf. Satellite Meeting on Quantum Chemical Aspects of Heterogeneous Catalysis, Berlin, Germany. Abstracts. (1994) 10.
- 471 Zhdanov V.P. Application of Percolation Theory to Describing Kinetic Processes in Porous Solids. Advances in Catal., 39 (1993) 1-50.
- 472 Zhdanov V.P. First-Order Kinetic Phase Transitions in Simple Reactions on Solid Surfaces: Nucleation and Growth of the Stable Phase. Phys. Rev., ser. E, 50 (2), 760-763 (1994).
- 473 Zhdanov V.P., (Kasemo B.). Steady State Kinetics of CO Oxidation on Pt: Extrapolation from 10 to 1 bar. Appl. Surf. Sci., 74 (1994) 147-161.

- 474 Zhdanov V.P., (Norton P.R.). Statistics of Adsorption on the Top and Bridge Sites of a Square Lattice. Surf. Sci., 312 (3), 441-449 (1994).
- 475 Zhdanov V.P., (Norton P.R.). The Effect of Saturation and Lateral Interaction between Adsorbed Particles on Diffusion from the Surface into the Bulk. Langmuir, 5 (4), 1292-1296 (1994).
- 476 Zheivot V.I., Moroz E.M., Zaikovskii V.I., Pimneva L.G. Carbon Sorbent Systematization according to their Nano- and Adsorption Texture. Chemical Nature and Chromatographic Characteristics of Surface. 4th Intern. Symp. on Adsorption and Liquid Chromatography of Macromolecules, Omsk. Russia. Proc., (1994) 55-56, (in Russian).
- 477 Zheivot V.I., Sazonova N.N., Nikoro T.A., Zarodysheva M.V., (Panina L.I.), Shalayeva M.V. Gas Chromatography Control over the Products of Catalytic Purification of Industrial Wastes Containing Nitrogen Oxide. Intern. Conf. on Environment of Chemical Productions, Severodentsk, The Ukraina. Abstracts, (1994) 137-138, (in Russian).
- 478 Zheivot V.I., Zarodysheva M.V., (Zibarev P.V.). Gas Chromatography Determination of Sulphur-Containing Compounds in Industrial Effluents and Products of their Catalytic Purification. 2nd National Symp. on Analytical Science, Cape Town, South Africa. Proc., (1994) 67.
- 479 Zhidomirov G.M., Avdeev V.I., Zhanpeisov N.U., Zakharov I.I., Yudanov I.V. Molecular Models of Active Sites of C₁, C₂ Hydrocarbon Activation. 2nd Workshop Meeting on C₁-C₃ Hydrocarbon Conversion, Krasnoyarsk, Russia. Abstracts, (1994) 110-111.
- 480 Zilberberg I.L., Zhidomirov G.M., (Shkuratovskii I.Ya.). Effect of Ni(II) Binding on the Quanine Tautomerism: Quantum Chemical NDDO Investigation. J. Molec. Struct., 285 (1993) 129-136.
- 481 Zolotovskii B.P., Buyanov R.A., Bukhtiyarova G.A., (Demin V.V., Tsybulevskii I.). Low Waste Technology of Alumina Catalysts for Gas Sulphur Isolation. 2nd Intern. Exhibition-Seminar "Catalysis-94", St. Petersburg. Proc. of Seminar "Urgent Problems of Catalysts Manufacturing and the large-scale Application of Catalysis", Novosibirsk, Russia, 1 (1994) 74-87, (in Russian).
- 482 Zolotovskii B.P., Buyanov R.A. New Modification of Alumina Preparation Procedure and Existence Conditions. 6th Intern. Symp. on Scientific Bases for the Preparation of Heterogeneous Catalysts, Louvain-la-Neuve, Belgium. Prepr., 3 (1994) 11-16.

148

AUTHOR'S INDEX

Abdulin I.R. 271, 272 Akimov D.A. 185 Aleksandrova T.N. 174 Alekseev O.S. / Alekseev V.A. 2 Alikina G.M. 336 Alkayeva E.M. 3, 4 Alt L.Ya. 361 Altynnikov A.A. 5, 6, 433 Andreev D.V. 7 Andriyanova M.P. 158, 159 Andrushkevich T.V. 3, 4, 8, 9, 10, 42, 43, 321, 322 Anikeev V.I. 437, 438 Anufrienko V.F. 5, 6, 160, 429, 433 Arbuznikov A.V. 11, 317 Arendarskii D.A. 201 Aristov Yu.l. 2, 13, 14, 65, 109, 122, 209, 279, 324, 325 Avdeev V.I. 15, 16, 440, 480 Avdeeva L.B. 17, 18, 19, 113, 114, 116, 117, 161, 162, 215 Baklanova O.N. 20. 21 Bal'zhinimaev B.S. 124, 223, 315, 328 Baltakhinov V.P. 54, 55 Barannik G.B. 157, 198, 201, 230, 349, 419 Bavykin D.V. 23 Bedilo A.F. 24, 41 Belitskii I.A. 291 Belousov N.S. 25

Belyaev V.D. 26, 244, 385

Belvi A.S. 27. 28. 190. 194. 195. 229, 378, 379, 420 Bibin V.N. 242 Bobrin A.S. 437. 438 Bobrov N.N. 33, 34, 291 Bobrova I.I. 34 Bobrova L.N. 35, 273 Bogdanchikova N.E. 22, 36, 37 Bogdanets E.B. 393 Bogdanov S.V. 38, 39, 170, 265. 372 Bogdushev S.M. 367 Boldyreva E.V. 54, 55 Boldyreva N.N. 239, 240 Bolshov V.A. 40, 41, 198, 431, 432 Bondareva V.M. 9, 10, 42, 43, 237, 322 Borisova E.S. 35 Boronin A.I. 44, 45, 46, 50, 51, 52, 53, 352, 353, 373, 441 Bubnov Yu.N. 229 Budneva A.A. 82, 83, 358, 359 Bukatov G.D. 48, 49 Bukhavtseva N.M. 281, 329 Bukhtiyarov V.I. 44, 50, 51, 52, 53 Bukhtiyarova G.A. 482 Bulgakov N.N. 5 Bulushev D.A. 37 Bunimovich G.A. 242, 243 Bunina R.V. 336, 382 Burgina E.B. 54, 55

Butenko Yu.V. 217, 218, 219, 220

Buyanov R.A. 56, 57, 71, 72, 73, 289, 407, 423, 424, 482 Buyevskaya O.V. 58, 59, 60, 61, 62, 63, 64, 83, 242, 358, 434 Chalganov E.M. 190, 194, 195 Cherepanova S.V. 417 Cherkashin G.Yu. 67 Chermashentseva G.K. 408 Chernov S.V. 68, 69 Chernov V.A. 68, 256 Chernykh G.V. 70 Chesnokov V.V. 71, 72, 73 Cholach A.R. 74, 134, 167, 376, 462 Chumakova N.A. 75, 243 Chuvilin A.L. 76, 212, 217, 218, 219, 220, 241, 373 Danilova I.G. 86, 87, 88, 89 Danilyuk A.F. 77, 12-4 Davydov A.A. 34, 64, 78, 79. 80, 81, 82, 83, 84, 86, 87, 88, 89, 90, 242, 312, 313, 314, 326, 358, 359 Davydova L.P. 85 Davydova V.Yu. 20, 21 Degtyarev S.P. 390 Demenov Yu.K. 282 Demeshkina M.P. 85, 365 Demidov A.V. 86, 87, 88, 89, 90 Derevyankin A. Yu. 114, 116 Desyatov I.V. 249 Detusheva L.G. 43, 222 Dobrynkin N.M. 153, 154 Doronin V.P. 92, 169, 203

Dovlitova L.S. 239, 2-40

Drozdov V.A. 169

Dubkov K.A. 223

Dudchenko V.K. 49

Dulin M.N. 22

Duplyakin V.K. 17, 20, 21, 28, 95, 190, 195, 200, 228, 281, 282, 329, 378, 379

Efimov A.Yu. 96

Efimova E.V. 97

Efremov D.K. 98

Efremova L.V. 407

Egiazaryan G.G. 303

Elizarova G.L. 100, 101, 118, 221

Elokhin V.I. 229

Elokhina N.V. 303

Fedoseev V.I. 109

Fedotov M.A. 92, 96, 110, 177, 178, 179, 207, 210, 211, 390, 415

Fenelonov V.B. 18, 10, 98, 111, 112, 113, 114, 115, 116, 117, 142, 161, 162, 225, 278, 350

Filatov M.Yu. 118, 119

Fursenko V.A. 291

Galchina Yu.Yu. 361

Gavrilin V.N. 121

Gavrilov K.B. 279

Gavrilov V.Yu. 123, 142

Gayevoi V.P. 328

Gerasimov O.V. 118

Gogin L.L. 192

Goidin V.V. 56, 259

Goldman O.V. 254

Golovin A.V. 235

Goncharov V.B. 180

Goncharov V.S. 48, 49

Goncharova O.V. 17, 18, 19, 113. 114, 116, 117, 161, 162, 215

Goncharova S.N. 124

Gordeeva L.G. 14

Gorodetskaya T.A. 77

Gorodetskii V.V. 30, 31, 32, 93, 94, 103, 104, 105, 106, 107, 125, 126, 127, 128, 129, 130, 131, 132, 133, 134, 375, 376, 377, 405, 406, 458, 461, 462, 463, 464, 465

Grigoriev V.A. 177, 178, 179

Gruzdkov Yu.A. 301

Gulyaev K.S. 136, 137

Gusev V.A. 77

Igumenova T.I. 140

Ilinitch O.M. 141, 142, 143, 144, 145, 146, 147, 148

Ione K.G. 149, 175, 181, 214, 331, 414

Ischenko L.A. 28

Ismagilov Z.R. 70, 150, 151, 152, 153, 154, 155, 156, 157, 198, 230, 349, 362

Isupova L.A. 158, 159, 337, 412

Ivanov A.A. 328

Ivanov E.A. 439

Ivanov V.P. 47, 158, 159, 161, 162, 163, 164 Ivanova A.S. 87, 88, 165, 166,

336

Kachurovskii Yu.A. 169

Kalinin D.V. 433

Kalinkin A.V: 70, 88, 171, 274, 389, 391 Kalinkina O.V. 5, 171, 213 Kapterev S.V. 172, 284

Karnaukhov N.A. 169

Kerzhentsev M.A. 151, 157

Khabibislamova N.M. 378

Khairulin S.R. 153, 154

Khairulina L.N. 191

Khanayev V.M. 173, 186

Kharitonov A.S. 174, 175, 294, 316, 360

Kharlamov G.V. 429

Khasin A.V. 37, 176

Kholdeeva O.A. 177, 178, 179

Khramov M.I. 305, 457

Kikhtenko A.V. 180

Kikhtyanin O.V. 181, 414

Kildyashev S.P. 302

Kimkhai O.N. 337, 412

Kirchanov A.A. 152

Kirichenko O.A. 182, 183, 184, 362, 408

Kirillov V.A. 185, 186, 187, 188, 189, 285, 286, 287, 374

Kiryanov D.I. 27, 28, 192, 195, 379, 420

Kiseleva L.I. 191

Klenov O.P. 192

Klevtsov D.P. 57

Klimenko A.G. 216

Klimov O.V. 193, 200, 390, 391

Kochubey D.I. 47, 163, 164, 256, 357, 390, 392, 400, 416

Kolomiichuk V.N. 36, 77, 158, 159, 217, 218, 221, 373

Kolomytsev Yu.N. 190, 194, 195

Kolosova I.E. 196

Komova O.V. 198

Kononchuk O.F. 158

Konovalova T.A. 199, 431

Korobov Yu.A. 38, 39

Korolkov V.V. 200

Korotkikh O.V. 201

Koryabkina N.A. 156, 362, 421, 422

Kostenko O.V. 446

Koutzenogy K.P. 47

Kovalchuk V.I. 202

Kozhevnikov I.V. 203, 204, 205, 206, 236

Kreshchik D.V. 445

Krieger T.A. 233, 234, 320, 426, 443, 444

Krivoruchko O.P. 209

Kryukova G.N. 159, 171, 212, 213, 413

Kulikov A.V. 187

Kundo N.N. 172, 188, 284, 285, 286, 287

Kupina N.A. 214

Kustova G.N. 429

Kuvshinov G.G. 17, 18, 215

Kuzin N.A. 173, 187

Kuzmin V.A. 173, 187

Kuznetsov V I. 216

Kuznetsov V.L. 77, 217, 218, 219, 220, 221, 241

Kuznetsova L.I. 207, 222

Kuznetsova N.I. 277

Kvon R.I. 44, 45, 46

Lantyukhova I.G. 221

Lapina O.B. 102, 223, 224, 315, 383

Lapkin A.A. 143, 144, 145

Lavrenko S.P. 225, 351, 352, 353, 354

Lebedeva S.L. 226

Levitskii E.A. 303

Likholobov V.A. 1, 17, 18, 76, 114, 116, 196, 222, 227, 260, 261, 277, 372, 373, 415

Lisitsyn A.S. 277

Litvak G.S. 9, 43, 430

Luzgin M.V. 332, 396

Lyakhova V.F. 230, 419

Lymar S.V. 97

Makarenko M.G. 3

Makarova M.A. 231, 232

Makarova O.V. 233, 234, 320, 443. 444

Makarshin L.L. 7, 25, 208

Makhtarulin S.I. 257, 306

Maksimov G.M. 177, 178, 179, 235, 236

Maksimovskaya R.I. 9, 43, 207, 236, 237

Malakhov V.V. 238, 239, 240

Malkov I.Yu. 241

Malozyomov Yu.V. 242, 243

Malysheva L.V. 181, 414

Marina O.A. 26, 244

Martyanov I.N. 23, 245, 246, 345

Maryasov A.G. 333, 397

Mashkin V.Yu. 247, 249

Mashkina A.V. 191, 248, 249, 250

Mastikhin V.M. 102, 197, 223, 249, 251, 252, 315, 391, 410

Matros Yu.Sh. 35, 75, 192, 253, 254, 272, 273, 368, 447

Matveev K.I. 255, 266, 276

Matvienko L.G. 100, 101, 221

Mikenas T.V. 257, 306

Mikhailov V.A. 399

Mikheeva E.P. 258

Minyukova T.P. 85, 444

Momot K.I. 180

Mogilnykh Yu.I. 17, 215

Mokrinskii V.V. 223

Molchanov V.V. 56, 71, 72, 259, 426

Moroz B.L. 29, 76, 260, 261

Moroz E.M. 19, 38, 39, 165, 166, 217, 218, 262, 263, 264, 265, 318, 372, 373, 422, 425, 445, 477

Mourin V.I. 57

Mudrakovskii I.L. 261, 410

Muzykantov V.S. 99, 267

Mytnichenko S.V. 68

Nesterov G.A. 290, 356

Nikitenko S.G. 68, 256

Nikoro T.A. 478

Nogin Yu.N. 202, 268

Noskov A.S. 35, 192, 254, 269. 270, 271, 272, 273, 381, 382

Nosov A.V. 223, 249, 252, 315

Nosova L.V. 274, 275

Odyakov V.F. 255, 270, 276

Ohlopkova L.B. 277

Okkel L.G. 113, 114, 115, 116, 117, 142, 278, 316, 350

Okunev A.G. 122, 279

Ostrovskii N.M. 28, 136, 137, Polvakova G.M. 165 Semikolenova N.V. 356 226, 280, 281, 282, 329, 330 Popoya G.Ya. 9, 10, 321, 322 Semin G.L. 146 Ovchinnikov A.V. 417 Prokopiev S.I. 14, 324, 325 Seretkin Yu.V. 291 Ovsitser O.Yu. 4 Prokudina N.A. 117 Sergeev S.A. 49, 374 Pai Z.P. 172, 188, 283, 284, 285, Prosvirin I.P. 44, 45, 46, 53 Shaikhutdinov Sh.K. 217, 218, 286, 287, 439 357 Prudnikova O.Yu. 326 Pak S. 288 Shalayeva M.V. 478 Radko D.M. 190, 194, 195 Pakhomov N.A. 289 Shalyaev K.V. 119, 401 Rar A.A. 158, 327, 409 Panchenko V.N. 290 Shangina A.V. 121 Razdobarov V.A. 216, 413 Pankratiev Yu.D. 10, 37, 42, 291 Shchegolikhina O.I. 221 Razdobarova N.L. 360 Panna O.V. 292 Shestov A.A. 99, 267 Reshetnikov S.I. 328 Panov G.I. 174. 175. 292. 293. Sheveleva G.A. 174, 175, 360 294, 316, 360, 432 Reutova O.A. 329, 330 Shigarov A.B. 187 Parmon V.N. 2, 7, 13, 14, 15, Reznikov V.A. 199 23. 25. 65, 97. 100, 101, 109, Shim V.V. 20 118, 120, 135, 140, 209, 244, Rogov V.A. 261 245. 246. 255. 295. 296. 297. Shitova N.B. 196, 361 298, 299, 300, 301, 302, 303, Romannikov V.N. 331, 332, Shkrabina R.A. 70, 156, 157, 304, 305, 324, 325, 343, 344, 333, 396, 397 345, 347, 457 201, 362, 421, 422 Ruzankin S.F. 68, 69, 258 Pashis A.V. 170 Shkuratova L.N. 365 Ryndin Yu.A. 1, 202, 274, 275 Paukshtis E.A. 1, 122, 174, 181, Shkuropat S.A. 390, 393 Sachaltueva L.G. 250 232, 249, 274, 279, 294, 306, Shmakov A.N. 363, 364, 418 307. 360. 468 Sadykov V.A. 158, 159, 212, 216, 334, 335, 336, 337, 412, Shokhireva T.Kh. 365, 386 Pelmenshchikov A.G. 307, 308, 413, 418, 419 309, 310, 311 Shubin A.A. 5, 41, 139, 224, Salanov A.N. 338, 339, 340, 341 366. 367 Pestunova O.P. 100 Saputina N.F. 64 Simagina V.N. 382 Petrov A.N. 158 Savchenko V.I. 52. 53. 338. 339. Simakov A.V. 198, 349 Pimenova G.V. 24 340. 341. 342 Simentsova I.I. 176 Pimneva L.G. 113, 477 Savelieva G.G. 196 Simonov A.D. 369, 370, 371 Pinaeva L.G. 315 Savinov E.N. 23, 120, 245, 246, Simonov P.A: 12, 114, 265, 372, Piryutko L.V. 316 343, 344, 345 373 Plakhutin B.N. 168, 317 Savinova E.R. 120, 346, 347 Skomorokhov V.B. 374 Plaksin G.V. 318, 319. 353, 355 Sazonov V.A. 348 Skomorokhova N.G. 365 Sazonova N.N. 349, 478 Plyasova L.M. 9, 43, 71, 72. Smirnov M.Yu. 134, 375, 376, 233. 234. 320. 426, 429. 443, Semenova O.N. 194 377, 405, 406, 458, 459, 460, 444 461, 462, 463, 464, 465 Semikolenov V.A. 225, 318, Podyacheva O.Yu. 155 Smolikov M.D. 27, 28, 378, 379, 319, 351, 352, 353, 354, 355 420 Poleshchuk L.S. 33

Snytnikov V.N. 380, 381, 382 Snytnikova G.P. 181, 214 Sobolev V.I. 174, 175, 292, 294, 360 Sobyanin V.A. 26, 244, 384, 385 Sokolovskii V.D. 64 Solovieva L.P. 159. 320. 364. 417 Sorokina T.P. 92 Spivak S.I. 226 Startsev A.N. 136. 137. 193. 200. 387. 388. 389. 390. 391. 392, 393, 394 Stegasov A.N. 189 Stepanov A.G. 332, 333, 395, 396, 397 Stoyanov E.S. 54, 398, 399 Talsi E.P. 119, 274, 401 Talsi V.P. 196 Tanashev Yu.Yu. 14, 209 Tapilin V.M. 402, 403, 404, 405, 406 Taraban E.A. 407 Taskina S.Yu. 408 Terskikh V.V. 144 Tikhov S.F. 337, 412, 413 Timofeeva M.N. 206 Titov V.M. 241 Toktarev A.V. 36, 40, 181, 414 Torgov V.G. 399 Tretyakov G.V. 121 Troitskii S.Yu. 415

Tsybulevskii A.M. 57

Tsybulya S.V. 124, 158, 364, 417, 418 Tsykoza L.T. 198, 349, 419 Tsyrulnikov P.G. 169 Turekhanova R.N. 200 Turkov V.M. 291 Udras I.E. 27. 420 Us T.V. 399 Ushakov V.A. 184, 198, 201, 362, 421, 422, 435 Vanin G.V. 272 Vanina M.P. 64 Vasilieva N.A. 56, 423, 424 Vernikovskaya N. 368 Vetchinova Yu.S. 145, 146, 147 Vishnevskii A.L. 426 Vitus E.N. 306 Vlasov A.A. 239, 240 Volkova G.G. 427, 428, 429 Volodin A.M. 24, 40, 41, 199, 430, 431, 432 Vorobyov A.I. 77 Vorontsov A.V. 347 Vostrikova L.A. 214 Yakovlev A.L. 69 Yakovleva V.N. 250 Yazykov N.A. 369, 370, 371 Yechevskaya L.G. 290, 435, 436 Yermakova A. 188, 284, 286, 287, 437, 438, 439 Yermakov D.Yu. 121

Yushkov F.P. 371 Zagoruiko A.N. 254, 303, 446, 447 Zaikovskii V.I. 36, 71, 72, 73, 116, 124, 225, 233, 275, 318, 351, 352, 353, 354, 394, 443, 444, 477 Zakharov 1.1. 322, 448, 449, 480 Zakharov V.A. 48, 49, 257, 290, 306, 356, 374, 435, 436, 449, 450, 468 Zamaraev K.I. 139, 142, 146, 148, 180, 231, 232, 252, 305, 332, 333, 366, 396, 397, 411, 451, 452, 453. 454, 455, 456, 457 Zarodysheva M.V. 478, 479 Zatolokina E.V. 27 Zemlyanov D.Yu. 376, 377, 405, 406, 458, 459, 460, 461, 462, 463, 464, 465 Zenkovets G.A. 3, 6, 24 Zhanpeisov N.U. 54, 466, 467, 468, 469, 470, 471, 480 Zhdanov A.A. 221 Zhdanov V.P. 15, 66, 108, 138, 472, 473, 474, 475, 476 Zheivot V.I. 113, 477, 478, 479 Zhidomirov G.M. 16, 41, 54. 118, 258, 367, 440, 448, 449, 468, 469, 470, 471, 480, 481 Zhizhina E.G. 255, 266 Ziborov A.V. 9, 43 Zilberberg I.L. 481 Zolotarskii I.A. 192, 242 Zolotovskii B.P. 57, 407, 482

Yurieva T.M. 85, 176, 233, 234,

304, 320, 365, 386, 427, 428,

429, 442, 443, 454

Yudanov I.V. 440, 448, 480

CONTENTS

Π	N MEMORIAM. Kirill Ilyich Zamaraev (1939-1996)	5
B	rief Review of Boreskov Institute of Catalysis	8
Ν	Iain Directions of the Institute Research Activity	10
Т	The Source of Researchers	13
It	nternational Cooperation	13
В	ICSBRAS Participation in Conferences and Exibitions	15
С	Campus and Residence	16

RESEARCH ACTIVITY

1.	. Quantum-Chemical Study of Four-Electron Catalytic Oxidation of Water to Dioxygen	
	the Presence of Dinuclear and Tetranuclear Hydroxide Complexes	
	of Cobalt(III) and Iron (III): Catalytic Cycle Intermediates and their Relative Energies . 19	
2.	Anion-Radical and Protonated Forms of Molecular Ozone. Ab Initio	
	Calculation Accounting for Electron Correlation	
3.	Ab Initio Calculations of Ethylene Addition to Metal-Hydrogen and	
	Metal-Methyl Bonds in Hydrides and Alkyl Complexes of Ti, Al, and B 19	
4.	Cluster Quantum-Chemical Study of Carbon Monoxide Molecule Interaction	
	with Surface Acid Centers of Highly Dispersed Magnesium Chloride	
5.	SCF-MS-X $_{\alpha}$ Calculation for the Core Level Coordination Behaviour of Low-	
	Coordinated Oxygen Ions on the Surface of Magnesium Oxide20	
6.	Kinetic Phase Transition in Simple Reactions on Solid Surface	
7.	Hartree-Fock States Energy Spectra for Icosahedral Open-Shell Structures	
	with Electronic Configurations g ^N (N=1-7)	
8.	Cluster Quantum-Chemical Study of Carbon Monoxide Molecule Interaction	
	with Surface Acid Centers of Highly Dispersed Magnesium Chloride	
9.	Cluster Quantum-Chemical Study of the Interaction of Dimethyl Methyl-Phosphonate	
	with Magnesium Oxide	
10.	On the Role of Surface α -Oxygen in Formation of Cation Radicals Formation	
	at Benzene Adsorption on ZSM-5 Zeolite	
11.	Radical Intermediates in Photoinduced Formation of Benzene Cation Radicals over H-	
	ZSM-5 Zeolites	
12.	Photostimulated Formation of Radicals on Oxide Surfaces	
13.	Perspectives in Catalysis: Via Studies on Molecular Level to New Industrial Catalysts and	
	Processes	
14.	The Active Site Structure in Supported Palladium Catalysts for the Deep Oxidation:	
	EXAFS Data	
15.	Tetrahydrofuran Polymerization Catalyzed by Heteropolyacid $H_3PW_{12}O_{40}$	
	in the Presence of Alcohols	
16.	On the Nature of Paramagnetism Arising in SiO ₂ -Al ₂ O ₃ -N ₂ -C System at	
	High Temperatures	

17.	Complexes of Cr(III) and Heteropoly Anions $[PW_{11}O_{39}]^{7-}$ or $[P_2W_{20}O_{70}]^{10-}$:	
	Synthesis and State in Concentrated Solutions	. 22
18.	Catalytic Properties and the Phase Composition of Products of the Phosphorus-	
	Molybdenum Heteropolyacid Thermal Decomposition. I. Phosphorus-Molybdenum	
	Heteropolyacid Thermal Decomposition	. 23
19.	Reverse Nitro-Nitroso Conversions in Ruthenium(II) Complexes: NMR	
	¹⁵ N, ¹⁷ O and ⁹⁹ Ru Studies	. 23
20.	NMR of Various Nuclei for Studying the Hydrolytic Polycondensation of	
	Aqua Ions in Mixed Solutions of Al(III) and Cr(III) Nitrates	. 23
21.	The Composition of 12-Molybdo-Phosphorous Heteropolyacid Thermolysis Products	
	Determined by Water Leaching and NMR ³¹ P	. 23
22.	Electrodialysis for the Synthesis of Heteropolyacids	. 23
23.	NMR Isotropic Shift of Nitrogen and Carbon Nuclei in Paramagnetic	
	Complexes of Nickel and Cobalt	. 24
24.	Monocyclic Complexes Formed by Platinum(II) or Palladium(II)	
	with Aminoacids of the Glycine Series	. 24
25.	Monohistidine Complexes of Platinum(II) and Palladium(II)	.24
26.	Stilbene Epoxidation with t-Butyl Hydroperoxide and Hydrogen Peroxide Catalyzed by	/
	Transition Metal Substituted Heteropoly Tungstates	. 24
27.	Chemistry in the Second Coordination Sphere of Metal Complexes	.24
28.	Peculiarities of ESR Spectra of V-Ti Oxide Systems	. 25
29.	ESR Study of Ordered Ti(III) Clusters in Frozen Solutions	. 25
30.	In Situ Studies of Heterogeneous Catalysis: Diffractometric and Spectroscopic	
	Approaches	. 25
31.	Possible Impact of Heterogeneous Photocatalysis on the Global Chemistry	
	of the Earth's Atmosphere	. 25
32.	Mechanistic Study of sec-Butyl Alcohol Dehydration on Zeolite H-ZSM-5	
	and Amorphous Aluminosilicate	. 26
33.	Dehydration of n-Butanol on Zeolite H-ZSM-5 and Amorphous Aluminosilicate: Detai	led
	Mechanistic Study and the Effect of Pore Confinement	. 26
34.	Deuterium Solid-State NMR Study of the Molecular Mobility and	
	Dehydration of tert-Butyl Alcohol on Zeolite H-ZSM-5	. 27
35.	Carbenium Ion Properties of Octene-1 Adsorbed on Zeolite H-ZSM-5	. 27
36.	Reverse Osmosis for Separation of Reaction Solutions in Homogeneous	
	Catalysis	. 27
37.	Separation of Ethylene and Ethane over Polyphenyleneoxides Membranes: Transient	
	Increase of Selectivity	. 28
38.	Fourier Transform Ion Cyclotron Resonance Studies of Gas-Phase Reactions between	
	Tungsten Ions and Hydrocarbons	. 28
39.	⁵¹ V NMR and EPR Study of the Mechanistic Details of Oxidation with	
	$VO(O_2)(Pic)(H_2O)_2$	
40.	¹ H MAS NMR Studies of Alumina-Supported Metal Oxide Catalysts	. 29

41.	¹²⁹ Xe Nuclear Magnetic Resonance Studies of the Porous Structure of	
	Silica Gels	29
42.	ZSM-5 Zeolite Modified with Vanadyl Ions	29
43.	Surface Complexes Formed in V2O5-TiO2-SiO2 Catalysts According to 51V	
	and ¹ H High-Resolution Solid State NMR Data	29
44.	H and 51V High-Resolution Solid State Nuclear Magnetic Resonance Studies	
	of Supported V ₂ O ₅ /TiO ₂ Catalysts	30
45.	Long-Term Stability of the V ₂ O ₅ /Al ₂ O ₃ Catalysts for the Selective Reduction	
	of Nitrogen Oxides	30
46.	HREELS Study: Low-Temperature Reaction of NO with Isolated Carbon Atoms	
	Adsorbed on Pt(111) Surface	30
47.	Field Ion Microscopic Studies of the CO Oxidation on Platinum: Field Ion Imaging a	
	Titration Reactions	30
48.	Field Ion Microscopic Studies of the CO Oxidation on Platinum: Bistability	
	and Oscillations.	31
49.	Hydrogenation of Isolated Atoms and Small Clusters of Carbon on Pt(111)	
	Surface: HREELS/TDS Studies	31
50.	Imaging the Oscillating CO Oxidation on Pt-Surfaces with Field Ion	
	Microscopy	32
51.	NO adsorption on Unreconstructed and Reconstructed Pt(100) Surface at 300 K:	
	HREELS Studies	32
52.	HREELS/TDS Identification of Intermediates in the Low-Temperature H ₂ +O ₂ , NO+	H2,
	NH ₃ +O ₂ Reactions on Pt(111) Surface	32
53.	Origin of the Spatiotemporal Oscillations Observed during the NO+H ₂	
	Reaction on a Rh Field Emitter	32
54.	Oscillatory Behaviour of the NO-H2 Reaction over Rh(533)	32
55.	Dynamic Studies of Surface Reactions with Microscopic Techniques	33
56.	Oscillations in the Carbon Monoxide Oxidation on Platinum Surfaces	
	Observed by Field Electron Microscopy	33
57.	Coupling between Adjacent Crystal Planes in Heterogeneous Catalysis by Propagating	,
	Reaction-Diffusion Waves	33
58.	Angle Resolved Photoemission Study and Calculation of the Electronic	
	Structure of the Pt(111) Surface	34
59.	Oscillating Hydrogen-Water Reactions on a Platinum Field Emitter	34
60.	Direct Imaging of Catalytic Surface Reactions in the Field Ion Microscope:	
	the Oxidation of Hydrogen on Platinum	34
61.	Mass Separation of Image Gas Field Ions in the Field Ion Microscope	34
62.	Isothermal Oscillations of the Hydrogen Oxidation Reaction on Platinum: Investigation	
	in the Field Electron and Field Ion Microscopy	35
63.	The Surface Specificity of the Oscillating CO Oxidation on Platinum	
	Investigated by Field Ion Microscopy	35

ł

64.	The NO Titration by Deuterium on the Pt(100) Surface: the Evidence for the Presence
	of the Reaction Zone
65.	NO Adsorption on Reconstructed and Unreconstructed Pt(100) Surface
	at 300 K: TDS Studies
66.	HREELS/TDS Study of NO Reaction with Hydrogen on Pt(100) Surface
67.	Direct Observation of Surface Mobility with Microscopic Techniques: Photoemission
	Electron- and Field Electron Microscopy
68.	Peculiarities of Oxygen and Argon Molecules Adsorption on a Super-
	Conducting Adsorbent
69 .	Use of Fuels, Capable of Reversible Exothermal Conversions with Decrease
	in the Mole Number, for Generation of Mechanical Work in Gas-Turbine
70.	Catalysts for Water Oxidation on the Base of Starch Stabilized Colloid
	of Co(III) - Hydroxides
71.	A New Low-Waste Technology of Support and Catalyst Production via Electron Beam
	Activation of Oxygen-Containing Solid Substances
72.	Synthesis of Ultrafine Particles of Transition Metal Sulphide in the Cavities
	of Lipid Vesicles and the Light-Stimulated Transmembrane Electron Transfer Catalyzed
	by these Particles
73.	Icar Process (Immediate Catalytic Accumulation of Ionizing Radiation Energy)
	as a new Promising Approach to the Development of Cheminuclear Power
	Plants
74.	Influence of Hydrogen-Permeable Membranes upon the Efficiency of the High-
	Temperature Chemical Heat Pumps Based on Cyclohexane Dehydrogenation-Benzene
	Hydrogenation Reactions
75.	Photo-Oxidation of tris(2,2'-Bipyridine)Iron(II) Complex by Periodate in
	Aqueous Solution
76.	Gas-Phase Electrocatalytic Reduction of CO ₂ Promoted by Cobalt Polyphthalocyanine
77.	Kinetic Features of Interfacial Electron Transfer Sensitized by Colloidal CdS.
	I. A Pulse Photolysis Study
78.	Adsorption of Aliphatic Alcohols, Alkanoic Acids and Acetone on the Silica
	Gel Surface: Chemical And Steric Factors of Monolayer Formation: Apparent Fractal
	Dimension
79.	1,4-bis(1,2,5-Triphenyl-4-Pyridil)Benzene as a Novel Hydrophobic Electron Relay for
	Dihydrogen Evolution in Photocatalytic Systems on the Base of Lipid Vesicles
80.	Partial Oxidation of Ethane by <i>in situ</i> Generated H_2O_2
81.	Quantum-Chemical Study of the Four-Electron Catalytic Oxidation of Water to Dioxygen
	in the Presence of Dinuclear and Tetranuclear Hydroxide Complexes of Cobalt(III) and
	Iron(III): Intermediates of the Catalytic Cycle and their Relative Energies
82.	Polyhedral Silsesquioxanes as Precursors of Tailor-Made Heterogeneous
	Catalyst Centers. I. Water Oxidation
83.	Reverse Osmosis for Separation of Reaction Solutions in Homogeneous
	Catalysis

84.	In situ Electrochemical Promotion of Catalytic Activity: the Case of CH4	
	and CO Oxidation on Metallic Electrodes	41
85.	Stages in the Modification of a Silver Surface for Catalysis of the Partial	
	Oxidation of Ethylene. I. Action of Oxygen	41
86.	Stages at the Modification of a Silver Surface for Catalysis of the Partial	
	Oxidation of Ethylene. II. The Reaction Action of Medium	41
87.	Study of Reactivity of Oxygen States Adsorbed at Silver Surface towards	
	C_2H_4 by XPS, TPD and TPR	42
88.	ARXPS-Based Analysis of Different Oxygen States Adsorbed	
	at Silver Foil	42
89.	Features of the Interaction of a CO+O2 Mixture with Silver under	
	High Pressure	42
90.	Surface Acoustic Wave Resonance Spectroscopy (SAWRS) as a Novel Technique to	
	Study Surface Phenomena	42
91.	High-Temperature States of Adsorbed Oxygen on Pt(100):	
	Study by XPS and TDS	43
92.	Comparison of Composition of Iridium Thin Films Obtained by CVD on	
	Different Substrates	43
93.	State of Iridium in Ir/Al ₂ O ₃ Catalysts Studied by X-Ray Photoelectron Spectroscopy,	
	Small-Angle X-Ray Scattering and Electron Microscopy	43
94.	Mechanism of the Low-Temperature Oxidation of Rhodium	. 43
95.	Oxygen Interaction with Rhodium at Low Pressures	44
96.	¹ H and ⁵¹ V High Resolution Solid State Nuclear Magnetic Resonance Studies	
	of Supported V ₂ O ₅ /TiO ₂ Catalysts	. 44
97.	Dynamic Model of Self-Oscillatory Evolution in Carbon Monoxide Oxidation	
	over Pt(110)	. 44
98.	Trigger Mechanism of Self-Oscillations and Effect of Molecule Self-	
	Organization in the Course of the Monte Carlo Modeling of Bimolecular	
	Catalytic Reaction	. 44
99.	Influence of Interaction PdCl ₂ with Carbon Support on State and Catalytic Properties	of
	Pd/C Catalysts	. 45
100.	Explosion Method: Substructural Properties of Highly-Disperse Diamonds	. 45
101.	Structure of Metal-Metal Oxide Pd-V2O5/Al2O3 Catalyst for Complete	
	Oxidation of Hydrocarbons	. 45
102.	Peculiarities of Nickel Oxide Structure Transformation upon CO	
	Hydrogenation	. 46
103.	Gas Chromatography to Control Purification of Industrial Effluents	
	Containing Nitrogen Oxides	
104.	Anthraquinones Formation on Zeolites with BEA Structure	. 46
105.	Oxidative Dehydrogenation of Light Paraffins in the Presence of Sulphur	
	Dioxide. Influence of Catalyst Texture	. 47
106.	Surface Processes in the Catalytic Oxidative Coupling of Methane to Ethane	. 47

107.	Transient Studies on Reaction Steps in the Oxidative Coupling of Methane
	over Catalytic Surfaces of MgO and Sm ₂ O ₃
108.	Transient Studies on Oxygen Activation on a Sm ₂ O ₃ Surface in the Oxidative
	Coupling of Methane
109.	Transient Studies on the Role of Oxygen Activation in the Oxidative Coupling
	of Methane over Sm ₂ O ₃ , Sm ₂ O ₃ /MgO and MgO Catalytic Surfaces
110.	Rhodium-Catalyzed Partial Oxidation of Methane to CO and H ₂ . Transient
	Studies on its Mechanism
111.	Rhodium-Catalyzed Partial Oxidation of Methane to CO and H ₂ . In situ Drifts
	Studies on Surface Intermediates
112.	Aromatic Alkylation with Lower Olefins on Chemically Modified Zeolites
113.	Metal Phthalocyanines Fixed onto Polyorganosiloxane Matrices as Oxidation
	Catalysts for HS Groups
114.	The Method of SO ₂ , and NO _x Removal from Waste Gases
115.	Mathematic Simulation of SLP-Coke Process. II. Steady-State Regimes of Hydrogen
	Sulphide and Sulphur Dioxide Chemisorption by Ammonium-Phosphate Solutions 50
116.	Sulphur Production in the Process of Purification and Conversion of Hydrocarbon
	Raw Materials
117.	Chemical Properties of Liquid-Phase Catalytic Process for Sulphur Removal
118.	Reduction of Nitric Oxide in Aqueous Solutions Containing SO_3^{2-} and $S_2O_3^{2-}$ Ions 51
119.	Influence of Nitric Ion in Nitric Oxide Reduction by Ammonium Sulphite in Aqueous
	Solutions
120.	Kinetic Study of Dimethylsulphide and Methanethiol Synthesis
121.	Control of Unsteady State of Catalyst in Nonisothermal Fluidized Bed
122.	Mechanisms of Catalytic Activation of Methane and Ethylene on Magnesia Surface
	Elucidated by Isotopic Kinetics
123.	Deep Oxidation of Hydrogen and Hydrocarbon Gases on Catalytic Heat
	Releasing Elements
124.	Liquid Distribution in the Trickle Bed Reactor
125.	Experimental Study and Mathematical Modeling of Kinetics of Ethylene Polymerization
	on Supported Ti-Mg Catalysts
126.	Decomposition of Liquid Hydrazine in Reactor with Fixed Catalyst Bed:
	Modeling
127.	Wetting Efficiency of the Catalyst Particle
128.	Origin of Agglomerates Observed in High Resolution Transmission Electron Microscopy
	(HRTEM) Micrographs of a Catalyst Containing Platinum(II) Complexes Anchored on
	Phosphanated SiO ₂ : Computer Simulation of HRTEM Images
129.	Influence of an Interaction of PdCl ₂ with Carbon Support on State and
	Catalytic Properties of Pd/C Catalysts
130.	Study of Surface Structure of Catalytic Carbon Filaments by Secondary
	Ion Mass Spectroscopy

131.	Structure and Texture of a Catalytic Filamentous Carbon: A New Carbon
	Sorbent
132.	Alumina Supported Sulphide Catalysts. I. Hydrogenolysis of Thiophene
133.	Alumina Supported Sulphide Catalysts. II. High Resolution Electron Microscopy Data 55
134.	Alumina Supported Sulphide Catalysts. III. XPS Data
135.	Alumina Supported Sulphide Catalysts. IV. Mo K-EDGE EXAFS
	of Molybdenum Catalysts
136.	Alumina Supported Sulphide Catalysts. V. Influence of P and F on Atomic
	Catalytic Activity of Sulphide HDS Catalysts
137.	Synthesis, Properties and Structure of Binuclear Anion "Mo(V) Hydroxide",
	[Mo ₂ O ₄ (OH) ₄ (H ₂ O ₂) ₂] ²
138.	FTIR Studies of CO Chemisorption and Reactivity on Rh/SiO2 Catalysts Promoted by
	Niobium Oxide
139.	Oxidation of 2-Methyl-1-Naphthanol to 2-Methyl-1,4-Naphthoquinone
	(Vitamin K ₃) via Phase Transfer Catalysis in Presence of V-Mo-P
	Heteropolyacids
140.	Binding Energy of Oxygen in P-Mo Heteropolyacid and Potassium Salt
141.	Redox Mechanism of Acrolein Oxidation over the Product of
	Molybdophosphoric Heteropolyacid Thermolysis: PM012O38.5
142.	Mechanism of Oxygen Insertion into the Products of Acrolein Oxidation on H ₃ PMo ₁₂ O ₄₀ ,
	and K ₃ PMo ₁₂ O ₄₀
143.	Heterogeneous Oxidation of Acrolein to Acrylic Acid: From Mechanism to Process 58
144.	Oxidative Hydroxylation Using Dinitrogen Monoxide: A Possible Route for Organic
	Synthesis over Zeolites
145.	On the Origin of High Efficiency of ZSM-5 Zeolites in Oxidative Hydroxylation
	of Aromatics with N ₂ O
146.	Silulation effect on the catalytic properties of FeZSM-11 in Benzene
	oxidation to phenol
147.	Formation of Zn-Co Catalysts of a Spinel Structure
148.	The Character of the Interaction between Hydrogen and Copper-Containing
	Oxide Catalysts. II. Reactions of Copper Chromite, Reduced by Hydrogen,
	and of Copper-Zinc Oxide with Acetone and Carbon Monoxide
149.	The State of Copper-Containing Catalysts for Methanol Synthesis
	in the Reaction Medium
150.	Nanometer Size Copper Particles in Copper Chromite Catalysts
151.	Dipole Coupling of CO (NO) Adsorbed on Iron Oxide Surface Centers:
	A Typical Feature of Surface Active Sites
152.	Catalytic and Physico-Chemical Properties of La _{1-x} Sr _x CoO ₃ Perovskites61
153.	Monolith Perovskite Catalysts of Honeycomb Structure for Fuel Combustion61
154.	Perovskite Catalysts: High-Surface-Area Powder Synthesis, Monolith
	Shaping and High-Temperature Applications61

•

156.	The Structural Features of Cobalt Oxides: 57 Fe Mossbauer Spectroscopy, TEM	
	and Static Magnetic Susceptibility Measurements	61
157.	On the Nature of the Active Component in Supported Copper Oxide	
	Catalysts in Reactions of Complete Oxidation	62
158.	Oxide Zirconium Containing Composites. Preparation and Physico-Chemical Properties	62
15 9 .	Effect of Preparation Procedure Nature and Content of R_2O_3 (R = Y, La, Ce)	
	on Physico-Chemical Properties of R2O3-Al2O3 Compositions	62
160.	Effect of Preparation Procedure on the Properties of Nickel-Magnesium	
	Catalysts for Methane Steam Reforming	62
161.	Vanadium Catalysts and Desulphurization of Sulphur Compound-Containing Gases	
	Therewith	63
162.	Regularities of Pt Precursors and Modifying Dopes Sorption during	
	Preparation of Bimetal Catalysts Supported on Spinels	63
163.	Low-Waste Production of Alumina Catalysts for Gas Sulphur Recovery	63
164.	New Catalysts and Processes for Environmental Protection	64
165.	Preparation of La _{1-x} Sr _x MnO ₃ Perovskite Catalysts Supported on Ceramic	
	Foam Materials	65
166.	TiO ₂ Photocatalytic Destruction in Water of Various Aromatic Pollutants	
	Containing N, P or S Heteroatoms	65
167.	Oxidative Coupling of Methane over Si-Mo-V Oxide Honeycomb	
	Catalysts	65
168.	Thermostability of Copper-Chromium Oxide Catalysts on Alumina Support	
	Promoted by Lanthanum and Cerium	66
169.	New Possibilities of Catalysis for Treatment of Hazardous Waste From	
	Nuclear Material Processing Plants	66
170.	X-Ray Study of Ce Doped Al ₂ O ₃	67
171.	Preparation of Cation-Substituted Hexaaluminates with Large Surface	
	Area Using Mechanical Activation Methods	67
172.	Structure of Metal-Metal Oxide Pd-V2O5/Al2O3 Catalyst for Complete	
	Oxidation of Hydrocarbons	67
173.	Investigation of La, and Mg Doped Al ₂ O ₃	67
174.	Ozone-Catalytic Purification of Ventillation and Exhaust Gases from Volatile	
	Organic Compounds	67
175.	The Type of Coke Distribution on Oxide and Metal Oxide Catalysts	68
176.	Effect of Parent Titanium Oxide on the Physico-Chemical Properties	
	of Cu-Ti Oxide Catalysts	68
177.	Relationship between the Sulphur Dioxide Oxidation and Selective	
	Catalytic NO Reduction by Ammonia on V2O5-TiO2 Catalysts Doped	
	with WO3 and Nb2O5	68
178.	Effect of Raw Material Nature on the Properties of V-W-Ti-O Catalysts	
	for Exhaust Gases Purification from Nitrogen Oxides	68
179.	Monolith Honeycomb Catalysts on Modified Aluminosilicate Supports	69

180.	. Some Aspects of Extrusion Procedure for Monolith SCR Catalyst Based	
	on TiO ₂	69
181.	Modeling of Periodically Operating Packed-Bed SO ₂ Oxidation Reactor	
	of High Conversion	70
182.	Mathematical Modeling of SO2 Oxidation Reverse-Process Including Crystallization	
	of Active Component of Liquid Catalyst	70
183.	Comparative Analysis of Two Technological Schemes of Catalytic Process	
	Performance under Unsteady-State Regimes	70
184.	Nitrogen Oxide(I): The Sources	70
185.	Nitrous Oxide: Sources and Purification Method	71
186.	Reverse Flow Catalytic Technology for Control of Nitrogen Oxides	
	and Ammonia in Waste Gases	71
187.	Multiplicity in Catalytic Reverse-Process Reactors	71
	Mathematical Modeling of Sulphur Condensation and Evaporation Inside	
	the Claus Catalyst Pellet	71

DEPARTMENT OF HYDROCARBON CONVERSION, OMSK

188.	Sorbents Moulded from Lignites, their Properties	75
189.	The Role of a Stoichiometric Components in the Medium of Reforming	
	Process	75
190.	Oxidized Platinum Surface in Pt/Al ₂ O ₃ Reforming Catalysts: IR Studies	75
191.	Platinum State in Pt/γ-Al ₂ O ₃ (Cl) Reforming Catalysts	75
192.	Microdistribution of Ionic and Metallic Platinum Forms in Pt/Al ₂ O ₃	
	Hydrocarbon Conversion Catalysts	75
193.	Properties of Ionic Platinum Forms Modified by Sulphur in Pt/Al ₂ O ₃	
	Catalysts	76
194.	Adsorption and Catalytic Properties of Ionic Platinum in Reforming	
	Catalysts	76
195.	O ₂ Adsorption and (O ₂ -H ₂) Titration on Electron Deficient Platinum	
	in Reforming Catalysts	76
196.	Development of Thermostable Catalysts for Treatment of Exhaust Gases	76
197.	Modern FCC Catalysts	77
198.	Carbon Monoliths for Environmentally Safe Galvanic Processes	77
199.	New Carbon and Carbon Containing Materials for Catalysis, Medicine and	
	Environment Protection	77
200.	Gas-Phase Composition Influence on Catalysts During Fuel	
	Dearomatization	77
201.	Lumping Analysis of Complex Reaction Mechanisms. I. Equilibrium	
•	Systems	78
202.	Catalytic Reactions Accompanied by Capillary Condensation.	
	I. Formalation of the Problem	78

203. The Role of Electron-Deficient Platinum in the Mechanism of P	
Dehydrocyclization	
204. Kinetic Model for Coke Deactivation of Supported Platinum-A	
Catalysts	
ADVERTISEMENT PAGES	
International Center for Catalyst's Characterization and Testing	
Leading Scientitists of Boreskov Institute of Catalysis	
Scientific Publications	
Author's Index	149
Contents	

Annual Review 1994

Responsible Editor: Dr. V. Parmon Editor: Dr. O. Korotkikh Technical Editor: N. Poteryaeva A. Spiridonov Translation into English: E. Efimova, E. Myakisheva Editorial Board thanks G. Alperina for her fruitful assistance

Edited and printed at Boreskov Institute of Catalysis

Подписано в	ь 18.09.96	Формат 60х84/8		Гарнитура Таймс		
Печ. л. 20,5			Заказ	№ 191	Тираж 300	
Отпецатано	ца	полиграфии	ecvon	MIACTKA	W3 H3TE HLCKOFO	отлела

Отпечатано на полиграфическом участке издательского отдела Института катализа СО РАН

630090, Новосибирск, пр. Академика Лаврентьева, 5